2018-19



IJCRT

ISSN Approved, 5.97 Impact Factor

An International Open Access Journal ISSN Approved | ISSN: 2320-2882

INTERNATIONAL

JOURNAL OF

CREATIVE RESEARCH THOUGHTS

UCRT

ISSN Approved, 5.97 Impact Factor

INTERNATIONAL JOURNAL OF CREATIVE RESEARCH THOUGHTS

International Peer Reviewed, Open Access
Journal

ISSN: 2320-2882 | Impact factor: 5.97 | ESTD Year: 2013

Website: www.ijcrt.org



Website: www.ijcrt.org

IJCRT

INTERNATIONAL JOURNAL OF CREATIVE RESEARCH

International Peer Reviewed, Open Access Journal

ISSN: 2320-2882 | Impact factor: 5.97 | ESTD Year: 2013

This work is subjected to be copyright. All rights are reserved whether the whole or part of the material is concerned, specifically the rights of translation, reprinting, re-use of illusions, recitation, broadcasting reproduction on microfilms or in any other way, and storage in data banks. Duplication of the publication of parts thereof is permitted only under the provision of the copyright law, in its current version, and permission of use must always be obtained from IJCRT www.ijcrt.org Publishers.

INTERNATIONAL JOURNAL OF CREATIVE RESEARCH THOUGHTS is published under the name of IJCRT publication and URL: www.ijcrt.org.



© IJCRT Journal


Published in India

Typesetting: Camera-ready by author, data conversation by IJCRT Publishing Services – IJCRT Journal, 2018, WWW.IJCRT.ORG

ISSN (Online): 2320-2882

INTERNATIONAL JOURNAL OF CREATIVE RESEARCH THOUGHTS (IJCRT) is published in online form over Internet. This journal is published at the Website http://www.ijcrt.org, maintained by IJCRT Gujarat, India.







INTERNATIONAL JOURNAL OF CREATIVE RESEARCH THOUGHTS | ISSN: 2320 - 2882

An International Open Access, Peer-reviewed, Refereed Journal

The Board of International Journal of Creative Research Thoughts Is hereby awarding this certificate to

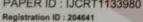
Mr. Sourish Dey

In recognition of the publication of the paper entitled

WOMEN IN VEDIC PERIOD: A SOCIO-POLITICAL ANALYSIS

Published In IJCRT (www.ijert.org) & 7.97 Impact Factor by Google Scholar Volume 6 Issue 3. Date of Publication: September 2018 2018-09-20 02:12:29

PAPER ID: IJCRT1133980





cholarly open access journals, Peer-reviewed, and Refereed Journals, Impact factor 7.97 (Calculate by google scholar Al-Powered Research Tool), Multidisciplinary, Monthly Journal
INTERNATIONAL JOURNAL OF CREATIVE RESEARCH THOUGHTS | IJCRT

An International Scholarly, Open Access, Multi-disciplinary, Indexed Journal Website: www.ljcrt.org | Email id: editor@ijcrt.org | ESTD: 2013



JCRT | ISSN: 2320-2882 | IJCRT.ORG

IJCRT.ORG

ISSN: 2320-2882



INTERNATIONAL JOURNAL OF CREATIVE **RESEARCH THOUGHTS (IJCRT)**

An International Open Access, Peer-reviewed, Refereed Journal

Ref No: IJCRT/Vol 6 / Issue 3/980

To.

Mr. Sourish Dey

Subject: Publication of paper at International Journal of Creative Research Thoughts.

Dear Author.

With Greetings we are informing you that your paper has been successfully published in the International Journal of Creative Research Thoughts - IJCRT (ISSN: 2320-2882). Thank you very much for your patience and cooperation during the submission of paper to final publication Process. It gives me immense pleasure to send the certificate of publication in our Journal. Following are the details regarding the published paper.

About IJCRT : Scholarly open access journals, Peer-reviewed, and Refereed Journals, Impact

factor 7.97 (Calculate by google scholar and Semantic Scholar | AI-Powered Research Tool), Multidisciplinary, Monthly, Indexing in all major database &

Metadata, Citation Generator, Digital Object Identifier(DOI)

Registration ID: IJCRT 204641 Paper ID : IJCRT1133980

Title of Paper : WOMEN IN VEDIC PERIOD: A SOCIO-POLITICAL ANALYSIS Impact Factor : 7.97 (Calculate by Google Scholar) | License by Creative Common 3.0

Publication Date: 2018-09-20 02:12:29

: http://doi.one/10.1729/Journal.26361 DOI : Volume 6 | Issue 3 | September 2018 Published in

: 692-696 Page No

Published URL: http://www.ijcrt.org/viewfull.php?&p_id=IJCRT1133980

: Mr. Sourish Dey, Gushkara Mahavidyalaya Authors

Notification

Thank you very much for publishing your article in IJCRT. We would appreciate if you continue your support and keep sharing your knowledge by writing for our journal IJCRT.

International Journal of Creative Research Thoughts - IJCRT

(ISSN: 2320-2882)

Indexing

ENDNOTE Google CiteSeer Low




























An International Scholarly, Open Access, Multi-disciplinary, Monthly, Indexing in all major database & Metadata, Citation Generator

Website: www.ijcrt.org | Email: editor@ijcrt.org

CRT.ORG

ISSN: 2320-2882



INTERNATIONAL JOURNAL OF CREATIVE **RESEARCH THOUGHTS (IJCRT)**

An International Open Access, Peer-reviewed, Refereed Journal

WOMEN IN VEDIC PERIOD: A SOCIO-POLITICAL ANALYSIS

Mr. Sourish Dey(M.Phil,NET)

Guest Lecturer in Philosophy

Gushkara Mahavidyalaya

West Bengal

Abstract

In every era the status and position of women is one of the most fundamental matter to study. Without any hesitation the Vedic women in India enjoyed high position in society and their situation was quite satisfactory. In high spiritual and intellectual ground their participation was very spontaneous. Even that period was also free from social superstitious rituals like sati system, early marriage etc. The aim of this paper is to analyze the status and position of women in Vedic period in India. In account of wide narrative it represents and pursues to analyze women's situation in various areas like social, religious, educational, legal etc.

Index Terms

Women Status, Vedas, Religious, Rights.

Introduction

"Divine souls take birth in such houses where the women are respected, where they are not respected, all works become useless there" (Manusmriti 3/56).

Men and Women are two fundamental element of our human community, where both of them depend upon each other. Around the world in generally and especially in the context of Indian society socio-political philosophers and others have try to evaluate the issues faced by women over the years. We know that men and women are two wings of a bird, and it is not possible for a bird to fly on only one wing. Same as, a society never improved without women,

Women's endeavor plays the key role to en-strength the dynamism of human civilization by dint of their superiority and confinements to make a rapid progress of it in all spheres on this globe since ages. Although the tale of women's accomplishment remained subdued in history, yet the ancient Indian texts symbolizes women's visibility in this regard where women's status had varied with space and time (Chakravarti & Roy, 1988).

Without study the status and role of women in society, any kind of improvement of civilization is incomplete. Women represent the keystone in the arch of Indian culture. Indian culture constructs on the spirit that women's cause in men. In connection with social role structure, privileges, right and duties refers the status and position of women in society. It also refers to her right and responsibilities in family and social life. The position and reputation of women is normally evaluated in the account of honor and appreciation accorded to her with that of man.

The Vedic society was a liberal and humanistic society. In this period the Aryans distinctly favor male child to female child. However, females were as liberal as their male fellow. In Vedic era the women in India consumed high position in society and their

EMPOWERMENT OF WOMEN: THE BUDDHIST PERSPECTIVE

Dr. Sujit Kumar Paul
Associate Professor
Department of Lifelong Learning and Extension, Rural Extension Centre,
Visva Bharati, Sriniketan, Birbhum, West Bengal

Sabina Begum
Associate Professor, Gushkara Mahavidyalaya, Guskara, Purba Bardhaman, West Bengal and
Research Scholar, Department of Lifelong Learning and Extension, Visva Bharati, Sriniketan, Birbhum, West Bengal

Abstract

Buddha, being a great thinker and a social reformer, instituted an ethical faith to free human minds from the age old orthodoxies and opened a new vista of religious experience called Buddhism. His towering personality, simplicity and loving kindness for the impoverished and the sick, his denial of caste consideration for the attainment of salvation, his emphasis on conduct over birth and his admission of women into the Sangha, were the principles of a very high order incomprehensible in his era and they are quite applicable even today. This paper shows the position of women and the feministic philosophical view in Buddhism. By following the way of Buddha's teaching, many women in his time achieved highest goal, the state of ever happiness. Buddhism does not consider women as being inferior to men. For imposing the eight Garudhammas, many critics misjudged Buddha and consider that Buddha hesitated to give recognition to the right of women for two times. But, it was because of that, Bhikkhuni Sangha was well organized during the life time of Buddha. When they became skilled to defend themselves, Buddha withdrew Garudhammas observing their ability to run the Bhikkhuni Sangha progressively more. Keeping pace with men, they contributed Buddhism in many ways. The contribution of Gautami, Visakha, Patachara, Sujata, etc. will be highly appreciated always. Among the Bhikkhunis, many were learned in religion and philosophy. Therigatha is a strong evidence to eradicate the confusion about the role of women in early Buddhism. Women in Buddhist societies have enjoyed a much higher degree of freedom, independence and more often than not even equality of status.

Keywords: women, empowerment, Buddhism, Bhikkhuni Sangha, Garudhammas.

Introduction

The arrival of Buddhism in the 5th century B.C., created a minor rouse against Brahmin dogma and superstition. Buddhism rejected the caste structure, excessive ritualism and sacrifice. The basic doctrine of

preach the Dharma like the *Bhikkhus*. Buddha considered *Bhikkhuni Sangha* like as *Bhikkhu Sangha*. The Buddha gave woman an independent status and places her on a footing of equality with men. According to Ambedkar, "no caste, no equality, no superiority: all are equal. That is the Buddha stood for". Buddhism is a religion of humanity and is a religion of welfare of human beings (Bahu jana hitaya and bahu jana sukhaya). He gave his teachings to human beings so that their suffering can be removed. The main motto of his teachings was to bring happiness for human beings and make them free from sufferings. Being ordained in Buddhism, women developed themselves not only in spiritualism but also in creativity in the early Buddhist era.

Religious Freedom for Women

The establishment of the Bhikkhuni Sangha, the Order of Nuns, had really paved the way for full religious freedom for women in the days of the Buddha. Buddhist practice has no place for ritual. It is in the conduct of rituals in most religions that sex-typing becomes important and questions of precedence, ritual purity and the like arise. Later developments, in some Buddhist countries, have seen the emergence of some ritual, but even this kind of simple ritual has not involved any typing by the sex of the devotee. Buddhist ritual usually involves simple forms of worship or chanting or symbolic offerings, and all these are available to men and women on equal terms. In this connection it must also be mentioned that Buddhism has no place for a priestly class. Buddhist monks are sometimes mistakenly referred to as "Buddhist priests". The role of the priest in religious life is to officiate between the faithful and the God, and Buddhism being essentially atheistic has no place for God or priest. In practice Buddhist monks have assumed some kind of priestly role as when they recite stanzas of blessings to the lay followers. This is part of the process by which Buddhism has been made into a religion, but it was not one in its original form.

There were many eminent nuns who shone brilliantly in the study and practice of the Dhamma. The Buddha did not place any restrictions on the nuns in the matter of teaching and preaching of the Dhamma. The Bhikkhuni Order produced a remarkable number of brilliant preachers and exponents of the Dhamma e.g. Sukha, Patachara, Khema, Dhammadinna and Maha Pajapati (the foster mother of the Buddha). Buddhism never supported the Brahmin's view that a son was essential for the father's passage to heaven. Daughters became quite as good as sons and marriage was no longer a compulsory necessity. Women under Buddhism had the liberty to lead an independent life and go through their own business. The Buddha by granting women an active share in the religious life also helped to raise their status in secular life as well. However, the admission of women into the Order was a step in advance for the period. Whenever an innovation or improvement was in advance of the thinking and development of a people during a particular era, the people were unable to adapt themselves to the improved conditions and tended to regress back to the society that they were used to.

in Buddhism. Buddhists accept that whatever is real is free from any sort of constructions. Construction is a sort of *jneyavarana*.

Hence, within the framework of Buddhist thought, it can be said that instead of solving the woman's problem through attempts based on a dualistic model, it is better to transcend this difference and accept that each individual is an aggregation of *panchaskandha*, he is a unique individual. Each individual, either man or woman has good as well as bad qualities. Accordingly, he or she is morally good or bad. Buddhism has not only advocated this thought but through the dialogues between Mara, one of the symbolic men, and the Buddhist nuns, Buddha has shown that it is possible.

Conclusion

Thus, we may conclude that the advent of Buddha and the emergence of Buddhism opened a new horizon for women in society. By the inspiration of all women and with the counter-plea of Buddha, the women got the right of doing the work according to their will. In fact, the establishment of *Bhikkhunis Sangha* was very important to bring social change for women. Buddhist Era is the golden age for women's education and movement. But after the great passing of Buddha, *Bhikkhunis* again started to face the problem and slowly it was extinct in 11th and 12th century.

References:

- Barua, M. B., (2007), *Buddhist Religious Studies*, Dhaka: National Curriculum Text Board.
- Bhikkhuni, Dhammananda, (August, 2009), Jagajjoti (Centenary Volume), Kolkata: Boudha Dharmakur Sabha.
- Bhikkhu, Dr. Satyapal (Ed.), (2006), Dhammacakkam, New Delhi: Buddha Triratna Mission.
- Chowdhury, H. B. (Ed.), (2009), *Jagajjoti* (Vol. Centenary volume), Kolkata: Boudha Dharmakur Sabha.
- Davids, T. R., (1910), Buddhism, London.
- Kelkar, Meena and Deepti Gangavane, (2003), *Feminism in Search of an Identity*, New Delhi: Rawat Publications.
- Mahathero, Ven. Shilalankar, (1979), *Ananda*, Bangladesh: Jamini and Nanibala Barua.
- Narasu, P.Lakshmi, (1948), *The Essence of Buddhism*, Bombay: Thacker &Co.(ltd.).
- Silabhadra, Bhikkhu, (1951). *Therigatha*. Calcutta: Mahabodhi Society.



Journal of Emerging Technologies and Innovative Research

www.jetir.org | editor@jetir.org An International Scholarly Indexed Journal An International Open Access Journal **Peer-reviewed, Refereed Journal**

Certificate of Publication

The Board of

Journal of Emerging Technologies and Innovative Research (ISSN:2349-5162) Is hereby awarding this certificate to

Monimala Mondal

In recognition of the publication of the paper entitled

Mahabharatam Samkhyakarikanca Avalamvanena Prakrititattvam-Nirupanam

Published In JETIR (www.jetir.org) ISSN UGC Approved (Journal No: 63975) & 7.95 Impact Factor

Published in Volume 5 Issue 10, October-2018 | Date of Publication: 2018-10-20



DITOR JETIR1810A95

EDITOR IN CHIEF

Registration ID: 400688 Research Paper Weblink http://www.jetir.org/view?paper=JETIR1810A95 An International Scholarly Open Access Journal, Peer-Reviewed, Refereed Journal Impact Factor Calculate by Google Scholar and Semantic Scholar | Al-Powered Research Tool, 🕂 Multidisciplinary, Monthly, Multilanguage Journal Indexing in All Major Database & Metadata, Citation Generator JETIR.ORG

ISSN: 2349-5162 | ESTD Year : 2014 | Monthly Issue



JOURNAL OF EMERGING TECHNOLOGIES AND INNOVATIVE RESEARCH (JETIR)

An International Scholarly Open Access, Peer-reviewed, Refereed Journal

महाभारतं सांख्यकारिकाञ्च अवलम्ब्य प्रकृतितत्त्व-निरूपणम्

मणिमाला मण्डल: सहकारी अध्यापक: संस्कृत विभाग: गुसकरा महाविद्यालय: पश्चिमवङ्ग:

कथासारः

महाभारतं इति ग्रन्थरत्नंसर्वशास्त्रानां भावनया समृद्धं जातम्। विशेषेण तु भारतीय षड्दर्शनस्य चिन्तयासम्यग्रूपेणअस्य ग्रन्थस्य पृष्टिं सञ्जातम्। महाभारते वेदान्तादि षड्दर्शनचिन्तासु सांख्यदर्शनचिन्तायाः समिधकं प्रभावं परिलक्ष्यते। सांख्यदर्शनस्य पञ्चविंशतितत्त्वेषु प्रकृतितत्त्वं तत्र सिवशेषं पर्यालोचितम्। सांख्यदर्शनस्य अधुनाप्राप्तं एकमात्रं प्रामाण्यं ग्रन्थं ईश्वरकृष्णप्रणीतं सांख्यकारिका' इति मन्यन्ते पण्डिताः। सांख्यकारिकायां ईश्वरकृष्णेण प्रकृतिस्वरूपं प्रतिपादितम्।अतः उभयग्रन्थप्रतिपादितं प्रकृतितत्त्वमवलम्वनेन तुलनात्मकस्य अलोचनायाः अवकाशमस्ति। तत्र परिलक्ष्यते उभयग्रन्थप्रतिपादितयोः प्रकृतितत्त्वयोर्मध्ये यद्यपि तादृशं किमिप समिधकं भेदं न विद्यते, तथापि महाभारते प्रकृतितत्त्वस्योपरि अपरमेकं तत्त्वं स्वीकृतं येन प्रकृतिः नियन्त्रिता भवति। सांख्यकारिकायांतु प्रकृतिनियन्त्रकरूपेण किमिप अपरं तत्त्वं न स्वीकृतम्।

शब्दसंकेत: - महाभारतम्, सांख्यकारिका, प्रकृति:, अव्यक्तम्, गुणम्

महाभारतं भारत-इतिहासस्य अमूल्यं उपादानम्। महाभारतस्य महित कलेवरेविधृतमस्ति भारतसभ्यतायाः पूर्णः इतिहासः। महाभारतस्य एतादृशं माहात्म्यं यथार्थमुपलब्ध्य भिन्टारिनत्स् महोदयेन उक्तम् - "The Mahabharata is a whole literature" यद्यपि अलंकारशास्त्रानुसारेण महाभारतं 'महाकाव्यम्' इति संज्ञ्या विभूषितं, तथापि इदं महाकाव्यं यथार्थरूपेण एकः संकलनग्रन्थः इति मन्यते। महाभारतं न केवलं शान्तरसप्रधानमार्षमहाकाव्यम्, इतिहास-पुराणं वा, अपि तु पञ्चमवेदः धर्मार्थकाममोक्षरूपं सर्वशास्त्रमयं ग्रन्थं चेति। एतस्मात् महाभारतस्य माहात्म्यं कीर्त्तनार्थं सगौरवेन उच्यते - "यन्नेहास्ति न तत् किवत्।" महाभारतंभारतीय-सभ्यतायाः संस्कृतेश्च सर्वाङ्गीणः इतिहासः, सम्पूर्णं साहित्यं, सम्पूर्णं दर्शनञ्च - इति यत् कथ्यते, तत् न अतिकथनम्, यथार्थमेव।

महाभारतं तस्य अष्टादशपर्व्व-समन्विते महित शरीरे विविधविषयेन सह भारतीयदर्शनचिन्तनमपि धारयित वहित च। अखिले महाभारते प्रतिपादितानि दर्शनचिन्तानि सर्वान्येव सांख्यादि षडदर्शन-सम्भुतानि। किन्तु तत्र षडदर्शनेषु सांख्यदर्शनस्य प्रभावं समिधकं परिलक्ष्यते। विशेषेण तु शान्तिपर्वे भीष्मपर्वे च सांख्यमतं महाभारतकारेण सम्यग्रूपेण पर्यालोचितम्।

सुप्रसिद्धे सांख्यग्रन्थसमूहे प्रकृतितत्त्वस्य स्वरूपं येन प्रकारेण ज्ञापितं महाभारते तदपेक्षया किञ्चित् भिन्नरूपेण प्रतिपादितम्। यद्यपि उभयत्र 'प्रकृति' इति शब्दस्य अर्थ: समानमेव। यथा सांख्यकारिकायां प्रकृते: - 'प्रधानं', 'अव्यक्तं' चेति विषादात्मकस्तमोगुण इत्यर्थः।"^{१८} अर्थात् जीवः तस्य देहे मनिस च प्रकृत्याः सत्त्वगुणजिनतं सुखं, रजोगुणजिनतं दुःखं तमोगुणजिनतं मोहं च अनुभवित। अस्मिन् प्रसङ्गे एतद् कथनमावश्यकं यत् विज्ञानिभक्षुणा सत्त्वादिगुणानां सुखाद्यतिरिक्तानि अपरानि विविधधर्माणि उल्लिखितानि। तस्य मतेन सुखात् ऋतेऽपि सत्त्वगुणस्य प्रीतिः, तितिक्षादि, रजोगुणस्य शोकादि तमोगुणस्य च निद्रा, आलस्यादि धर्माणि सन्ति। किन्तु सत्त्वादि गुणानां सुखादि धर्माणां प्राधान्यत्वात् संक्षेपेण सत्त्वगुणः सुखात्मकः, रजोगुणः दुखात्मकः तमोगुणश्च मोहात्मकः कथितः। सुखादि सर्वैव सत्त्वादि-गुणानां कार्यं एतत् महाभारतेऽपि पुनः पुनः कथितम्। यथा शान्तिपर्वे युधिष्ठिरेण पृष्टः सन् भीष्मेण ज्ञापितमेतत् यत् काये मनिस वा यत् प्रीतिसंयुक्तं भवित तत् सात्त्विकभावस्य कार्यं, यत् आत्मदुःखसंयुक्तं अप्रीतिकरं वा तत् रजोगुणस्य कार्यं यत् च काये मनिस वा मोहं सञ्जायते तत्र च अनिर्वचनीयं अज्ञेयभावं च सञ्जायते तत् तमोगुणस्य कार्यम् -

अत्र यत् प्रीतिसंयुक्तं काये मनसि वा भवेत्। वर्त्तते सात्त्विको भाव इत्युपेक्षते तत्तथा॥ अथ यद्दु:खसंयुक्तमप्रीतिकरमात्मन:। प्रवृत्तं रज इत्येव तदसंरभ्य चिन्तयेत्॥ अथ यन्मोहसंयुक्तं काये मनसि वा भवेत्। अप्रतर्क्यविज्ञेयं तमस्तदुपधारयेत्॥^{१९}

गुणानां कार्यविषये नीलकण्ठकृते भारतभावदीपटीकायां समुल्लिखितं वक्तव्यमपि लक्ष्यणीयम्। तत्रोक्तं सत्त्वगुणात् दयादि, रजोगुणात् आसक्ति कामादि वा तमोगुणाच्च मोहादि धर्मं समुत्पन्नते - "सत्त्वस्य गुणां धर्मादीन् रजसः प्रवृत्त्यादीन् तमसोऽप्रवृत्तादीन् . . . । "२०

कार्यसाधने सत्त्वादि गुणत्रयाणां भूमिकानुसारेण सांख्यशास्त्रे तेषां स्वरूपाणि चरित्राणि वा निरूपितम्। अस्मिन् विषये सांख्यकारिकायां ईश्वरकृष्णेण उक्तं यथा सत्त्वगुणः लघुः प्रकाशकं वा, रजोगुणः प्रवृत्तिशीलं चपलः वा तथा क्रियाशीलः तमोगुणश्च गुरु आवरणकं वा -

> सत्त्वं लघु प्रकाशकिमष्टमुपष्टम्भकं चलं च रज:। गुरु वरणकमेव तम: . . ,॥^{२१}

साख्यकारिकोक्तस्य वक्तव्यस्य प्रायानुरूपं वक्तव्यं नीलकण्ठकृते टीकायां परिलक्ष्यते। तत् यथा - "तामसान् क्रोधादीन्, राजसान् प्रवृत्तादीन्, सात्त्विकान् प्रकाशादीन् ।"^{२२} अपि च नीलकण्ठ महोदयेन सत्त्वादिगुणत्रयाणां शुक्लादि वर्णधारणस्य हेतुरूपेण स्वच्छत्वं रजकत्वं मिलनत्वं च उल्लिखितम्। स्वच्चत्वादि पक्षान्तरे सत्त्वादि गुणत्रयाणां यथाक्रमेण प्रकाशत्वादि धर्ममेव निर्दिश्यते - " क्रमेण स्वच्छत्वाद्रञ्जकत्वान्मिलन्त्वाच्च सत्त्वादीनि शुक्ललोहितकृष्णाणि . . .।"^{२३} अतः एताविध पर्यालोचनानुसारेण कथनमेतत् न असमीचिनं भवित यत् गुणस्वरूपविषये कार्यविषये च महाभारतस्य सांख्याकारिकायाश्च मतं समानुरूपम्।

त्रिगुणात्मकं प्रकृतितत्त्वमेव अव्यक्ततत्वम् एतत् प्रकृत्याः पर्यायशब्दालोचनावसरे प्रागेव उक्तम्। प्रकृति-पुरुषतत्वद्वयं व्यतीतं व्यक्ततत्त्वं महदादि-त्रयोविंशति विकारपदार्थाः - " तत्र व्यक्तलक्षणमाह प्रोक्तमिति। तच्च महदादि- विकारान्तं त्रयोविंशकम्।"^{२४} अव्यक्ततत्त्वं अववोधार्थं व्यक्ततत्त्वस्य पूर्वज्ञानं आवश्यकम्। तेन अव्यक्तस्वरूपं सुवोध्यं भवति एतत् महाभारते कथितम् —


संस्कृतभाषायाम् :

- ጻ.Belvalkar, S. K. (Ed.), *Mahābhārata, Śāntiparvana, Mokṣadharma Sub-section [Part A]*. Poona: Bhandarkar Oriental Research Institute, 1951.
- २. Belvalkar, S. K. (Ed.), *Mahābhārata, Śāntiparvana, Mokṣadharma Sub-section [Part B]*. Poona: Bhandarkar Oriental Research Institute, 1954.
- ३. भट्टाचार्य, रामशङ्कर (सम्पा.), सांख्यसूत्रम् (विज्ञानभिक्षो: भाष्यसह)। वाराणसी : भारतीय विद्या प्रकाशन, २०२२ (वि. स.)।



ISSN 2394-5656 UGCApproved Journal

শিশুসাহিত্য বিষয়ক পত্ৰিকা



WBBEN, 11950/25/1/02/TC/493

বর্ষ - ১৭, সংখ্যা-১৯ অগ্রহায়ণ ১৪২৫ Year-17, Issue-19, Dec- 2018

শঙ্খ ঘোষের শিশুসাহিত্য বিশেষ সংখ্যা

> সম্পাদক আসরফী খাতুন

	- 4/4	শমিষ্ঠা ঘোষ
• 'বড়ো হওয়া খুব ভূল': শৈশবের ইতিকথা	000	দীপক পাত্র
'বড়ো হওয়া পুর্ব স্থ শঙ্কা ঘোষের 'ছোটদের ছড়া কবিতা'-য় শঙ্কা ঘোষের 'ছোটদের ছড়া কবিতা'-য়	062	
ক্রত্বর্ণরঞ্জিত পালকের সমাহারে নির্মিত		
বহুবর্ণরঞ্জিত পালকের সমাস		C-Co st
শিশু ও শিশুমনের ক্যানভাস	990	অভিজ্ঞিৎ দাঁ
শেশু ঘোষের 'বল তো দেখি কেমন হতো':		
একটি মূল্যায়ন	७४३	নবনীতা বসু হক
• আকৈশোর যুদ্ধের বিষাদের মধ্যে ও	৩৯২	রীনা মিত্র
• ছোট্ট একটা স্কুল ও শল্প ঘোষ	808	লায়েক মইনুল হক
ছোটদের শঙ্খ ঘোষ		সুকুমার দত্ত
শভ্য ঘোষের শিশুসাহিত্য	854	সেক আপতার হোসেন
• সকালবেলার আলো : মনস্তাত্ত্বিক	850	(314 -11 -1
প্রেক্ষিত		েই কল কাম্যান্ত
• গ্রন্থপাঠের এক নন্দিত বিন্যাস :	858	মিস্টু রায় সামন্ত
শঙ্খ ঘোষের 'বইয়ের ঘর'		
একটা যুগের শেষ কিংবদন্তী	802	প্রদীপ্ত সামস্ত
কবি : শঙ্খ ঘোষ ও তাঁর শিশুসাহিত্য		
শিশুসাহিত্যে শিশুসুলভ কবি শাখ্ব ঘোষ	८०४	শম্পা হালদার
• শঙ্খ ঘোষের ছড়া : শিশুমনের	862	এনামুল হক খাঁ
ক্রমবিকাশের উত্তরণ		
কবি শঙ্খ ঘোষ ও শিশুনাহিত্য	862	অজয়কৃষ্ণ ব্রন্দাচারী
• স্ববয়সীর মনের মতো বই :	898	প্রমা পাল
'অল্পবয়স কল্পবয়স'		
• শঙ্খ ঘোষের ছড়া :পরিবর্তমান সমাজ-	848	আবু তাহের
বাস্তবতার জীবন আলেখ্য		
• ছড়ায় শিশুর শঙ্খ ধ্বনি	888	জিতেন মিস্ত্রী
• শঙ্খ ঘোষের বানান ভাবনা এবং	৫০৬	অরুদ্ধতী মাহিন্দার
শঙ্খ ঘোষের ছড়ায় প্রকৃতি চেতনা	602	কোহিন্র বেগম

শঙ্খ ঘোষের ছড়ায় প্রকৃতি চেতনা কোহিনুর বেগম

লোকসাহিত্যের অন্তর্ভুক্ত সৌন্দর্যময় সৃজনশিল্প ছড়া। মানুষের মুখে মুখে ঝংকারময় এই পদ্যপ্রবাহ যুগ থেকে যুগে চিরপ্রবহমান। ধ্বনিমাধুর্য ও সুরঝংকারই ছড়ার প্রধান ও প্রথম বৈশিষ্ট্য। অর্থময়তা এখানে স্লান। যেমন 'ছেলে ঘুমালো পাড়া জুড়ালো বর্গা এল দেশে, বুলবুলিতে ধান খেয়েছে খাজনা দিব কিসে'।— এই ছড়াটি কোনো রাজনৈতিক সমস্যা জাত নয়, চিরস্তন মানবিক সমস্যাজাত। সেটি হল ছোট্ট বাচ্চা শিশুকে মায়ের ঘুম পাড়ানোর সমস্যা। তাই ইন্দসুরের পাখায় ভর দিয়ে ছড়া শিশু মনস্তত্ত্বের উপযোগী হয়ে উঠছে। কবিগুরু রবীন্দ্রনাথ বলেছেন— 'বুঝিতে পারি না, কেন এত মহাকাব্য এবং খণ্ডকাব্য এত তত্ত্বকথা এবং নীতিপ্রচার, মানবের এত প্রাণপন প্রযত্ন এত গলদঘর্ম ব্যায়াম প্রতিদিন ব্যর্থ এবং বিস্তৃত হইতেছে, অথচ এই সকল অসঙ্গত অর্থহীন সদৃচ্ছাকৃত শ্লোকগুলি লোক-স্মৃতিতে চিরকাল প্রবাহিত হইয়া আসিতেছে।" ছড়ার এই বৈশিষ্ট্যের আলোকেই আধুনিক কবি শঙ্ব ঘোষ শিশু মনস্তত্ত্বের উপযোগী বিখ্যাত ছড়াগুলি রচনা করেছেন। প্রকৃতি চেতনা তাঁর ছড়ায় কতথানি প্রভাব বিস্তার করে শিশুমনকে উদ্দীপ্ত করেছে তা বিচার করার প্রয়াস করবো।

আজন্ম বঙ্গ প্রকৃতির বুকে মগ্ন হয়ে কবি শঙ্ম ঘোষ হৃদয় দিয়ে অনুভব করেছেন বাংলার নদী, মাঠ, প্রান্তরকে। রূপকথা, নদী, পাহাড়, বৃষ্টি, ভ্রমণ যেগুলি শিশু প্রকৃতিকে গভীরভাবে নাড়া দেয় সেই বিষয়গুলিকে নিয়ে তৈরি করেছেন শিশুমনন। আমরা কবির 'ছড়া সমগ্র' গ্রন্থের কবিতাগুলো কেন্দ্র করে এই আলোচনায় অগ্রণী হয়েছি। পাহাড়ে চড়ার অভিজ্ঞতাকে শিশুর মানসিকতায় কবি লিখেছেন—

মানো বা না মানো একথা সত্যি নিজে নিজে আমি উঠেছি পাহাড়ে মন হয়ে গেছে খুশিতে ভর্তি দশ দিককার রূপের বাহারে। মানো বা না মানো এ কথা সত্যি। আমি নেই আর সে একরত্তি।

('পাহাড়ে' পৃ: -১৪৪)

পাহাড়ে চড়ার প্রথম খুশী ছোট্ট শিশুর মনকে কতখানি আবেগে-আবেশে বিহুল করে তোলে তার প্রকৃষ্ঠ প্রমাণ এই ছড়াটি। বাংলা প্রকৃতিতে আযাঢ়-শ্রাবণের আগমন মানেই জলভরা মেঘের বারিধারা। কিন্তু যদি এর ব্যতিক্রম ঘটে তখন শিশুর কাছেও তা অসহনীয় হয়ে ওঠে। সে বলে ওঠে



The Editorial Board of

IMPACT: International Journal of Research in Humanities, Arts and Literature (IMPACT : IJRHAL)

Is hereby awarding this certificate to

Sabina Begum

In recognition of the publication of the paper (Paper ID: IJRHALAPR201981) entitled

The Role of Women in Politics

Published in IMPACT: IJRHAL Journal, Volume 7, Issue 4, Apr- 2019

30-04-2619

Managing Editor

IMPACT: International Journal of Research in Humanities, Arts and Literature (IMPACT: IJRHAL) ISSN (P): 2347-4564; ISSN (E): 2321-8878 Vol. 7, Issue 4, Apr 2019, 733-742 C Impact Journals



THE ROLE OF WOMEN IN POLITICS

Sabina Begum

Associate Professor, Department of Philosophy, Gushkara Mahavidyalaya, Guskara, Purba Bardhaman, West Bengal,

Received: 16 Apr 2019

Accepted: 25 Apr 2019

Published: 30 Apr 2019

ABSTRACT

The ideals of democracy are very far from destination, especially for women in India. Women play a marginal role in politics. Their political participation is almost not visible. But the importance of women's political participation has been increased in all corners of the world. In any country women constitute nearly half percent of the total population, but if it has to adopt a democratic system, it cannot run successfully with half of the population. It will become a crippled democracy. So, a democratic government is impossible without their participation and to empower them socially, economically and politically, their decision-making capabilities are necessary. Moreover, women have various problems, demands and aspirations which cannot be aptly expressed by men. The various problem issues of the people, such as, education, employment, health and nutrition besides foreign policies, relationships with other countries, issues of war and peace, science and technology, protection of the environment do need a women's angle, as they will affect them too in a particular manner. But the world scenario gives us a gloomy picture barring a couple of exceptions, such as, most of the Parliaments have ninety three percent male representatives and just only seven percent are women. The importance of increasing women's participation in Politics had been restated in the World Congress of Women at Beijing in 1995 and in its "Platform of Action" the ways and means had been recommended to increase "space for and visibility" of women in political institutions and processes. This is the most important first step towards women's empowerment. The Women's Reservation Bill in legislatures has shown some light at the end of the dark tunnel. Merely lamenting upon the state would not lead us anywhere. The movement for creating adequate space for women in the process of decision-making, right from within the home to the state and national legislature is required to be taken to its logical end. This article shows the need and imperatives towards enhancing women's participation in politics. An attempt has also been made to glance into the . history of women's participation in politics.

KEYWORDS: Women, Participation in Politics, Decision Making, Democratic Society

INTRODUCTION

Politics is the process by which people in groups make decisions. It consists of social relations relating to authority or power, and refers to the rules and regulation of a political unit, and to the tactics used to formulate and apply policy. These units have both men and women, but men are always dominated in the field.

Jean Jacques Rousseau had advocated the idea of women's exclusion from politics in 1762. The American Declaration of Independence had also denied the right of equal political participation of women. But afterwards many thinkers like J.S. Mill had advocated gender equality in every field including politics. In post-World War II, the sensitivity

- Sharma, R., (January-March, 2001), "Women's Reservation Bill: A Crisis of Identity", Indian Journal of Public Administration, Vol. XLVIII, No. 1.
- 22. Sinha, Dr. Niroj. (2007), Empowerment of Women through Political Participation, Kalpaz Publications, Delhi.
- 23. Tripathy, R.C., (1967), History of Ancient India, Motilal Banarsidas, Delhi.
- Weiner, Myron and Osgood, John (eds), (1977), Electoral Politics in Indian States: The Impact of Modernisation, Manohar Publisher, Delhi.
- 25. "Women in Politics 2008", as on January 2009, http://www.bgipu.org.
- Yogendra N, Sahu, S.N. and Lakshmi, (January-March, 2005), "Political Empowerment of Women", Indian Journal of Public Administration, Vol. L1, No. 1.



AMERICAN - EURASIAN NETWORK FOR SCIENTIFIC INFORMATION THE RESEARCH JOURNAL OF SOCIAL SCIENCES

www.aensi.in

ISSN: 0025-1348 (P), 2456-1356 (O)

COSMOS IMPACT FACTOR: 5.250 (2017)

DOI: 10.105373/00251348
UGC (INDIA) LISTED-40820

Certificate of excellence

This is certified that our Editors-Reviewers accepted the research paper of Mr./Ms./Dr. Sabina Begum

This article is published in the Month of November 2018, Volume IX Number XI.

Title of the paper is Bhakti Movement: Roots of Indian Feminism

The research paper is original & innovative.

Om. 01.11.2018

Dr.Sarbajit Sen Editor www.aensi.in

THE RESEARCH JOURNAL OF SOCIAL SCIENCES

AMERICAN - EURASIAN NETWORK FOR SCIENTIFIC INFORMATION



NETAJEE ROAD, NEWTOWN, ALIPURDUAR, WEST BENGAL INDIA PIN: 736121

ISSN 0025-1348 (P), 2456-1356 (O) UGC APPROVED www.aensi.in /Index in Cosmos

Received: 4 October Revised: 9 October Accepted: 19 October

Bhakti Movement: Roots of Indian Feminism Sabina Begum

Associate Professor Department of Philosophy, Gushkara Mahavidyalaya, P.O. - Guskara, Dist.-Purba Bardhaman, Pin-713128 West Bengal, India.

The Bhakti movement had been an all India phenomenon and not restricted to any particular area, language speaking people or followers of religion of India with the participation of women. The Bhakti movement was originated as a reaction against caste division, untouchability and ritualism in India. All the steps taken clearly indicate that the movement was for promoting, preserving and respecting the Indian womanhood taking all their affecting factors into consideration. The Bhakti women laid the roots of feminism in India. With sheer bravery, tenacity and their devotion to God, they created an autonomous space for themselves and refused to be tied down by societal norms. They did the unspeakable, and displayed the true strength of a woman's spirit. They created their own path to freedom, and inspired many others to follow their own will. They transcended the social identities and material realities into a universal spiritual realm. Saints like Chaitanya, Nanak, Kabir, Meera, Ramdas, Tulsi, Tukaram advocated women's rights for religious worship and as a result women secured certain social freedom too. In this way the Bhakti Movement and roots of Indian Feminism had grown up.

Key Words: Bhakti Movement, Brahmanism, feminism, societal norms.

Introduction

The Muslim period had witnessed several indicators of low status of women, particularly the Hindu women. The child marriage became a rule to safeguard the chastity and honour of the girls. In many cases the Hindu girls were given marriage before the age of nine or ten. This clearly indicated that the Hindu girls denied education by the force of society. During this period polygamy and 'purdah' system were also practiced. The Hindu widow spent her days in the most pathetic condition. The practice of child marriage resulted in rapid increase in the number of child widows. The death of a woman was preferred to her falling into evil hands. The practice of 'Sati' was encouraged and the widows who did not perform 'Sati' were looked down by the society. From the second invasion by the Muslims in the eleventh century till the mid-eighteenth century, India experienced the breakdown of social institutions, the upsetting of traditional political structure and economic depression. All these had effect on the social life, especially among women. However, during the fifteenth century Ramanujacharya organized the Bhakti movement. The movement brought new trends in the social and religious life of Indian women. Saints like Chaitanya, Nanak, Kabir, Meera, Ramdas, Tulsi, Tukaram advocated women's rights for religious worship and as a result women secured certain social freedom too. During the Bhakti movement, women were encouraged to educate themselves.

The Bhakti Movement

The term 'bhakti' is defined as "devotion" or passionate love for the Divine. The Bhakti movement in India was originated in ancient Tamil Nadu in the seventh century and spread to the north during the late medieval ages when North India was under Islamic rule. The movement was spontaneous and originated as a reaction against caste division, untouchability and ritualism in Received: 4 October Revised: 9 October Accepted: 19 October

to work as a maid in the upper-caste family of Namdev, one of the most revered of the Bhakti poet-saints. While within this household, she continued to serve Namdev, both as a servant and as his devotee. Janabai wrote over three hundred poems focusing on domestic chores and the restrictions facing her as a low-caste woman.

Muktabai or Muktai was a saint in the Varkari tradition who wrote forty-one abhangs. She was born in a Deshastha Brahmin family, the last of the four children of Vitthal Govind Kulkarni and Rukmini, a pious couple from a village near Paithan on the banks of the Godavari. Vitthal lied about his marriage to be initimated into sanyas. When found out, the couple was excommunicated from the caste. Later Vitthal and Rukmini ended their lives, hoping their children would be accepted into society after their death. The orphaned children had to resort to begging, but all four went on to contribute abhangs and commentaries on the Gita. Her most popular abhanga is Tātīche Abhanga (The Song of the Door).

Lalla or Lai Ded was one of the earliest Kashmiri mystic poets of the fourteenth century. She refused to stay confined to domestic tyranny and its power hierarchy. She adopted a famous Kashmiri Shaiva saint as her spiritual guide, and became an ardent devotee of Shaivism. She was also a yogini, a mendicant ascetic, who wandered about preaching the yogic doctrines as the best means of ultimate absorption into the Supreme. The true saint, according to her, was, 'the servant of all mankind through his humility and loving kindness'. She did not believe in the efficacy of external observances, ritualism, or idol worship. She insisted on the performance of duty for duty's sake.

Mirabai, or Mira, a Bhakti poet of the fifteenth century, is said to have been born into a ruling Rajput family. Mirabai's poetry tells of her vision of Lord Krishna when she was a child; from that point on Mira vowed that she would forever be his bride. Despite her wishes, she was married to Prince Bhoj Raj of the Rajput kingdom of Mewar at a young age. Her husband died after some years. The hostility increased as Meera refused to commit sati. She neither wore the mourning garb, nor followed any of the customs expected of a royal woman grieving a lost husband. Instead she claimed that now she was free to devote herself completely to the worship of Krishna. Mira's devotional practices became increasingly intense. She often sang and danced herself into ecstasies, even in public places like temples. News about her spread all over India and she soon attracted a following of devotees from all social groups and castes. She became the foremost exponents of the Bhakti movement and a remarkable example of feminism in India.

Conclusion

Thus, we may conclude that all over Medieval India had an atmosphere of immense discrimination, with patriarchy held in the highest regard. Women sought Bhakti to move out the restricted domestic spaces and oppose patriarchy and Brahminical hegemony. The rejection of the power of the male figure that they were tied to in subordinate relationships became the terrain for struggle, self-assertion and alternative seeking.

References

- Chowdhury, Romit, (October 13, 2012), 'A search for Feminist roots', in Economic and Political Weekly, Vol. 47, No. 41, pp-31-34.
- Jain, Jasbir, (2011), Indigenous Roots of Feminism: Culture, Subjectivity and Agency, Sage Publications, New Delhi.
- Karine, Schomer; McLeod, W. H., eds. (1987), The Sants: Studies in a Devotional Tradition of India, Motilal Banarsidass.

Received: 4 October Revised: 9 October Accepted: 19 October

- Kishwar, Madhu, editor, Manushi, (1989), Women Bhakta Poets, nos. 50, 51,52, January-June, New Delhi, India.
- Lorenzen, David, (1995), Bhakti Religion in North India: Community Identity and Political Action, State University of New York Press.
- Pande, Rekha, (2010), Divine Sounds from the Heart-Singing Unfettered in their own Voices: The Bhakti Movement and its Women Saints (12th to 17th Century), Cambridge Scholars Publishing, Cambridge.
- Pande, Rekha, (1988), The Bhakti Movement An Interpretation, Proceedings of Indian History Congress, Goa (48 session), pp.303-304.
- 8. Pande, S.M., and Norman Zide, (July, 1965), 'Mirabai and her Contributions to the Bhakti Movement' in History of Religions, Vol. 5, Issue. 1, pp-54-73

IJCRT.ORG ISSN: 2320-2882



INTERNATIONAL JOURNAL OF CREATIVE RESEARCH THOUGHTS (IJCRT)

An International Open Access, Peer-reviewed, Refereed Journal

A STUDY ON THE HEALTH AND NUTRITION EDUCATION FOR WOMEN

Sabina Begum
Associate Professor
Department of Philosophy
Gushkara Mahavidyalaya,
Gushkara, Purba Bardhman
West Bengal, India
Pin-713128

Abstract

Health is a common theme in most cultures. Health plays a vital role in our lives. In context to women's health it is a valuable asset for them. Women have a special role in healthy nutrition of the population. The woman breastfeeds the newborn baby and prepares meals for members of her family. Women employees in food manufacturing, trade, public catering, health care and education account for the majority. In addition, public health depends upon women's understanding of healthy nutrition issues. Women, therefore, play a key role in implementing a healthy nutrition policy, both in the family and in society as a whole. In most Indian household the women of the house eats last, after feeding the whole family. Though there are more illiterate women than men, we find that women learn more quickly and respond more rapidly. So, women need health and nutrition education for the development of society. Health and nutrition education aims at enabling women and men both to gain control over the determinants of health and health behaviour and the condition that affect their health status. This paper analyses the significance of health education to women and thus to society.

Keywords: health, women, nutrition, education.

Introduction

Health is a prerequisite for human development and is an essential component for the wellbeing of the mankind. The common beliefs, customs, practices related to health and disease in turn influence the health of the human beings. Health can be regarded as a state of mental, social and economic wellbeing and not the mere absence of disease. Health is a function, not only of medical care, but also of the overall integrated development of society – cultural, economic, educational, social and political. Therefore, to have sound health, the other depending factors are also to be looked into.

567

Health is one of those terms which most people find it difficult to define although they are confident of its meaning. Therefore, many definitions of health have been offered from time to time, including the following:

Webster: "The condition of being sound in body, mind or spirit, especially freedom from physical disease of pain".

Oxford English Dictionary: "Soundness of body or mind; that condition in which its functions are duly and efficiently discharged". "A condition or quality of the human organism expressing the adequate functioning of the organism is given conditions, genetic and environmental".

Perkins: "A state of relative equilibrium of body forms and functions which results from its successful dynamic adjustment to forces tending to disturb it. It is not passive interplay between body substance and forces impinging upon it but an active response of body forces working toward readjustment".

WHO definition: The widely accepted definition of health is that given by the World Health Organization (1948) in the preamble to its constitution which is as follows – "Health is a state of complete physical, mental and social wellbeing and not merely an absence of disease or infirmity". In recent years, this statement has been amplified to include the ability to lead a "socially and economically productive life".

Health Problems of Indian Women

The health of Indian women is intrinsically linked to their status in society. Research on women's status has found that the contributions Indian women make to families often are overlooked, and instead they are viewed as economic burdens. There is a strong son preference in India, as sons are expected to care for parents as they age. This son preference, along with high dowry costs for daughters, sometimes results in the mistreatment of daughters.

Indian women, further, have low levels of both education and formal labour force participation. They typically have little autonomy, living under the control of first their fathers, then their husbands, and finally their sons. All of these factors exert a negative impact on the health status of Indian women. Poor health has repercussions not only for women but also their families. Women in poor health are more likely to give birth to low weight infants. They also are less likely to be able to provide food and adequate care for their children. Finally, a woman's health affects the household economic well-being, as a woman in poor health will be less productive in the labour force.

Many of the health problems of Indian women are related to or exacerbated by high levels of fertility. Utter Pradesh, the most populous state in India, has a total fertility rate of over 5 children per woman. On the other hand, Kerala, which has relatively high levels of female education and autonomy, has a total fertility rate under 2. High levels of infant mortality combined with the strong son preference motivate women to bear high numbers of children in an attempt to have a son or two survive to adulthood. Numerous pregnancies and closely spaced births erode a mother's nutritional status, which can negatively

- i) stresses the complex web of interrelationships that determine mental health and that the factors that determine health operate on multiple levels.
- ii) goes beyond the biological and the individual.
- iii) acknowledges the crucial role of the social context.
- iv) highlights the importance of justice and equality in determining mental well being.

Gender configures both the material and symbolic position women occupy in the social hierarchy as well as the experiences which condition their lives. Understood as a social construct, gender must be included as a determinant of health because of its explanatory power in relation to differences in health outcomes between men and women. These asymmetries are manifested not only in terms of differential susceptibility and exposure to risks - for example vulnerability to sexual violence, but also, fundamentally, in the power of men and women to manage their own lives, to cope with such risks, protect their lives and influence the direction of the health development process. This balance of power has generally favoured men and relegated women to a subordinate, disadvantaged position.

A gendered, social determinants model offers the only viable framework for examining evidence on all relevant factors related to women's mental health. From this perspective, public policy including economic policy, socio-cultural and environmental factors, community and social support, stressors and life events, personal behaviour and skills, and availability and access to health services, may all be seen to exercise a role in determining women's mental health status.

The importance of gender differences in mental health is most graphically illustrated in the significantly different rates of major depression experienced by women compared with men. The need to focus on ill health and morbidity has also been emphasized in the area of women's health. Health related data that is solely bio medically based cannot adequately inform an understanding of the morbidity experienced by women. As mortality rates decline, it becomes increasingly critical to address physical and psychological morbidity, increase satisfaction with health care services and improve quality of life, if improvements in women's health are to be achieved.

The tools currently in use to measure health status exacerbate this difficulty by themselves having a gender bias. Reducing morbidity is an essential prerequisite to the improvement of women's mental health. As women in many countries are approximately twice as likely as men to experience depression and it is the most prevalent psychiatric disorder any significant reduction in the overrepresentation of women who are depressed would make an important contribution to lessening the global burden of disease. Women's mental health is a significant public health issue.

The promotion of women's mental health, like health promotion in general, relies on establishing a process composed of a variety of possible elements that singly or together enable women as individuals or members of their communities to increase control over the determinants of their mental health and thereby be in a position to improve their health status and health outcomes. A strong inverse relationship exists between social position and physical and mental health outcomes. Adverse health outcomes are two to two

role in influencing all health related sectors to see that their policies and actions are in congruence with the national health objectives. It has to play a key role of an advocacy so that people are motivated and play effective role in educating and adapting sound health practices. Thus, it is well said that "Health is beauty", as beauty is only a by-product of good health. So, let's wake up and enter into the adventure and remember that Health is a fundamental Human Right.

References

- Agnihotri V. K. (1998). Reaching Health to the poor, Source Book on District Health Management VHAI Publication.
- Anita P.P. (1986). Clinical Nutrition. Oxford University Press. Bombay.
- Bhanduria Mridula. (1999). Some Issues of Women's Health. Social Welfare. Vol.46. No.1.
- Chaubey B.K. (1990). A Handbook of extension education. Jyoti Prakashan. Agra.
- Dhama O.P.(1980). Education and Communication for Development. Oxford and IBH Publication.
 Delhi.
- Giriappa, S. (1988). Role of Women in Rural Development. Daya Publishing House. Delhi.
- Mishra, R.C. (2006). Women in India-Towards Gender Equality. AuthorsPress. Delhi.
- Pandya, Rameshwari. (2008). Women in Changing India. Serials Publications: Delhi.
- Rajalaxmi R. (1974). Applied Nutrition Books (Pvt. Ltd.) Prasin Bangalore.
- Rosenfield Ann. (2001). Handbook of Women's Health, Cambridge University Press.
- Swaminathan, M. (1974). Essential of Food and Nutrition Vol. I and II. Ganesh and Company. Madras.
- Verma K.K. (1992). Health Care and Family Welfare Alternative Strategies. Gyan Publication. New Delhi.
- Waghmare S.K. (1995). Exploring the Extension Excellence. Multi Technique Publication. Mumbai.

581



Contents lists available at ScienceDirect

Ecological Complexity

journal homepage: www.elsevier.com/locate/ecocom



Dynamics of plant mosaic disease propagation and the usefulness of roguing as an alternative biological control



Nabyendu Rakshit^a, Fahad Al Basir^a, Arnab Banerjee^b, Santanu Ray*,a

- ^a Systems Ecology & Ecological Modelling Laboratory, Department of Zoology, Visva-Bharati University, Santiniketan, 731235, India
- ^b Centre for Mathematical Biology and Ecology, Department of Mathematics, Jadavpur University, Kolkata, 700032, India

ARTICLE INFO

Keywords:
Mosaic disease
Mathematical model
Numerical stability analysis
Hopf bifurcation
Impulsive differential equation
Roguing

ABSTRACT

In this research article, an epidemiological model is formulated for mosaic disease considering plant and vector populations. Plant host population has been divided into three compartments namely healthy, latently infected and infected ones, and vector population is divided into two compartments: non-infective and infective vectors. The system possesses three equilibria: plant-only, disease-free and endemic equilibrium. Plant-only equilibrium is always unstable; disease-free equilibrium is stable when the basic reproduction number, R_0 , is less than unity and unstable for when it crosses unity, and ensure existence of an endemic equilibrium which may be stable or can undergo a Hopf bifurcation. Finally, impulse periodic roguing with varied rate and time interval is adopted for cost effective and eco-friendly disease control and future direction of agriculture management. The dynamics of the impulsive system has also been analysed. Detailed numerical simulations are employed to support the analytical results. We found that roguing is most cost effective and useful management for mosaic disease eradication of plants if applied at proper rate and interval.

1. Introduction

Plant viruses are an important constraint to crop production worldwide especially in developing countries (Fereres et al., 2000; Thackray et al., 2000; Waterworth and Ahmed, 1998), in several cases, causing large-scale damage to crops resulting in whole regions going out of production. Examples include cocoa swollen shoot in Ghana (Owusu, 1983; Thresh and Owusu, 1986) and banana bunchy top in Australia (Allen and Barnier, 1977; Thresh et al., 1988). Most plant viruses are vectored by arthropods (Nault, 1997) (for eg. whitefly) and the vector activity and behaviour, especially in relation to virus transmission; and these are important determinants for dispersion and outbreak of disease (Spence, 2001).

Mosaic disease is an emerging and epidemic disease that affects the productivity of different plants such as *Cassava*, Tomato etc. including biofuel crop *Jatropha curcas*. *J. curcas* is a small woody plant belonging to the family Euphorbiaceae and can grow on marginal land in tropical and subtropical regions and produces seeds containing up to 30% oil contents. It serves as biodiesel feed stock and has high economic importance for overcoming future fuel crisis (Gao et al., 2010). Like many other plants, *Jatropha* is also affected by the mosaic virus. There are also reports of *Jatropha* plants being affected by the cucumber mosaic virus (Raj et al., 2008). Mosaic virus is a type of plant virus

that causes the leaves of plants to have spotted and speckled look. This virus can move frequently in the environment and its spreading is mainly dependent on the abundance of vector whitefly (Basir et al., 2018; 2017) i.e. spread of the virus is highly vector-density dependent. A single whitefly is sufficient to infect a host plant but transmission of the disease increases when numerous infective whiteflies scatter and feed on host plants. Besides this, whiteflies are tremendously productive; after coming into contact with any part of the host plant (around the home or garden), they will voluntarily roam and try to attack any other immediate adjacent vegetation (Gao et al., 2010; Venturino et al., 2016). Normally whiteflies need three hours feeding time to procure the virus and a latent phase of eight hours. It requires only about ten minutes to contaminate the young leaves. Symptoms seem to appear in the infected plants after a latent period of three to five weeks (Fargette et al., 1994).

Propagation of a virus is specifically dependent upon several factors including (but not limited to) host plant density, incubation time duration and infection pattern. It ultimately affects the intensity of overall yield and quality decline, price of final product and farming efficiency (Tang et al., 2010). Effective control measures must be aimed at decreasing virus incidence and that too must be economically justified (cost effective). When dispersion of a disease exceeds a certain threshold value (Tang et al., 2010), any single control measure alone

E-mail addresses: fahadalbasir@yahoo.com (F. Al Basir), sray@visva-bharati.ac.in (S. Ray).

^{*} Corresponding author.

$$\frac{dx}{dt} = rx \left[1 - \frac{x + l + y}{K_1} \right] - \lambda xv,$$

$$\frac{dl}{dt} = \lambda xv - \alpha l - ml,$$

$$\frac{dy}{dt} = \alpha l - (\delta + m)y,$$

$$\frac{du}{dt} = bu \left[1 - \frac{u + v}{K_2} \right] - \beta yu,$$

$$\frac{dv}{dt} = \beta yu - dv,$$
(1)

with initial condition:

$$x(0) > 0, l(0) > 0, y(0) > 0, u(0) > 0, v(0) > 0.$$
 (2)

The region of attraction is given by:

$$\mathcal{D} = \{ (x, l, y, u, v) \in \mathbb{R}^5_+ : 0 \le x + l + y \le B_1, 0 \le u + v \le B_2 \},$$
(3)

 $B_1 = \max\{x(0) + l(0) + y(0), K_1\}, B_2 = \max\{u(0) + v(0), K_2\},\$ i.e. all solutions of the system (1) that start in \mathcal{D} are uniformly bounded and remains in \mathcal{D} .

3. Equilibria and their stability

The model system (1) has three equilibria, namely, plant-only equilibrium $E_a(K_1, 0, 0, 0, 0)$, disease-free $E_0(K_1, 0, 0, K_2, 0)$ and endemic equilibria $E^*(x^*, l^*, y^*, u^*, v^*)$, where

$$\begin{split} l^* &= \frac{(\delta+m)y^*}{\alpha}, \quad y^* = \frac{\alpha r x^* (K_1 - x^*)}{r x^* (m+\delta) + r \alpha x^* + K_1 (m+\alpha)(\delta+m)}, \\ u^* &= \frac{d(m+\alpha)(\delta+m)}{\alpha \lambda \beta x^*}, \quad v^* = \frac{(m+\alpha)(\delta+m)y^*}{\alpha \lambda x^*}, \end{split}$$

and x^* is the positive root of the cubic,

$$P_1 x^3 + P_2 x^2 + P_3 x + P_4 = 0, (4)$$

with

 $P_1 = \alpha r \beta K_2 > 0$,

 $P_2 = brK_2(m + \delta + \alpha) - \alpha r\beta K_2 + br(m + \alpha)(\delta + m)\lambda^{-1},$

 $P_3 = b(m + \alpha)(\delta + m)[K_1K_2\alpha\beta\lambda - rd(m + \delta + \alpha) - \alpha\beta r](\alpha\beta\lambda)^{-1},$

 $P_4 = -bdK_1(m + \alpha)^2(\delta + m)^2(\alpha\beta\lambda)^{-1} < 0.$

(5) Following theorem ensures the existence of feasible endemic equi-

Theorem 1. Let

librium.

$$\Delta = 18P_1P_2P_3P_4 - 4P_2^3P_4 + P_2^2P_3^2 - 4P_1P_3^3 - 27P_1^2P_4^2.$$
 (6)

be the discriminant of (4). Now, if $\Delta > 0$, and either $P_2 > 0$, $P_3 > 0$ or $P_2 < 0, P_3 < 0$, then equation (4) has a single positive root. If $\Delta > 0$ and $P_2 < 0$, and $P_3 > 0$, then Eq. (4) has two positive roots.

3.1. Stability of equilibria

Stability of any steady state E(x, l, y, u, v) is determined by the eigenvalues of the Jacobian J_E evaluated at that steady state,

$$J_{E} = \begin{bmatrix} r(1 - \frac{2x + l + y}{K_{1}}) & -\frac{rx}{K_{1}} & -\frac{rx}{K_{1}} & 0 & -\lambda x \\ -\lambda v & & & & \\ \lambda v & -(\alpha + m) & 0 & 0 & \lambda x \\ 0 & \alpha & -(m + \delta) & 0 & 0 \\ 0 & 0 & -\beta u & b - \frac{2bu + v}{K_{2}} - \beta y & \frac{-bu}{K_{2}} \\ 0 & 0 & \beta u & \beta y & -d \end{bmatrix}$$
At the disease-free equilibrium, F_{0} , two roots are $-r < 0$, $-d < 0$.

At the disease-free equilibrium, E_0 , two roots are -r < 0, -d < 0

and rest of the roots satisfy

$$\xi^3 + L_1 \xi^2 + L_2 \xi + L_3 = 0, \tag{7}$$

where $L_1 = (\alpha + \delta + 2m + d) > 0$, $L_2 = d(m + \delta) + d(\alpha + m) + d(\alpha + d)$ $(\alpha + m)(\delta + m) > 0$, and $L_3 = d(\alpha + m)(m + \delta) - \alpha \beta \lambda K_1 K_2$.

Let us define the basic reproduction number, R_0 , as follows

$$R_0 = \frac{\alpha \beta \lambda K_1 K_2}{d(\alpha + m)(m + \delta)}.$$
 (8)

Then, we have the following theorem which characterise the stability of

Theorem 2. Disease free equilibrium E_0 is stable if $R_0 < 1$ and unstable otherwise, undergoes a forward bifurcation at $R_0 = 1$, giving rise to a feasible co-existence equilibrium E*.

Remark 1. It is important to note that R_0 depends on δ and m, hence, they are important parameters in the eradication of infection. At the same time, taking a limit of $\alpha \rightarrow \infty$ gives

$$\lim_{\alpha \to \infty} R_0(\alpha) = R_0^{\infty} \equiv \frac{a\lambda \beta K_1 K_2}{d(m+\delta)}$$

Note that R_0 is monotonically decreasing with increasing m, this suggests that eradication of mosaic disease, as represented by a stable disease-free steady state E_0 , is only possible if $R_0^{\infty} < 1$, and one of the available means to achieve this is by increasing roguing (the rate of removal of infected plant).

Characteristic equation at E^* becomes of degree five in ξ

$$\xi^5 + A_1 \xi^4 + A_2 \xi^3 + A_3 \xi^2 + A_4 \xi + A_5 = 0 \tag{9}$$

with
$$A_{1} = \frac{rx^{*}}{K_{1}} + \alpha + 2m + \delta + \frac{bu^{*}}{K_{2}} + d > 0,$$

$$A_{2} = \frac{r\lambda v^{*}x^{*}}{K_{1}} + \frac{rx^{*}(\alpha + m)}{K_{1}} + \frac{rx^{*}(\delta + m)}{K_{2}} + (\alpha + m)(\delta + m) + \frac{rbu^{*}x^{*}}{K_{1}K_{2}}$$

$$+ \frac{bu^{*}(\alpha + m)}{K_{2}} + \frac{bu^{*}(\delta + m)}{K_{2}} + \frac{b\beta y^{*}u^{*}}{K_{2}} + \frac{drx^{*}}{K_{1}} + d(\alpha + 2m + \delta)$$

$$+ \frac{dbu^{*}}{K_{2}} > 0,$$

$$A_{3} = \frac{r\alpha\lambda v^{*}x^{*}}{K_{1}K_{2}} - \frac{r\lambda(\delta + m)v^{*}x^{*}}{K_{1}} + \frac{(\alpha + m)(\delta + m)rx^{*}}{K_{1}} - \lambda\alpha\beta x^{*}u^{*}$$

$$- \frac{rb\lambda v^{*}u^{*}x^{*}}{K_{1}K_{2}} + (\alpha + m)\frac{rx^{*}}{K_{1}}\frac{bu^{*}}{K_{2}} + \frac{rx^{*}}{K_{1}}(\delta + m)\frac{bu^{*}}{K_{2}}$$

$$+ (\alpha + m)(\delta + m)\frac{bu^{*}}{K_{2}} - \frac{rx^{*}}{K_{1}}\frac{bu^{*}}{K_{2}} + (\alpha + m)\frac{bu^{*}}{K_{2}}\beta y^{*} + (\alpha + m)\frac{bu^{*}}{K_{2}}\beta y^{*}$$

$$+ (\delta + m)\frac{\beta y^{*}bu^{*}}{K_{2}} - \frac{ra\lambda v^{*}x^{*}}{K_{1}} + \frac{r(\alpha + m)dx^{*}}{K_{1}} + \frac{(\delta + m)drx^{*}}{K_{2}}$$

$$+ d(\alpha + m)(\delta + m) + d\frac{rx^{*}}{K_{1}}\frac{bu^{*}}{K_{2}} + d(\alpha + m)\frac{bu^{*}}{K_{2}} + d(\delta + m)\frac{bu^{*}}{K_{2}}$$

$$+ \frac{rx^{*}}{K_{1}}\lambda x^{*}\alpha\beta u^{*} - \lambda x^{*}\lambda v^{*}\alpha\beta u^{*} - \lambda v^{*}\alpha\frac{rx^{*}}{K_{1}}\frac{bu^{*}}{K_{2}} - \lambda v^{*}(\delta + m)\frac{rx^{*}}{K_{1}}\frac{bu^{*}}{K_{2}}$$

$$+ \frac{rx^{*}}{K_{1}}(\alpha + m)(\delta + m)\frac{bu^{*}}{K_{2}} - \lambda x^{*}\alpha\beta u^{*}\frac{bu^{*}}{K_{2}} + \lambda x^{*}\alpha\beta u^{*}\beta y^{*} - \frac{rx^{*}}{K_{1}}\lambda v^{*}bu^{*}\frac{bu^{*}}{K_{2}}$$

$$+ \frac{rx^{*}}{K_{1}}(\alpha + m)\frac{bu^{*}}{K_{2}}\beta y^{*} - \frac{rx^{*}}{K_{1}}(\delta + m)\frac{bu^{*}}{K_{2}}\beta y^{*} + (\alpha + m)(\delta + m)\frac{bu^{*}}{K_{2}}\beta y^{*}$$

$$+ \frac{rx^{*}}{K_{1}}\lambda v^{*}\alpha d - \frac{rx^{*}}{K_{1}}\lambda v^{*}d(\delta + m) + d\frac{rx^{*}}{K_{1}}(\alpha + m)\delta + m) - d\frac{rx^{*}}{K_{1}}\lambda v^{*}\frac{bu^{*}}{K_{2}}$$

$$+ d\frac{rx^{*}}{K_{1}}(\alpha + m)\frac{bu^{*}}{K_{2}}\lambda d^{*}\beta u^{*} + \frac{rx^{*}}{K_{1}}(\delta + m)\frac{bu^{*}}{K_{2}}\lambda u^{*}(\delta + m)\frac{bu^{*}}{K_{2}}\lambda u^{*}$$

$$+ \frac{rx^{*}}{K_{1}}\lambda v^{*}\alpha d - \frac{rx^{*}}{K_{1}}\lambda v^{*}d(\delta + m) + d\frac{rx^{*}}{K_{1}}(\delta + m)\delta + m) - d\frac{rx^{*}}{K_{1}}\lambda v^{*}\frac{bu^{*}}{K_{2}}\lambda u^{*}$$

$$+ \frac{rx^{*}}{K_{1}}\lambda v^{*}\alpha d - \frac{rx^{*}}{K_{1}}\lambda u^{*}\alpha d(\delta + m)\frac{rx^{*}}{K_{1}}\lambda u^{*}(\delta + m)\frac{bu^{*}}{K_{2}}\lambda u^{*}(\delta + m)\frac{bu^{*}}{K_{2}}\lambda u^{*}$$

$$+ \lambda x^{*}\lambda v^{*}\alpha \beta u^{*}\beta y^{*} - \beta \lambda u^{*}\alpha y^{*}\frac{rx^{*}}$$

According to Routh-Hurwitz conditions, (9) has roots with negative

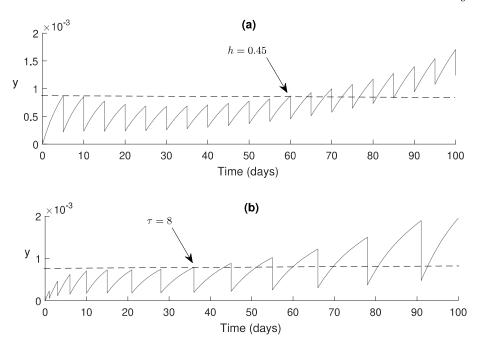


Fig. 8. Effect of roguing: (a) Effect of roguing with varying roguing interval τ i.e. τ is changing each iteration. Initially $\tau = 1$, then increase by 1 in each iteration, (b) with varying roguing rate h. Initially h = 0.75, then it is reduced by 0.025 in each iteration.

cultivated plants) is important and best effective method for plant disease eradication. In agriculture, roguing refers to the act of identifying and removing plants with undesirable characteristics from agricultural fields. Rogues are removed from the fields to preserve the quality of the crop being grown. But for agriculture, roguing should be maintained at rate that maximizes the crop production rate as well as minimize the disease infection rate and also cost effective. So, for that purpose, the effect of roguing on system is thoroughly studied by means of four ways: (1) by changing roguing interval (τ) at fixed roguing rate as example intervals of 10, 15, 20 days; (2) by changing roguing rate hat fixed roguing interval namely h = 0, 0.25, 0.5, 0.75 etc.; (3) by changing roguing interval (τ) at increasing order such as 1, 2, 3, 4 days etc. That means in every time roguing interval time should be increased by 1 day from the previous; (4) by changing roguing rate (h) in decreasing order from starting rate 0.75 at early stage of disease management. That means during successive roguing attempts, roguing time should be decreased by 0.025 from the previous.

6. Discussion and conclusion

In this research article, a mathematical model has been formulated to study the dynamics of plant mosaic disease and its possible biological control by applying roguing for cost effective maximization of crop yield. From an ecological and economical point of view, a holistic model incorporating maximized crop yield while minimizing the hazards of chemical pesticides is required. This model can help in understanding the range of effects for implementing alternative ecofriendly control strategies, which in this case is impulsive roguing.

Here the basic reproductive number R_0 is used as a parameter for understanding the stability of the model at disease free situation. When $R_0 < 1$, the system seems to achieve disease free condition and is stable. For $R_0 > 1$, the disease free equilibria is unstable and system becomes endemic. The endemic equilibrium undergoes Hopf bifurcation through periodic oscillations for the critical values of λ . So, first and foremost, the effects of major controlling factors such as disease transmission rate (λ) , vector infection rate (β) etc. on the dynamics of the system have been studied.

From the above study, it can be concluded that disease transfer rate, vector growth rate and vector infection rate are inversely related to

infection rate. So, if these concerned rates increase beyond their threshold values then the system become unstable even at a low infection rate. Not only that, it also becomes difficult for the system to return back to stability, or more specifically to achieve the disease free equilibrium point. So, from a practical applicability point of view, it can be said that for maximum crop yield the goal should be fixed to maintain minimum disease transfer rate, vector growth rate and vector infection rate in addition to minimum infection rate. All these rate parameters are mostly controlled and modified by use of pesticides.

In the second part of this study, impact of another useful biological control method – roguing and its effect on agricultural field are studied in detail. Here two important parameters of this control method, namely, time interval and roguing rates are very crucial with respect to cost effective maximum crop production, since roguing rate is directly related to crop production rate but inversely related to production or cultivation cost and on the other hand, opposite results are depicted in case of time interval for roguing. So, the primary goal should be to balance between crop yield and production cost. For that purpose, effect of roguing time interval at fixed roguing rates as well as effect of different roguing rates at fixed time interval on plant and vector densities have been studied numerically.

From the above study it is clear that crops have maximum yield at considerably higher roguing rates as well as lower time interval for the same. But, since disease infection rate depends on densities of vector and pest population, roguing process with a constant rate and at constant time interval is not appropriate to maintain disease free situation for the whole duration of crop life cycle. Variations in these two parameters should be studied for maximum incidence to maximum eradication of mosaic disease in agricultural field. During maximum incidence the roguing rate should be higher and time interval should be lower but the interval time should be increased at ascending order during disease eradication process. From this study it can be seen that at higher time interval ($\tau=8$ days) and also at comparatively lower roguing rate (h=0.45) the system reaches stability point and considerably maximum crop yield in contrast to previous case is achieved.

Cost effectiveness is brought about by applying roguing at lower rates and with higher time intervals. It can be concluded from the observations that a disease free stable system can be achieved when roguing is applied at an interval of $\tau=8$ days and at a rate of h=0.45

which brings about the maximum cost effectiveness for crop production.

It can be concluded from the current study that roguing method is most cost effective and useful management of mosaic disease eradication in plants if proper rate and interval of roguing can be determined. This approach can be applied for other plant virus eradication management in economically valuable crops namely Cassava, *Jatropha*. So, the proposed model can be useful for agriculture researchers and workers. They can utilize the model to help predict the behavior of the epidemic and its management. This model can also be used for predictions and may encourage plant and insect researchers to gather the data necessary for the model. With availability of data collected from field, the parameters can be modified to fit any particular situation that may subsequently result in eradication of the disease.

Acknowledgements

Author Fahad Al Basir acknowledges the University Grants Commission, Govt. of India, for providing Dr. D S Kothari Post Doctoral fellowship, F No: MA/16-17/0029. Author Arnab Banerjee acknowledges the University Grants Commission, Govt. of India, for providing Dr. D S Kothari Post Doctoral fellowship, F No: BL/17-18/0490. Author Nabyendu Rakshit acknowledges the University Grants Commission, Govt. of India, for NET-JRF fellowship, Ref. No. 20161430758.

References

- Allen, R.N., 1978. Epidemiological factors influencing the success of roguing for the control of bunchy top disease of bananas in new south wales. Aust. J. Agric. Res. 29 (3), 535–544.
- Allen, R.N., Barnier, N.C., 1977. The spread of bunchy top disease between banana plantations in the tweed river district during 1975–76. NSW Department of Agriculture, Biology Branch Plant Disease Survey (1975–76). 27–28
- Anguelov, R., Lubuma, J., Dumont, Y., 2012. Mathematical analysis of vector-borne diseases on plants. IEEE Conference PMA. 12.
- Antonovics, J., Iwasa, Y., Hassell, M.P., 1995. A generalized model of parasitoid, venereal, and vector-based transmission processes. Am. Nat. 145 (5), 661–675.
- Basir, F.A., Blyuss, K.B., Ray, S., 2018. Modelling the effects of awareness-based interventions to control the mosaic disease of *Jatropha curcas*. Ecol. Complex. 36, 92–100.
- Basir, F.A., Roy, P.K., 2017. Dynamics of mosaic disease with roguing and delay in jatropha curcas plantations. J. Appl. Math. Comput. 1–31.
- Basir, F.A., Venturino, E., Roy, P.K., 2017. Effects of awareness program for controlling mosaic disease in jatropha curcas plantations. Math. Methods Appl. Sci. 40 (7), 2441–2453.
- Buonomo, B., Cerasuolo, M., 2014. Stability and bifurcation in plant pathogens interactions. Appl. Math. Comput. 232, 858–871.
- Buonomo, B., Cerasuolo, M., 2015a. The effect of time delay in plant-pathogen interactions with host demography. Math. Biosci. Eng. 12 (3), 473–490.
- Buonomo, B., Cerasuolo, M.a., 2015b. The effect of time delay in plant-pathogen interactions with host demography. Math. Biosci. Eng. 12 (3), 473–490.
- Chan, M.S., Jeger, M.J., 1994. An analytical model of plant virus disease dynamics with roguing and replanting. J. Appl. Ecol. 413–427.
- Cho, J.J., Mau, R.F.L., German, T.L., Hartmann, R.W., Yudin, L.S., Gonsalves, D., Provvidenti, R., 1989. A Multidisciplinary Approach to Management of Tomato Spotted Wilt Virus in Hawaii. Plant Disease, USA.
- Culbreath, A.K., Todd, J.W., Brown, S.L., Baldwin, J.A., Pappu, H.R., 1999. A genetic and cultural "package" for management of tomato spotted wilt virus in peanut. Biol. Cult. Tests 14, 1–8.
- Fargette, D., Jeger, M., Fauquet, C., Fishpool, L.D., 1994. Analysis of temporal disease progress of african cassava mosaic virus. Phytopathology 84 (1), 91–98.

- Fereres, A., Thresh, J.M., Irwin, M.E., 2000. Special issue: Plant virus epidemiology: challenges for the twenty-first century, Almeria, Spain, 11-16 april 1999. Virus Res. 71 (1/2), 267.
- Fishman, S., Marcus, R., Talpaz, H., Bar-Joseph, M., Oren, Y., Salomon, R., Zohar, M., 1983a. Epidemiological and economic models for spread and control of citrus tristeza virus disease. Phytoparasitica 11 (1), 39–49.
- Fishman, S., Marcus, R., Talpaz, H., Bar-Joseph, M., Oren, Y., Salomon, R., Zohar, M., 1983b. Epidemiological and economic models for spread and control of citrus tristeza virus disease. Phytoparasitica 11 (1), 39–49.
- Gao, S., Qu, J., Chua, J., Ye, N.H., 2010. A new strain of indian cassava mosaic virus causes a mosaic disease in the biodiesel crop jatropha curcas. Arch. Virol. 155 (4), 607–612.
- Helyer, N.L., Brobyn, P.J., 1992. Chemical control of western flower thrips (frankliniella occidentalis pergande). Ann. Appl. Biol. 121 (2), 219–231.
- Holt, J., Jeger, M.J., Thresh, J.M., Otim-Nape, G.W., 1997. An epidemilogical model incorporating vector population dynamics applied to african cassava mosaic virus disease. J. Appl. Ecol. 793–806.
- Jackson, M., Chen-Charpentier, B.M., 2017. Modeling plant virus propagation with delays. J. Comput. Appl. Math. 309, 611-621.
- Jackson, M., Chen-Charpentier, B.M., 2018. A model of biological control of plant virus propagation with delays. J. Comput. Appl. Math. 330, 855–865.
- Jeger, M.J., Bosch, F.V.D., Madden, L.V., Holt, J., 1998. A model for analysing plant-virus transmission characteristics and epidemic development. Math. Med. Biol. 15 (1), 1–18.
- Jeger, M.J., Madden, L.V., Bosch, F.V.d., 2009. The effect of transmission route on plant virus epidemic development and disease control. J. Theor. Biol. 258 (2), 198–207.
- Jones, R.A.C., Ridsdill-Smith, T.J., 1996. IPM and Plant Resistance to Pests and Diseases of Legumes in Mediterranean Climates: The CLIMA Approach. vol. 15. Agriculture Occasional Publication, pp. 1–12.
- Latham, L.J., Jones, R.A.C., 2001. Incidence of virus infection in experimental plots, commercial crops, and seed stocks of cool season crop legumes. Aust. J. Agric. Res. 52 (3), 397–413.
- Nault, L.R., 1997. Arthropod transmission of plant viruses: a new synthesis. Ann. Entomol. Soc. Am. 90 (5), 521–541.
- Owusu, G.K., 1983. The cocoa swollen shoot disease problem in Ghana. In: Plumb, R.T., Thresh, J.M. (Eds.), Plant Virus Epidemiology. vol. 9. Blackwell Scientific, Oxford, pp. 73–83.
- Perring, M.T., Gruenhagen, N.M., Charles, A.F., 1999. Management of plant viral diseases through chemical control of insect vectors. Annu. Rev. Entomol. 44 (1), 457–481.
- Raj, S.K., Kumar, S., Snehi, S.K., Pathre, U., 2008. First report of cucumber mosaic virus on jatropha curcas in india. Plant Dis. 92 (1), 171.
- Riley, D.G., Pappu, H.R., 2000. Evaluation of tactics for management of thrips-vectored tomato spotted wilt virus in tomato. Plant Dis. 84 (8), 847–852.
- Roger, A.C.J., 2001. Developing integrated disease management strategies against non-persistently aphid-borne viruses: a model programme. Integr. Pest Manag. Rev. 6 (1), 15–46.
- Spence, N.J., 2001. Virus-vector interactions in plant virus disease transmission and epidemiology. Biotic Interactions in Plant-Pathogen Associations. pp. 15–26.
- Tang, S., Xiao, Y., Cheke, R.A., 2010. Dynamical analysis of plant disease models with cultural control strategies and economic thresholds. Math. Comput. Simul. 80 (5), 894–921.
- Thackray, D.J., Jones, R.A.C., Bwye, A.M., Coutts, B.A., 2000. Further studies on the effects of insecticides on aphid vector numbers and spread of cucumber mosaic virus in narrow-leafed lupins (lupinus angustifolius). Crop Prot. 19 (2), 121–139.
- Thresh, J.M., Owusu, G.K., 1986. The control of cocoa swollen shoot disease in ghana: an evaluation of eradication procedures. Crop Prot. 5 (1), 41–52.
- Thresh, J.M., Owusu, G.K., Boamah, A., Lockwood, G., 1988. Ghanaian cocoa varieties and swollen shoot virus. Crop Prot. 7 (4), 219–231.
- ven den Bosch, F., Jeger, M.J., Gilligan, C.A., 2007. Disease control and its selection for damaging plant virus strains in vegetatively propagated staple food crops; a theoretical assessment. Proc. R. Soc. Lond. B 11–18.
- Venturino, E., Roy, P.K., Basir, F.A., Datta, A., 2016. A model for the control of the mosaic virus disease in jatropha curcas plantations. Energy Ecol. Environ. 1 (6), 360–369.
- Waterworth, H.E., Ahmed, H., 1998. Economic losses due to plant viruses. Plant Virus Disease Control. pp. 1–13.
- Yu, H., Zhong, S., Ye, M., Chen, W., 2009. Mathematical and dynamic analysis of an ecological model with an impulsive control strategy and distributed time delay. Math. Comput. Model. 50, 1622–1635.

Litterary Magazine AJKER JODE AN Rat No. 53825 :: ICA Approved at Postal Rat No. WR ASL/127 36 Year, Rangla Nahabarsa, Special Vol., April-2019 158N 0871-5819

Price Rs. 50.00

to deliver and the second learner to the property of the party of the

UGC Journal Details

Name of the Journal Aker Jodhen

ISSN Number 18715819

e-ISSN Number

Source U.S.

Subject:

Publisher: Kokata

Country of Publication: Inda

Broad Subject Category: Ars & Humanities

Dept

Owned Prioted & Published by Basudeb Mondal from Paschim Rangamati, Rupnarayanpur, Bordwap 713386, Ph. (6341) 2532831, Prioted at Bani Art Press, 50A, Keshab Chandra Sen Street, Kolkata-9, Phone: 930899720, Email: baniartpress07/a.gmail.com, Editor: Basudeb Mondal, Mobile: 9832704825, E-mail: deshpremi.sm@gmail.com বিশ্ববিদ্যালয় মঞ্জুরি আয়োগের অনুমোদিত তালিকাভুক্ত, যার পত্রিকা তালিকা নম্বর-৪০৭৪২ । ISSN 0871-5819

রূপনারায়ণপুর পশ্চিম বর্ধমান থেকে প্রকাশিত দ্বি-মাসিক পত্রিকা

আজ(কর



৩৬ তম বর্ষ, বাংলা নববর্ষ, বিশেষ সংখ্যা বৈশাখ-১৪২৬ / এপ্রিল-২০১৯

মন যোগায় না, মন জাগায়

ISSN 0871-5819

রূপনারায়ণপুর পশ্চিম বর্ধমান থেকে প্রকাশিত দ্বি-মাসিক পত্রিকা বিশ্ববিদ্যালয় মঞ্জুরি আয়োগের অনুমোদিত তালিকাভুক্ত, যার পত্রিকা তালিকা নম্বর-৪০৭৪২

আজকের যোধন

(বর্ধমান জেলা লিটল ম্যাগাজিন সংঘের সদস্য)

৩৬ তম বর্ষ, বাংলা নববর্ষ, বিশেষ সংখ্যা বৈশাখ-১৪২৬ /এপ্রিল-২০১৯

> সম্পাদক বাসুদেব মণ্ডল

সহ-সম্পাদক কালাচাঁদ ঘোষ, রমাকান্ত মণ্ডল, নমিতা ভট্টাচার্য, সমীর প্রসাদ, সুজিত মণ্ডল Ajker Jodhan

Multi-disciplinary, Dwimasik, Refereed with Peer-Reviewed Journal 36th years, Bangla Nababarsa, Special Vol., April-2019

সহযোগিতা

প্রদীপ বন্দ্যোপাধ্যায়, উৎপলেন্দু মাল, অভিজিৎ চৌধুরী, সুব্রত হালদার, বৃন্দাবন মণ্ডল, কল্পনা মিত্র, প্রশান্ত মণ্ডল, বিশ্বনাথ চক্রবর্তী

> প্রচ্ছদ মৌমিতা প্রসাদ

> > মুদ্রক

বাণী আর্ট প্রেস, ৫০/এ, কেশবচন্দ্র সেন স্থীট, কলকাতা-১

ISSN 0871-5819 UGC SLNo. 40742

যোগাযোগ

বাসুদেব মণ্ডল

রূপনারায়ণপুর, পশ্চিম বর্ধমান-৭১৩৩৮৬

মো: ৯৮৩২৭০৪৮২৫, Email-deshpremi.sm@gmail.com

भृला : ৫०/-

আমাদের কথা

প্রতি বছরের মতো এবছরও আমরা ছয়টি সাধারণ সংখ্যা এবং চারটি বিশেষ সংখ্যা প্রকাশ করব–এই আশা ও ভরসাকে সামনে রেখা আমাদের এই বাংলা নববর্ষের বিশেষ সংখ্যাটি প্রকাশিত হল। আর আমরা আশা রাখলাম যে,—প্রতিটি সংখ্যার মত এই সংখ্যাটিও পাঠক বর্গকে মুগ্ধ করবে এবং আনন্দ প্রদান করবে।

১০ . বাংলা মঙ্গলকাব্যে লোকায়ত জীবন—একটি সমীক্ষা —ড. দেবাশিস সরদার	99
১১. শ্রীরামচন্দ্রের সমুদ্র বেদনা —দীপক সীট	b8
১২. মুখ ও মুখোশের দ্বৈতসন্তায় দয়াময়ীর অন্তর্ধন্দ —কঙ্কনু সহিস	৮৯
১৩. স্বামী বিবেকানন্দের দৃষ্টিতে ধর্ম ও বিপ্লব : একটি সমাজতান্ত্রিক বিশ্লেষণ —ফারুক আবদুল্লা	se
১৪. অভিজিৎ সেনের উপন্যাসে লোকউপাদান ও তার পুননির্মাণ —শিবপ্রসাদ গরাই ১৫. Hemanta Bala Devi : An Emancipated Woman in	225
20th Century Bengal. —Krishna Pada Pal	224
১৬. The Symbolisation of Wife as reflected in Hindu Dharmaśāstra Manusmṛti and Buddhist texts—A Comparative study —Goutam Das & Samik Mitra	250
9. Importance and status of women in Indian society (Pre-Independence period)	
-Smt. Hira Mukhopadhyay Ghosh	२०२

Hemanta Bala Devi : An Emancipated Woman in 20th Century Bengal.



Krishna Pada Pal

Ph.D research scholar Centre for women's studies, Visva-Bharati

Hemanta Bala Debi is no stranger to the readers' of Bengali literature. After the publication of Ninth volume of letters in 1964, the curiosity about the recipient of the letter was awakened by many. The words of Rabindranath's heart are profound beliefs, philosophy of life, and discussion of castetism of Hindu- Muslim relations. Politics, even the intimate thoughts of particular moments of his mind, have long been published in the pages of the longest letters. The letter of the ideology wasthirty-seven years old, mother of two, the husband, the mother- in-law, the father-in-law, the bride of one of the noble enlightened families.

Early life: Hemanta Bala Devi was born in the year 1894 at 26-Bechu Chatterjee Street, Kolkata. Her father, Brajendra Kishore Roy Chowdhury a land lord of Gouripur at Maymonsingha, and mother Ananta Bala Devi were liberal and admirer of poet Rabindranath Tagore. As a first child, she was developing very well and independently. The way the daughters of that times were celebrated in the conservative surroundings, the neighbourhood, Hemanta Bala's fact was much more than that. Seeing Hemanta Bala's written 'Nijerkatha' (Owns words), she went to Bhagalpur with her father and went on to 'dholoke'. Even, she used to taking flower in the garden with her father. Like the boys, chalking in her hand is the day of Saraswati Puja. While travelling to Madhupur with her father, gave him the bat, wicket and leg-pad to Hema. She used to play cricket with boys. At one time Bengalarir's vow, cooking spell like her free movement was as false as she was. She used to lie in the form of 'babu', acting master etc. She earned the character of modern 'Tom Boy'.

Advocacy in Hemanta Bala was a special part of her special love affair. She liked the beauty of girls in Brahma household. She used to cry bitterly to her mother, especially in the energetic spots. Natural beauty attracts her most. Grandiose Durgapuja create more question in her mind. She never realized that, how can see accept the idol as Maa Durga? So, she asked several types of questions and her mother reduke her. She used to ride palanquin at the time of Vijaya Dashami and this marginal behaviour compelled her to think as equal as her father.

From very childhood she wrote several types of poetry, songs etc. She wrote several types of essays on different idols. After a very movement when she initiated in Vaisnava Dharma, she wrote many songs of God Radhakrishna, ordered by her Srithakur and Sreema. She wrote versatile notes and journals about her religious concept, named as 'Satyabani Devi'. She wrote 'Urbashi', 'Mohila', 'Mohilamahal', 'Ghoroya', 'Golpobharati' etc. She also wrote essays, short stories with her own. It is unfortunate that, her works were in vain because more remain in rough sketch.

Before marriage she heard that Rabindranath set-up a school named 'Brahmacharya', where the wicked children became good. She started her study in Gouripur but at that time she was seven only. Her teacher was Gurudas Chakravarty. Her tyrammous work revealed her childhood and her works "Nijer Katha" (Owns voices) established her words. She wrote,—" এ শিক্ষক মহাশয়ের কাছে পড়বার সময় একটা জিনিসের দিকে দৃষ্টি পড়ে আমার পড়ার ব্যাঘাত হত বলে সেটি তিনি সরিয়ে রাখেন। পরে অনেক আকৃতি-মিনতির পর সেটি যখন আমি ফিরে পাই। পরের দিন না তার পরের দিন, এবং সম্পূর্ণ নিজের করে পাই, তারও পরে, এবং তার পরে ভেঙে দেখি, ওর রহস্যভেদ করতে পারি কিনা—তখনও বস্তুটির সুদূর রহস্য ও স্কপ্রময়তা কোথায় চলে গেছে। বস্তুটি হচ্ছে মোটা কাঁচের গোলাকৃতি একটি কাগজচাপা। তার ভিতরে লাল, সাদা, সবুজ নানা রঙের মত দ্রব্য ঘেঁষাঘেঁষি করে থাকে।"

This is not only girlhood character but also her curiosity of that time phrase.

Married Life: Hemanta Bala got married at the age of ten with Brajendrakanta, son of the land lord of Rongpur and nephew of Jagadindranath Roy, king of Nator. From her in-laws she had a distant relation with Tagore family. The relationship between Hemanta bala Devi and Rabindranath Tagore was grandfather and granddaughter. Hemanta

Bala had a troubled married life, starting from age of ten to end of her life. Married in a traditional zamindar family, her movement was restricted in the andar mahal only. The born rebel Hemanta Bala could not adjust with her husband.

At the age of fifteen years she became mother and the age of twenty she took initiation in vaishnav dharma from a sadhu, name Kishorananda. By then she was separated from her husband. For some period of time separation and again reunion continued throughout her life. From her 'teen' she was familiar with Tagore's writings but after her Guru's death Hemanta Bala became more closer to Tagore's writings and took refuge in Tagore. In her restless mental situation she read "Jogajog", "Sheser Kobita"and identified herself with the heroin Kumu of "Jogajog" (Tagore's Novel). Hemanta Bala could see a lot of resemblances with 'Kumudini'. Not only in literature but also in real life she would think of a lot of Kumudinis in our society. Even, we come to know about Hemanta Bala's liberated self in her various works and literary practices. Though, Hemanta Bala was not educated in general sense of the term, she was educated in a special sense and openness of her mind and love for literature finally made her a poet and a writer.

Came under the influence of Rabindranath Tagore: "Puranodiner Katha" (The voices of old era of Hemanta Bala) which was written by Hemanta Bala. There has she also discussed about her birth, childhood memories, marriage and marriage life, cultural activities, religious matter etc. In the second chapter, named "Rabindrasmriti" introduced us the first meeting between Rabindranath and Hemanta Bala, several events of her life. Apart from those the essay entitled "Rabindranath O Harokumari Pici Maa" disclosed the secret meeting between Rabindranath & Hemanta Bala Devi, which was very interesting and funny. In the end of this chapter, "Amar Moner Katha" (Owns Voices of Hemanta Bala) we discovered the character of Hemanta Bala, who was very open minded practical in life and free from any religious orthodoxy.

While engrossed in reading the Tagore's writings, Hemanta Bala found solace and there grew a desire in her to write letters to Tagore to get acquainted with him. Tagore was famous for replying letters of his admirers and this proved to be true in Hemanta's case also. She received reply

within a few days. Then started flow of letters from both sides. Tagore wrote 264 letters Tagore to Hemanta Bala, and may be a greater number of letters from Hemanta Bala to Tagore. Hemanta Bala was one of the four women recipients of Tagore's large number of letters. The others are Indira Devi, Ranu Adhikary, later she became Lady Ranu Mukharjee and Rani Mahalanbish. These exchange of letters between two lasted for eleven years. Starting from 1930 to 1941 the last days of Tagore. From these letters we find different sides of the myriad minded poet.

These letters were mostly on religious issues. Hemanta Bala was a staunch Hindu a devotee of vaisnava faith, believer and follower of all kinds of rituals. On the other hand, Tagore was against all ritualism. A liberal man his religion was the religion of man, a true lover of humanity. The letters between two opposite characters are interesting. Some letters are humorous, and personal in nature, some letters are related with the critics of Tagore. The first four letters of Hemanta Bala carry her pseudonym 'Jonaki' and 'Daksha Bala'. And interestingly in santiniketan these were kept in 'Pagla file'. Gradually, poet realized the potentiality of Hemanta Bala and the letters of 'Pagla file' were shifted to another file "Hemanta Bala and Rabindranath correspondence".

Hemanta Bala was neither a family member of Tagore nor a devotee in the strict sense of the term at the beginning. But, gradually through exchange of letters and meetings she came closer to Tagore. Descriptions of her meetings with Tagore show the condition of the then Hindu society. Her reminiscences of meeting with Tagore were really interesting and hilarious. From this correspondence the religious idea of Tagore becomes clear and distinct. His revolt against untouchability pomp and grandeur of Hindu worship are clearly expressed. Hemanta Bala's debate with Tagore was interesting. But more interesting is the transformation of a woman under 'Purdah' and her blooming into a flower. At the end of her life she turned to be a non-believer of any ritualistic orthodox religion. In her lonely days in the last lap of her life in Puri (Swarnachol) her only companion was Tagore's 'Geetabitan' and 'Santiniketan'. We find in her letters and appeal to poet to be her 'Guru', show her the path of realization. We know that Digambari Devi (wife of Prince Dwarakanath Thakur) was a fully devoted Vaisnava. And considering this trail we can see the influence of Vaisnava religion on Rabindranath. On the other hand, Hemanta Bala Devi is an indoctrinated Vaishnava devotee. Rabindranath Tagore was not only 'Jiban Devota' of Hemanta Bala Devi. But she was highly influenced by his idealism. She established 'Rabibortika' (a Centre for practicing literature & music) to spread Tagore idealism thought out the nation. We can see find all these aspects in their letters. Even, Hemanta Bala wants to free from all kinds socialistic burden. She was informing these own words to Rabindranath. We can see her many letters which are send to Rabindranath. One of these is,—"আপনি আশিকাদ করুন, আনি মে গগুতি নিজে বাঁধা, ঠাকুরকেও বেঁধেছি, একদিন মেন তার থেকে মৃক্ত হতে পারি,—জোর করে বাঁধন ছিড়ে নম, পাখি মেনন করে আপনা আপনি ডিম থেকে মৃক্ত হত্ত, তেমনি করে।...দাদা, আমার গগু খুবই সঙ্কীর্ণ। একমার উদ্দেশ্য নিয়ে নির্দিষ্ট কটি প্রাণী তার মধ্যে নিজেকে দান করেছে। বাহিরের কোনো কিছুর মঙ্গে যোগ রাখা তার নিষিধ্ধ।"2

We also know that the crisis time of Hemanta Bala after death of Rabindranath from their letters. She depicted the picture of her life which was full of poverty, though she was daughter and daughter-in-law of rich land lord. We came to know about her last days of life which was pathetic. Through reading their letters, the prominent feature which we can stress is the conflict of ideas of Tagore and the ideas of Hemanta Bala Devi. One that is constructed by society and other which is self-judgment of Hemanta Bala Devi that grew up within herself. We have a particular belief in an ideology that is guided by the person. For this context, each woman has an individual religious belief which is inherent in her. For this reason, she can differ herself to other. But in the patriarchal system of our society, this inherent quality of woman is considered as valueless. However, the main focus of my argument is that the creative ideas of woman are cramped by the rules and regulation that is created by patriarchy. So, we don't allow their own thoughts rather we are imposing the rules and laws that already created by our society. So, we can say that this kind of system is a very obstructive to woman's emancipation and also equally harmful to their empowerment, capability and development. Above all this subject matter focuses the point of paralysed condition of woman in society.

It is not true that the patriarchal system of our society is responsible for absence of all-round development and empowerment of woman.

Because, so many countries where development of woman had not been possible in spite of matriarchy of those country. The similar picture of woman's development does not found still in India where matriarchy is going on. So, I will discuss about this issue elaborately to my research work. Here, I am talking about the relevance of exchanging letters between Rabindranath and Hemanta Bala. Because, Hemanta Bala is a woman who belongs to the category of an ordinary woman. In this context like an ordinary woman of our society, sometimes she accepts all the barrier and restriction of societal norms. Most of the times she rejected to accept the rules and restrictions imposed upon her. Those rules became obstruction to her, she can't freely express her personal view. In this context we can differ her from other woman. She was free minded and freely expressed her opinion without any hesitation. But it is very interesting to point out that she was not radical thinker or autocratic. She was self-guided and was not orthodox free to accept the others' view and opinion. We know that there are three levels of power of women's development. Firstly, in the stage of maidenhood she acquires the potential accumulation of power. Then comes womanhood where we noticed development of their power. At the last stage they achieve the realization of motherhood and where they flourish their power. From this perspective we can judge Hemanta Bala Devi explored her through self-development among these three levels. It is very clear that Hemanta Bala Devi (1894-1976) came at the ultimate level of women's empowerment relating to societal norms and barrier religion-literature. And thus, she came to the very close proximity of Tagore.

In spite of being daughter-in-law and daughter of a land lord, she had to face many struggles in life and has to cross the hardship of life. So, as per as she can be considered the pioneer of woman emancipation. Neither she was confined within curtain system nor was she truly entrapped into familial bonding. She became bride in early childhood, was devotee in womanhood and the last stage of her life, the religious curiosity made her restless. And she began to lead her life like a nun. We can portray the picture of women's condition of the then society through her way of life. Side by side devotion in literature pursuit in music and love towards birds are the subject matter which will be another important focal point of my research. So, the main point of my research is the empowerment,

respect, the all-round development of woman which traditionally comes from the last two and half decades of centuries. Hemanta Bala Devi is pioneer of this kind of tradition.

Reference:

- 1. Robi O Jonaki, p.15.
- 2. Kobike lekha Chithi, Hemanta Bala, p.67.

Bibliogharaphy:

- Forbes, Geraldine. The New Cambridge History Of India, Women In Modern India. New Delhi: Foundation Books, 1996.
- Mazumdar, Shudha. A Pattern of Life- The Memoirs of an Indian Women. New Delhi: Monohar, 1977.
- Murshid, Ghulam. Reluctant Debutante: Response of Bengali Women to Modernisation 1849-1905. Rajshahi: Rajshahi University Press, 1982.
- 4. চক্রবর্তী, সমুদ্ধ, অন্দরে অন্তরে : উনিশ শতকে বাঙালি ভদ্রমহিলা, স্ত্রী, কলকাতা, ১৯৯৫।
- চৌধুরানী, ইন্দিরা দেবী, নারীর উক্তি, বিশ্বভারতী গ্রন্থন বিভাগ, কলকাতা, আশ্বিন, ১৩৬৩।
- চিঠিপত্র, নবম খণ্ড, বিশ্বভারতী গ্রন্থন বিভাগ, কলকাতা, বৈশাখ, ১৩৭১।
- 7. দেব, চিত্রা, ঠাকুরবাড়ির অন্দরমহল, কলকাতা, আনন্দ পাবলিশার্স প্রাঃ লিঃ, ১৩৮৭।
- 8. বন্দ্যোপাধ্যায়, দেবনাথ এবং সান্যাল জয়ন্তী, 'কবিকে লেখা চিঠি', দেবী, হেমন্তবালা, রবীন্দ্রভারতী বিশ্ববিদ্যালয়, কলকাতা, আগষ্ট, ১৯৯৯।
- 9. বাগচী, বাসন্তী, সেকালিনীর আত্মকথা, ভাষা বিন্যাস, কলকাতা, ২০০১।
- 10. বাগচী, যশোধরা, এবং সেন, অভিজিৎ, "হেম ন্তবালা দেবীর রচনা-সংকলন", দেবী, হেমন্তবালা, কলকাতা, দে'জ পাবলিশিং, কলকাতা, নভেম্বর, ১৯৯২।
- 11. ভট্টাচার্য, নরেন্দ্রনাথ, ভারতীয় ধর্মের ইতিহাস, জেনারেল, কলকাতা, ২০০০।
- 12. রায়, বিনয় ভূষণ, অভঃপূরের স্ত্রীশিক্ষা, নয়া উদ্যোগ, কলকাতা, ১৯৯৮।
- 13. সান্যাল, জয়ন্তী, কবি ও জোনাকি, এবং মুশায়েরা, কলকাতা, জানুয়ারি, ২০১২।



Contents lists available at ScienceDirect

Ecological Indicators

journal homepage: www.elsevier.com/locate/ecolind



Environmental factors as indicators of dissolved oxygen concentration and zooplankton abundance: Deep learning versus traditional regression approach



Arnab Banerjee^a, Moitreyee Chakrabarty^b, Nabyendu Rakshit^a, Amiya Ranjan Bhowmick^c, Santanu Ray^{a,*}

- a Systems Ecology & Ecological Modelling Laboratory, Department of Zoology, Visva-Bharati University, Santiniketan 731235, West Bengal, India
- ^b Post Graduate Department of Conservation Biology, Durgapur Government College, Jawahar Lal Nehru Road, Amarabati Colony, Durgapur, West Bengal 713214, India
- ^c Department of Mathematics, Institute of Chemical Technology, Nathalal Parekh Marg, Matunga, Mumbai, Maharashtra 400019, India

ARTICLE INFO

Keywords: Artificial neural network Feed forward back propagation Plankton Bakreswar reservoir West Bengal India

ABSTRACT

Presence of optimal levels of dissolved oxygen (above critical level of $4.5\,\mathrm{mg\,L^{-1}}$) and presence of zooplankton community are indicators of good water quality of an aquatic ecosystem and also of the health of the same. Reservoirs being artificially created water bodies present hybrid systems containing features of both lotic and lentic systems and thus have unique organization that are representative of both rivers and lakes. Since any reservoir is primarily a fresh water system, presence of a large array of zooplankton (diverse community structure) implies its good health and also presence of optimal dissolved oxygen levels supports sustenance of life. In this study, artificial neural network modelling approach has been utilized to predict the level of dissolved oxygen and zooplankton abundance in the Bakreswar reservoir and their variation in relation to the environmental factors. Use of neural network modelling is exceedingly capable of determining correlation among apparently non correlated environmental data and in the current study these are capable of accurately predicting the variations in the levels of dissolved oxygen as well as the abundance of zooplankton. From this study, it has been observed that chemical factors like productivity, nitrates, salinity, pH, phosphates, total dissolved solids, etc. are mostly responsible for control of dissolved oxygen and zooplankton variation at certain points of the study site (stations 1 and 3) whereas at other points (station 2) physical factors like solar radiation, humidity, etc. are more effective. These models are capable of finding the important environmental controllers of such variations and prove to be a powerful alternative to traditional approaches like multiple regression analysis.

1. Introduction

Purposefully designed artificial water bodies like dams and reservoirs create hybrid ecosystems that collectively present combined qualities of two characteristically diverse (lotic and lentic) systems (Kennedy, 1999; Soballe et al., 1992). Three different aspects of reservoirs – the physical, chemical and biological subsystems (Straškraba and Tundisi, 1999) work in unison to maintain a healthy system that serve not only the primary objective of fresh water supply to irrigational fields, but also provide other ecosystem services including drinking water supply, generation of hydroelectric power, area for stock and culture fishery, provisioning for recreational opportunities and also flood control. Thus exhaustive research should be focused on managing proper health of these aquatic resources that can implement

environmentally sound and feasibly concrete management practices (FAO, 1995; Li et al., 2010).

Quantification of ecosystem health is not something that can be easily achieved by focusing research in any one direction. In order to successfully determine the health of any ecosystem, different indicators like system indices (system robustness, resilience, organization, species distribution patterns, eco-exergy content, etc. obtained from study of trophic structure, spatial patterns of variation of biological components and influence of environmental factors on the various subsystems of any ecosystem, etc.) present various results that can be used to successfully decipher the ecosystem status – its health (Banerjee et al., 2018, 2017b; Connell, 1963; Hull et al., 2000; Jørgensen, 1986; Rakshit et al., 2017; Scharler et al., 2018; Ulanowicz, 1986; Venturino et al., 2016; Williams, 1976). A multitude of distinctive elements can be used as system health

 $\textit{E-mail addresses:} \ arnab. banerjee@visva-bharati.ac. in \ (A.\ Banerjee), \ sray@visva-bharati.ac. in \ (S.\ Ray).$

^{*} Corresponding author.

indicators including for example important chemical factor like dissolved oxygen (DO) content of the water body or biological aspect like the abundance of zooplankton in the same and so on.

Oxygen is one of the primary requirements of life without which, it would be impossible for aerobic organisms to survive. For aquatic heterotrophic organisms, dissolved oxygen (DO) is the only source of oxygen and this acts as a vital factor not only in life sustenance but also in regulating their metabolic activities and subsequent trophodynamics (Hull et al., 2008, 2000). DO is a critical variable in evaluating water quality in lakes, reservoirs or any fresh water system. Low DO concentrations of water bodies directly affect abundance of fish and other organisms thus altering ecological balance. Frequent occurrences of hypoxia due to sudden lowering of DO have caused significant reduction of fishery harvests, toxic algal blooms and loss of biotic diversity (Howarth et al., 2000; Paerl, 1988). The minimum level required is 4.8 mg L^{-1} (critical level of DO) to mark any water body as healthy (EPA, 2000; Gürel et al., 2005). Below this level, adverse effects comes into play ultimately affecting biological, ecological as well as economical processes as well (Breitburg, 2002; Nelsen et al., 1994) with disruption in their proper functioning. DO level in an aquatic system is regulated by two key processes which are - (i) production (photosynthesis by phytoplankton, aquatic macrophytes and periphyton) and (ii) consumption (respiration by aerobic communities, biological and chemical oxygen demand, organic matter mineralization etc.). Environmental (physical and chemical) factors like water pH, atmospheric and water temperature, salinity, atmospheric exchange and also hydrodynamic water column processes contribute to the maintenance of dissolved oxygen levels (Hull et al., 2008; Mandal et al., 2012; Sallam and Elsayed, 2018; Smith and Piedrahita, 1988; Tuchkovenko and Lonin, 2003). The controlling processes are summed up in the following conceptual diagram - Fig. 1.

Similarly, the presence of a healthy assemblage of zooplankton community (having diverse composition and abundance) is another suitable indicator of water quality (Karjalainen et al., 1996; Moss et al., 1997; Muylaert et al., 2006). Zooplankton in most cases occupy the second trophic level in an aquatic food web and serve as the main link of energy transfer from producers to the higher trophic level heterotrophs (Deivanai et al., 2004; Ismail and Mohd Adnan, 2016; Santos-Wisniewski et al., 2006). Zooplankton show vertical as well as horizontal distribution alongside diel migration patterns that can be attributed to several factors including solar radiation, species assemblage

and various other environmental factors as mentioned above (Cisewski et al., 2010; Dini and Carpenter, 1992; Lampert et al., 2003; Lienesch and Matthews, 2000; Vijanen et al., 2009). In addition to showing quick responses to changes in the environment, variations in community structure (relative abundance of species in a community) can be observed in response to changes in physico chemical factors also (Gannon and Stemberger, 1978). Previous reports suggest that different zooplankton groups are good indicators of eutrophication, acidification of water body as well as turbidity of lakes and reservoirs (Attayde and Bozelli, 1998; Burns and Galbraith, 2007; Pinel-Alloul et al., 1990; Sousa et al., 2008). Increased nutrient inflow can result in eutrophication of water bodies thus resulting in phytoplankton bloom. However, zooplankton communities present in the water body can act as top-down controller feeding on phytoplankton thus decreasing chlorophyll-a concentration and enhancing water transparency (Yang et al., 1998). Consequently, the study of abundance of zooplankton groups and relating this to the controlling effects of environmental factors provides much insight into organization of the aquatic system (Sehgal et al., 2013). Fig. 2 below summarizes the conceptual framework of zooplankton abundance control in an aquatic ecosystem.

Several authors have till date used various methods for the study in variations of *DO* (Mandal et al., 2009; Prasad et al., 2014; Scavia et al., 2003; Singh et al., 2009; Wu et al., 2000; Zhao et al., 2007) and species abundance in different systems using a multitude of techniques (Geraldes and Boavida, 2004; Haury et al., 1991; Lienesch and Matthews, 2000). Traditional methodologies like spatial pattern analyses of community structure and dynamic modelling of particular aspects can provide useful insights to various facets of the system concerned but often fail to correlate the large number of controlling environmental factors to the same (Chakrabarty et al., 2017; Connell, 1963; Sarkar and Pandey, 2015; Williams, 1976).

Since the proper introduction of mathematical modelling in limnology, a growth surge has been observed in the use of ecological modelling and various forms of its application (Jørgensen, 1999). Over the years, mathematical modelling has evolved considerably. Some very complex and highly evaluative modelling approaches are capable of adapting to ecosystem changes in response to forcing functions and can modify and evolve to incorporate those changes (Jørgensen and Bendoricchio, 2001). Artificial neural network (ANN) modelling approaches have gained popularity particularly during 2000–2006 along with structural dynamic models and also individual based models

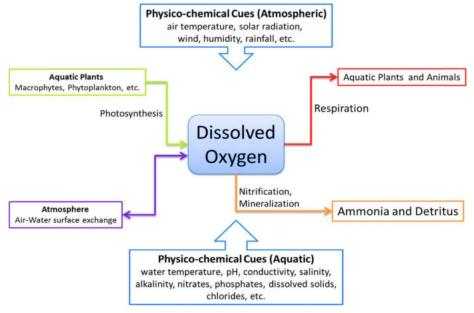


Fig. 1. Conceptual diagram of different processes maintaining the level of dissolved oxygen in the water column.

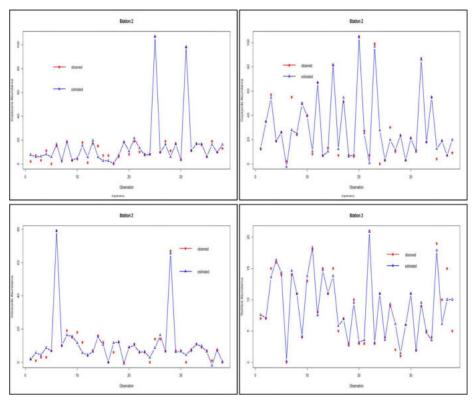


Fig. 6b. Comparisons between model outputs (blue triangle) and observed values (red star) for Zooplankton abundance of S2. The plots represent (clockwise from top left) Cladocera, Copepoda, Rotifera and Ostracoda abundance respectively with the X-axis showing the number of observations and Y-axis shows zooplankton count. (For interpretation of the references to colour in this figure legend, the reader is referred to the web version of this article.)

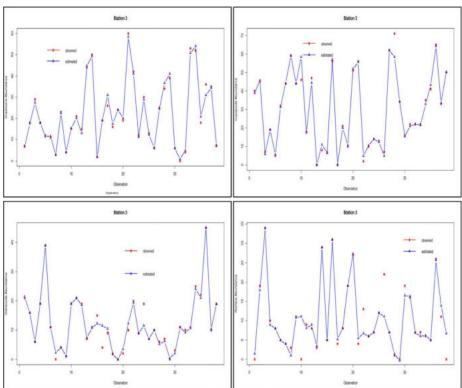


Fig. 6c. Comparisons between model outputs (blue triangle) and observed values (red star) for Zooplankton abundance of S3. The plots represent (clockwise from top left) Cladocera, Copepoda, Rotifera and Ostracoda abundance respectively with the X-axis showing the number of observations and Y-axis shows zooplankton count. (For interpretation of the references to colour in this figure legend, the reader is referred to the web version of this article.)

the variation in ranking of each independent (predictor) factor in the control of DO and zooplankton. The most important factors are found to be productivity, biological oxygen demand, phosphates, nitrates, salinity, pH etc. thus implying a chemical control of the reservoirs water quality and these observations are in agreement with previous observations as well (Banerjee et al., 2015; Chakrabarty et al., 2017; Hujare, 2008; Tarkan, 2010).

S1 and S3 are situated further away from the reservoir dam and the water level here faces lowering during warm summer time and subsequently increases in the monsoon (Banerjee et al., 2015). This leads to an increased presence of turbidity and also increased concentration of different chemical attributes like Nit-N, TDS, S_{AL} , Phos-P etc. following increased evaporation of water in the dry seasons and shallow water depth in these two stations (Hujare, 2008; Medudhula and Samatha,

- modeling of water quality data. Anal. Chim. Acta 584, 385–396. https://doi.org/10.1016/j.aca.2006.11.038.
- Smith, D.W., Piedrahita, R.H., 1988. The relation between phytoplankton and dissolved oxygen in fish ponds. Aquaculture 68, 249–265. https://doi.org/10.1016/0044-8486(88)90357-2.
- Smith, M., 1993. Neural Networks for Statistical Modelling, first ed. Thomson Learning.
 Soballe, D.M., Kimmel, B.L., Kennedy, R.H., Gaugush, R.F., 1992. Reservoirs. Biodivers.
 Southeast. United States Aquat. Communities. Wiley, pp. 421–476.
- Sousa, W., Attayde, J.L., Rocha, E.D.S., Eskinazi-Sant'Anna, E.M., 2008. The response of zooplankton assemblages to variations in the water quality of four man-made lakes in semi-arid northeastern Brazil. J. Plankton Res. 30, 699–708. https://doi.org/10. 1093/plankt/fbn032.
- Soyupak, Ś., Karaer, F., Gurbuz, H., Kivrak, E., Sentürk, E., Yazici, A., 2003. A neural network-based approach for calculating dissolved oxygen profiles in reservoirs. Neural Comput. Appl. 12, 166–172. https://doi.org/10.1007/s00521-003-0378-8.
- Straškraba, M., 2001. Natural control mechanisms in models of aquatic ecosystems. Ecol. Model 140, 195–205. https://doi.org/10.1016/S0304-3800(01)00338-6
- Model. 140, 195–205. https://doi.org/10.1016/S0304-3800(01)00338-6.
 Straškraba, M., Tundisi, J.G., 1999. Theoretical Reservoir Ecology and its Applications.
 International Lake Environment Committee, Backhuys Publishers, Leiden.
- Sundaray, S.K., Panda, U.C., Nayak, B.B., Bhatta, D., 2006. Multivariate statistical techniques for the evaluation of spatial and temporal variations in water quality of the Mahanadi river–estuarine system (India) a case study. Environ. Geochem. Health 28, 317–330. https://doi.org/10.1007/s10653-005-9001-5.
- Tarkan, A.S., 2010. Effects of streams on drinkable water reservoir: an assessment of water quality, physical habitat and some biological features of the streams. J. Fish. 4, 8–19. https://doi.org/10.3153/jfscom.2010002.
- Torras, M., Boyce, J.K., 1998. Income, inequality, and pollution: a reassessment of the environmental Kuznets curve. Ecol. Econ. 25, 147–160. https://doi.org/10.1016/ S0921-8009(97)00177-8.
- Tsuzuki, Y., 2008. Relationships between water pollutant discharges per capita (PDCs) and indicators of economic level, water supply and sanitation in developing countries. Ecol. Econ. 68, 273–287. https://doi.org/10.1016/j.ecolecon.2008.03.005.
- Tu, J.V., 1996. Advantages and disadvantages of using artificial neural networks versus

- logistic regression for predicting medical outcomes. J. Clin. Epidemiol. 49, $1225\hbox{--}1231.~https://doi.org/10.1016/S0895-4356(96)00002-9.$
- Tuchkovenko, Y.S., Lonin, S.A., 2003. Mathematical model of the oxygen regime of Cartagena Bay. Ecol. Model. 165, 91–106. https://doi.org/10.1016/S0304-3800(03) 00064-4
- Ulanowicz, R.E., 1986. Growth and Development: Ecosystems Phenomenology. Springer Science & Business Media, New York, USA.
- Venturino, E., Roy, P.K., Al Basir, F., Datta, A., 2016. A model for the control of the mosaic virus disease in Jatropha curcas plantations. Energy Ecol. Environ. 1, 360–369
- Vijanen, M., Holopainen, A.-L., Rahkola-Sorsa, M., Avinsky, V., Ruuska, M., Leppänen, S., Rasmus, K., Voutilainen, A., 2009. Temporal and spatial heterogeneity of pelagic plankton in Lake Pyhäselkä, Finland. Boreal Environ. Res. 14, 903–913.
- Wen, X., Fang, J., Diao, M., Zhang, C., 2013. Artificial neural network modeling of dissolved oxygen in the Heihe River, Northwestern China. Environ. Monit. Assess. 185, 4361–4371. https://doi.org/10.1007/s10661-012-2874-8.
- Who, W.H.O., 2004. Guidelines for Drinking-water Quality: Recommendations. World Health Organization.
- Williams, W.T., 1976. Pattern Analysis in Agricultural Science.
- Wilson, H., Recknagel, F., 2001. Towards a generic artificial neural network model for dynamic predictions of algal abundance in freshwater lakes. Ecol. Model. 146, 69–84. https://doi.org/10.1016/S0304-3800(01)00297-6.
- Wu, H.-J., Lin, Z.-Y., Gao, S.-L., 2000. The application of artificial neural networks in the resources and environment. Resour. Environ. Yangtze Basin 9, 241–246.
- Yang, Y.F., Huang, X.F., Liu, J.K., 1998. Long-term changes in crustacean zooplankton and water quality in a shallow, eutrophic Chinese lake densely stocked with fish. Hydrobiologia 391, 195–203.
- Zhang, J., 2012. The impact of water quality on health: Evidence from the drinking water infrastructure program in rural China. J. Health Econ. 31, 122–134. https://doi.org/ 10.1016/j.jhealeco.2011.08.008.
- Zhao, Y., Nan, J., Cui, F., Guo, L., 2007. Water quality forecast through application of BP neural network at Yuqiao reservoir. J. Zhejiang Univ. A 8, 1482–1487. https://doi. org/10.1631/jzus.2007.A1482.



Contents lists available at ScienceDirect

Ecological Indicators

journal homepage: www.elsevier.com/locate/ecolind



An approach towards quantification of ecosystem trophic status and health through ecological network analysis applied in Hooghly-Matla estuarine system, India



Joyita Mukherjee^{a,d,1}, Samya Karan^b, Moitreyee Chakrabarty^c, Arnab Banerjee^a, Nabyendu Rakshit^a, Santanu Ray^{a,*}

- ^a Systems Ecology & Ecological Modelling Laboratory, Department of Zoology, Visva-Bharati University, Santiniketan 731235, India
- ^b Department of Environmental Science, Vidyasagar University, West Bengal, India
- ^c Department of Conservation Biology, Durgapur Govt. College, West Bengal, India
- ^d Department of Zoology, K.C. College, Hetampur, Birbhum, West Bengal, India

ARTICLE INFO

Keywords: Static model Ecopath Mangrove Food web Exergy

ABSTRACT

The structure and function of food web of Hooghly-Matla estuarine system (HMES) including Sundarban mangroves is studied to assess the health of the system. HMES, provides shelter and make a home to many economically important shell and fin fishes. This estuary is exposed to various threats such as increasing salinity. deterioration of soil fertility and productivity, pollution and loss of biodiversity. Ecological network analysis (ENA) is applied for the HMES to model the trophic flows in 22 ecological compartments using Ecopath (a software for network analysis), integrating ecological data for the 2013–2015. ENA is performed, including a set of indices, keystoneness and trophic spectrum analysis to describe the contribution of the 22 groups to the HMES functioning. Results show that 22 compartments of the HMES including primary producers (trophic level TL 1) to the top consumers (elasmobranch, TL 3.5), the ecotrophic efficiency ranges from 0.016 to 0.989. Small demersal fishes, prawns, shrimps and crabs are the most exploited groups of this ecosystem. Herbivory and detritivory ratio is 1:1 indicating relative absence of top predators and low maturation level. Maturity of the system, organization, relative order and disorder within the system, diversity of flow of material among compartments and overhead of the system has been assessed. Biomass over Total system throughput ratio (TB/TST), Total primary production over total respiration ratio (TPP/TR), Total primary production over biomass (TPP/TB) and system omnivory index (SOI) indicate the moderate maturity level of the system. The HMES trophic network has a moderate recycling level (FCI = 12.99%), a high total system throughput (TST = 22976.03 tonnes km⁻² yr⁻¹) and a low ascendency (A = 25799 tonnes km⁻² yr⁻¹), but a relatively low connectance (CI = 0.27), high internal relative ascendency (A = 29.6%) and a high omnivory index (OI = 0.203), indicating that this estuary is immature but relatively organized and complex, with strong production. HMES has some unique features in comparison to similar functioning geographically close estuaries or estuaries with similar environmental characteristics. System robustness and exergy are also estimated to assess ecosystem health and compared with other tropical systems. From a holistic point of view, present study conveys fundamental information and categorizes the status of the system.

1. Introduction

Estuaries along with its vast biodiversity support extensive fisheries causing disproportionately high economic values (Blaber et al., 2000) and most extensively modified and threatened ecosystems on earth (Costanza et al., 1997; Blaber et al., 2000). Estuarine system endows

with abundant food supply for organisms of different trophic levels (Schelske and Odum, 1962; Teal, 1962; Odum, 1968; Nixon, 1980) and refuge from predation for juveniles of several fish and invertebrate species (Robertson and Blaber, 1993; Paterson and Whitfield, 2000). Estuaries serve as important sites for fish, both as nursery and reproduction grounds and also migration routes. Functioning of estuaries

^{*} Corresponding author.

E-mail addresses: joyita.mukherjee@visva-bharati.ac.in (J. Mukherjee), sray@visva-bharati.ac.in (S. Ray).

¹ JM has done the work during her postdoctoral research at Systems Ecology & Ecological Modelling Laboratory.

J. Mukherjee et al. Ecological Indicators 100 (2019) 55-68

engrosses complex interactions among the components of the ecosystem. The estimation of material or energy flow through diverse compartments of the system and efficiency of energy assimilation, transfer and dissipation provides an essential insight to reveal the structure and function of the system (Baird and Ulauowicz, 1993). Application of thermodynamic and network oriented indicators to coastal systems could have a powerful tool to assess ecosystem health and maturity (Vassallo et al., 2006). This study attempts to summarize and integrate existing trophic structure and to depict a larger picture of interactions among biological components and their functions in the ecosystem using a mass-balanced model of HMES.

Stability of the estuarine system comes from the availability of resources for its components and trophic interactions among these components (Polis and Strong, 1996). Thus, information on material flow and trophic structure are fundamental for the understanding of the persistence of these communities through time (Polis, 1994; Polis and Strong, 1996). A good number of detailed food web studies have been done for lakes (Chea et al., 2016; Vander Zanden and Vadeboncoeur, 2002), rivers (Jepsen and Winemiller, 2002) and even large open ocean areas (Davenport and Bax, 2002; Sherwood and Rose, 2005) and also in estuaries (Lobry et al., 2008; Scharler and Baird, 2005; Baird et al., 2004a; Wolff et al., 2000). Generally, estuaries are in stressed condition due to anthropogenic activities (Diaz and Rosenberg, 2008; Blaber et al., 2000). There is still scope in detailing relationships between species and among the estuarine community specially, in tropics as a whole. Inspite of prevalent estuarine systems in tropics, there are only few of studies food web including network analysis (Patricio et al., 2004; Scharler and Baird, 2005; Mohamed et al., 2005). Under this circumstance, we study one important tropical estuarine system emphasizing on the system health. Health of an ecosystem is related to its fundamental attributes, functioning, maturity and stability. These factors are dependent on the complexity of the system which, in turn, dependent on the trophic interactions of the food web.

ENA, a cluster of algorithms, with holistic approach towards ecosystem analysis to unravel several system properties is described in detail by Ulanowicz (1986, 2004), Wulff and Ulanowicz (1989) and Kay et al. (1989). Several studies have been carried out exploring various aspects of ecosystem functioning using ENA; such as, trophic models of the exploited benthic ecosystem (Ortiz and Wolff, 2002), evaluation of environmental and anthropogenic stress and use of these indices for ecosystem health management (Tecchio et al., 2015), trophic structure, function, efficiency and productivity among ecosystem types (Blomberg and Montagna, 2014), impact of the top predators of the system (Lercari et al., 2015), species relationships by energy transfers, trophic fluxes, and assimilation efficiency (de Mutsert et al., 2012), effect of stress on the structure and functioning of food web (Baeta et al., 2009), general status and development trends (Duan et al., 2009), assessment of nutrient supply and habitat structure (Scharler and Baird, 2005; Baird et al., 2004b) etc. Ecopath model using ENA was first applied by Christensen and Pauly (1992) to evaluate the maturity among 41 aquatic ecosystems through 31 attribute parameters provided by the statistics analysis. Ecopath is steady-state trophic model which evokes transfer of material or energy within the components of ecosystems (Brey, 2012).

The tidal freshwater areas of estuaries have received little attention in ecological research although they are often heavily stressed by environmental impacts. Significant degradation and loss of coastal wetlands have been observed due to the establishment of increasing human populations near lagoons, gulfs and bays (Entsua-Mensah, 2002; Ibe and Sherman, 2002; Scheren et al., 2002; Wolanski et al., 2004). The Sundarbans, the lush mangrove vegetation between India and Bangladesh, is a unique ecosystem with high biodiversity including the HMES which is one of the most important estuarine systems in south-east Asia. HMES has been declared as World Heritage Site by UNESCO in 1985 and in 1989, a Biosphere Reserve in India which carry out a variety of ecosystem services. Litterfall of mangroves supplies the detritus,

nutrients and regulates the productivity and is the home for many economically important shell and fin fishes. Research on HMES have focused on the biogeochemical cycles (nitrogen and carbon), carbon flux, phytoplankton assemblage, water quality assessment and mangrove litterfall dynamics and fish faunal assemblage (Mukherjee et al., 2013; Roshith et al., 2013; Roy et al., 2012; Hossain et al., 2012; Dutta et al., 2012; Choudhury and Pal, 2011; Mukhopadhyay et al., 2006; Ray and Straskraba, 2001). Few works describing partly or whole estuarine area explaining the present condition of the system have been done (Ray et al., 2000; Ray, 2008; Ullah et al., 2012). Fishery in this area is at a stake due to over exploitation, the catch per unit effort (CPUE) and overall system health is declining as an invariable outcome (Dutta et al., 2016; Rakshit et al., 2017). Major ecological problems in this area are increasing soil and water salinity, subsequent deterioration of soil fertility and productivity, pollution of soil and water ecosystem and loss of biodiversity. Human society interaction with environment is intense and natural resource consumption to the extent of overexploitation is quite common here. Huge discharges of untreated domestic and industrial effluents, from nearby industries are the major cause of water pollution at this site. Alterations to and removal of mangrove vegetation over time has become another threat. This environmentally and economically important area can step towards an uncertain future if proper solutions are not taken into consideration. Therefore, the objective of this study are (1) construct a steady-state trophic model of HMES to reveal the trophic interactions among the compartments within this system through ENA, (2) analyze the ecosystem maturity and trophic functioning using an ecosystem characterization index resulting from network analysis, (3) to assess the health of this ecosystem.

2. Method

2.1. Study site

The HMES, the first deltaic offshoot of the Ganges lies approximately between 21°31′–23°20′ N and 87°45′–88°45′ E. This tropical coastal estuary with its lush mangroves is shared between two countries – India and Bangladesh. The Indian part of HMES is shown in Fig. 1. The area considered for the study is from Diamond harbour to the coastal areas of Bay of Bengal along coastline of West Bengal state of India. Data on fish catch has been collected from fishing stations of Diamond harbor, Kakdwip, Namkhana, Bokkhali, Frasergunj.

2.2. Overview of ecopath model

A potential key to understand ecological complexity is to apply ecosystem approach which considers all species in the system, the food web along with all flows and processes. The static modelling approach has been considered using Ecopath as a tool to understand the food web of the system, taking important functional groups from each of the trophic level. Static modelling approaches employ a series of linear equations to estimate values of all flows taking place in a system, which can then be analyzed with ENA indices. Ecopath is modelling software which captures a static mass balanced snapshot of the whole system (Christensen and Pauly, 1993; Christensen et al., 2005). The algorithm of Ecopath is based on parameterization of the two master equations known as:

- Production = catch + predation + net migration + biomass accumulation + other mortality;
- (2) Consumption = production + respiration + unassimilated food,

It can be simplified and expressed as follows (Christensen et al., 2005):

Table 3System attributes and important ratios of HMES.

Parameters	Value	Unit
Sum of all consumption	9468.333	t/km²/yr
Sum of all exports	1346.267	t/km²/yr
Sum of all respiratory flows	6032.349	t/km²/yr
Sum of all flows into detritus	6129.079	t/km²/yr
Total system throughput	22976.03	t/km²/yr
Sum of all production	10702.32	t/km²/yr
Mean trophic level of the catch	2.347	
Calculated total net primary production	9160	t/km²/yr
Total primary production/total respiration	1.51848	
Net system production	3127.651	t/km ² /yr
Total primary production/total biomass	28.28844	
Total biomass/total throughput	0.01409326	/year
Total biomass (excluding detritus)	323.8072	t/km ²
Throughput cycled (excluding detritus)	759.41	t/km ² /yr
Predatory cycling index	7.09	% of throughput without
		detritus
Throughput cycled (including detritus)	2984.02	t/km²/year
Finn's cycling index	12.99	% of total throughput
Finn's mean path length	3.114	
Ascendency	25799.0	flowbits
Overhead	61478.3	flowbits
Developmental capacity	87277.2	flowbits
Average mutual information	1.123	
Shanon's diversity index	3.799	

pedigree routine for the EwE model. The current model has a pedigree index of 0.567 with a measure of fit 3.0 which shows that the model is reliable with a high level of confidence.

3.3. Ecosystem properties and ENA indices

The statistics routine of Ecopath and flow indices list all the ecosystem attributes (Christensen et al., 2005; Lindeman, 1942; Ulanowicz, 1986) for the HMES in Table 3. The total system throughput of the estuarine ecosystem has reached $22,976.03\,\mathrm{t\,km^{-2}\,y^{-1}}$, of which 41.20% derived from consumption, 5.85% from exports and 26.25% from respiration with 26.67% eventually flowing into detritus. The values of ascendancy and overhead are 29.6% and 70.4% respectively for HMES (Table 3).

3.4. Ecosystem health assessment

3.4.1. Robustness

For HMES, the robustness curve demonstrates that the robustness value for the system is near the apex ("window of vitality", Ulanowicz et al., 2009) if we compare that with the hypothetical curve.

3.4.2. Exergy

Table 5 (see appendix) lists the relative β values for different organisms proposed by Jørgensen (1997). It is applied to calculate the exergy of the system. Using the β values listed in Table 5 and the tonnes km⁻² biomass in Table 2 following exergy of the each compartment of the system is obtained expressed as g detritus equivalents m⁻² (Appendix 1, Table 5). Total exergy of the system is 20192.16315 gm detritus equivalents m⁻² and specific exergy is 58.05563783.

4. Discussion

4.1. HMES trophic structure

Salient features of ecosystem such as maturity, organization, fundamental processes involved with material and energy transfer can be determined by static modelling of a system using Ecopath as a tool. In the current study, data obtained from published literature with models having similar consumer organisms (Mustafa, 2003; Ullah et al., 2012;

Vivekanandan et al., 2003; Mohamed and Zacharia, 2009) and also from direct field observations. Pedigree index and the associated 't' measurement reveals the uncertainty of the data used for the model and the results are quite acceptable when compared to the pedigree value of other Ecopath models. Additionally, the model also makes out the importance to bridge in data gaps and highlights the requirement to progress knowledge about specific parts of the system. For instance, the microbial and microphytobenthos compartments, which could be imperative for the trophic structure and symbolize high biomass (Abarca-Arenas and Ulanowicz, 2002; Rybarczyk et al., 2003), are not measured in the model. In spite of the problem of merging bacteria with detritus, bacteria is allocated to the detritus compartment here, as suggested by Christensen and Pauly (1992) and practiced by numerous authors.

All the eleven fish groups in HMES having the total biomass 50.94 tonnes km⁻² y⁻¹ and shows EE values towards the higher range (> 0.5). Five fish groups have trophic level higher than 3. High predation pressure of the top predators poses a high exploitation rate to the middle trophic layer, such as zooplankton, prawns, benthic herbivore having EE values 0.951, 0.95, 0.814 respectively. This highly exploited middle layer gives less grazing pressure to the primary producers level as evident from low EE values of this level. This exerts top down effect in the system. The high exploitation of fish groups due to fishing pressure in this region because of high market value of this resource and this region serves as one of the most economically important export stations in south-east Asia. Though mangroves have the largest individual biomass among all the other components of the estuarine trophic structure, is not utilized in efficient manner by the consumers as evident from EE values. It may be due to the difficulty of successful utilization of live individuals (Christensen et al., 2005). It might also be an indication of non-availability of their predators in the ecosystem or in the model. Though crabs feed on the fallen leaves of the mangroves and the dead and decayoing parts mainly contribute to the detritus pool of the system (Mukherjee et al., 2013). EE value implies low exploitation of some fish groups (small demersal, medium demersal) which belong to the higher trophic levels. This may be due to the fact that export of these groups (via fishing) is not beneficial to the fishermen and is thus unusual.

High predation pressure of top predators (mostly by many fish groups) exerts on middle trophic groups. Due to top-down effects the biomass of these middle groups decrease and in turn the biomass of primary groups (lower trophic levels) increase. However, external pressure such as overfishing on top predators balances this condition and maintains the normal functioning of this system.

In present study, it is specified that both gazing pathway as well as detrital pathway are almost equally important in this estuary (consider the similar EE values for primary producers (except mangroves) and the detritus group). This fact is to some extent contradictory to most available literature where the detrital pathway is of higher importance (Fig. 3). But the transfer efficiencies (TE) varied greatly between the successive trophic levels. The initial values of TEs increase from TL-II to TL-III, towards the higher trophic levels. The TE between trophic level 1 (TL-I) and trophic level 2 (TL-II) of ecosystems is higher whereas, much food is available for TL-III. TE from primary producers is 8.8% whereas from detritus is 8.6%. TE put forward an example of low herbivore transfer efficiencies, higher efficiencies on trophic level 3 and lower efficiencies at the higher levels. Most of the production may not be originated from phytoplankton but also from the mangroves whose energy is only available to its consumer after decaying into detritus (Patrício and Marques, 2006). This kind of TE has already been seen in different systems (Christensen and Pauly, 1992; Baird and Ulanowicz, 1989). The mean transfer efficiency among different trophic levels of the ecosystem is 8.6% in our study, slightly lower than the 10% proposed by Lindeman (1942), but lying within the acceptable range of EE values reported in the published literature (Libralato et al., 2008; Pauly and Christensen, 1995). Among all groups of HMES, the maximum primary production is required by medium benthopelagic fish, followed

- Paine, R.T., 1969. A note on trophic complexity and community stability. Am. Naturalist 103 (929), 91-93.
- Palomares, M.L.D., Pauly, D., 1998. Predicting food consumption of fish populations as functions of mortality, food type, morphometrics, temperature and salinity. Mar. Freshw. Res. 49 (5), 447-453.
- Paterson, A.W., Whitfield, A.K., 2000. Do shallow-water habitats function as refugia for juvenile fishes? Estuar. Coast. Shelf Sci. 51 (3), 359-364.
- Patrício, J., Marques, J.C., 2006. Mass balanced models of the food web in three areas along a gradient of eutrophication symptoms in the south arm of the Mondego estuary (Portugal). Ecol. Modell. 197 (1), 21–34.
- Patricio, J., Ulanowicz, R., Pardal, M.A., Marques, J.C., 2004. Ascendency as an ecological indicator: a case study of estuarine pulse eutrophication. Estuarine, Coastal Shelf Sci. 60 (1), 23-35.
- Patten, B.C., 1995. Network integration of ecological extremal principles: exergy, emergy, power, ascendency, and indirect effects. Ecol. Modell. 79 (1-3), 75-84
- Pauly, D., 1980. On the interrelationships between natural mortality, growth parameters, and mean environmental temperature in 175 fish stocks. J. Conseil 39 (2), 175–192.
- Pauly, D., Christensen, V., 1995. Primary production required to sustain global fisheries. Nature 374 (6519), 255.
- Pauly, D., Christensen, V., Walters, C., 2000. Ecopath, Ecosim, and Ecospace as tools for evaluating ecosystem impact of fisheries. ICES J. Mar. Sci.: J. Conseil 57 (3), 697-706
- Pauly, D., Christensen, V., Dalsgaard, J., Froese, R., Torres, F., 1998. Fishing downmarine food webs. Science (80-.) 279, 860–863.
- Pérez-España, H., Arreguin-Sánchez, F., 1999. A measure of ecosystem maturity. Ecol. Modell. 199, 79-85.
- Piet, G.J., 1998. Impact of environmental perturbation on a tropical fish community. Can. J. Fish. Aquat. Sci. 55, 1842-1853.
- Polis, G.A., 1994. Food webs, trophic cascades and community structure. Austral Ecol. 19 (2), 121-136.
- Polis, G.A., Strong, D.R., 1996. Food web complexity and community dynamics. Am. Naturalist 147 (5), 813-846.
- Power, M.E., Tilman, D., Estes, J.A., Menge, B.A., Bond, W.J., Mills, L.S., Paine, R.T., 1996. Challenges in the quest for keystones. BioScience 46 (8), 609–620.
- Rakshit, N., Banerjee, A., Mukherjee, J., Chakrabarty, M., Borrett, S.R., Ray, S., 2017. Comparative study of food webs from two different time periods of Hooghly Matla estuarine system, India through network analysis. Ecol. Modell. 356, 25–37.
- Ray, S., 2006. Extremal principles with special emphasis on Exergy and Ascendency the
- modern approach in theoretical ecology. J. Biol. Syst. 14, 255–273.
 Ray, S., 2008. Comparative study of virgin and reclaimed islands of Sundarban mangrove ecosystem through network analysis. Ecol. Modell. 215 (1), 207–216.
- Ray, S., Berec, L., Straskraba, M., Jørgensen, S.E., 2001. Optimization of exergy and implications of body sizes of phytoplankton and zooplankton in an aquatic ecosystem model. Ecol. Modell. 140 (3), 219–234.
- Ray, S., Straskraba, M., 2001. The impact of detritivorous fishes on a mangrove estuarine system. Ecol. Modell. 140, 207–218.
 Ray, S., Ulanowicz, R.E., Majee, N.C., Roy, A.B., 2000. Network analysis of a benthic food
- web model of a partly reclaimed island in the Sundarban mangrove ecosystem, India. J. Biol. Syst. 8 (03), 263-278.
- Robertson, A.I., Blaber, S.J.M., 1993. Plankton, epibenthos and fish communities. Tropical Mangrove Ecosyst. 173–224.
- Roshith, C.M., Sharma, A.P., Manna, R.K., Satpathy, B.B., Bhaumik, U., 2013. Ichthyofaunal diversity, assemblage structure and seasonal dynamics in the freshwater tidal stretch of Hooghly estuary along the Gangetic delta. Aquatic Ecosyst. Health Manage. 16 (4), 445-453.
- Roy, M., Ray, S., Ghosh, P.B., 2012. Modelling of impact of detritus on detritivorous food chain of Sundarban mangrove ecosystem, India. Procedia Environ. Sci. 13, 377–390. Rybarczyk, H., Elkaim, B., 2003. An analysis of the trophic network of a macrotidal es-
- tuary: the Seine Estuary (Eastern Channel, Normandy, France). Estuar. Coast Shelf Sci. 58 (4), 775-791.
- Rybarczyk, H., Elkaim, B., Ochs, L., Loquet, N., 2003. Analysis of the trophic network of a macrotidal ecosystem: the Bay of Somme (Eastern Channel). Estuar. Coast. Shelf Sci. 58 (3), 405-421.
- Scharler, U.M., Baird, D., 2005. A comparison of selected ecosystem attributes of three South African estuaries with different freshwater inflow regimes using network analysis. J. Mar. Syst. 56, 283-308.
- Scharler, U.M., Fath, B.D., 2009. Comparing network analysis methodologies for consumer-resource relations at species and ecosystems scales. Ecol. Modell. 220 (22), 3210-3218.
- Schelske, C.L., Odum, E.P., 1962. Mechanisms maintaining high productivity in Georgia estuaries, 75-80.
- Scheren, P.A., Ibe, A.C., Janssen, F.J., Lemmens, A.M., 2002. Environmental pollution in
- the Gulf of Guinea–a regional approach. Mar. Pollut. Bull. 44 (7), 633–641. Selleslagh, J., Amara, R., 2008. Environmental factors structuring fish composition and assemblages in a small macrotidal estuary (eastern English Channel). Estuar. Coast. Shelf Sci. 79, 507-517.
- Selleslagh, J., Lobry, J., Amara, R., Brylinski, J.M., Boët, P., 2012. Trophic functioning of coastal ecosystems along an anthropogenic pressure gradient: a French case study with emphasis on a small and low impacted estuary. Estuar. Coast. Shelf Sci. 112,

- Sherwood, G.D., Rose, G.A., 2005. Stable isotope analysis of some representative fish and invertebrates of the Newfoundland and Labrador continental shelf food web. Estuar. Coast. Shelf Sci. 63 (4), 537-549.
- Sinha, M., 2004. Farakka barrage and its impact on the hydrology and fishery of Hooghly estuary. In: The Ganges Water Diversion: Environmental Effects and Implications Springer, pp. 103-124.
- Srinath, M., Kuriakose, S., Ammini, P.L., Prasad, C.J., Ramani, K., Beena, M.R., 2006. Marine fish landings in India 1985–2004. C. Spec. Publ. 89, 1–161.
- Teal, J.M., 1962. Energy flow in the salt marsh ecosystem of Georgia. Ecology 43 (4),
- Tecchio, S., Rius, A.T., Dauvin, J.C., Lobry, J., Lassalle, G., Morin, J., Bacq, N., Cachera, M., Chaalali, A., Villanueva, M.C., Niquil, N., 2015. The mosaic of habitats of the Seine estuary: insights from food-web modelling and network analysis. Ecol. Modell. 312, 91-101.
- Ulanowicz, R.E., 1986. Growth and Development: Ecosystems Phenomenology. Springer Verlag, New York, USA.
- Ulanowicz, R.E., 1995. Utricularia's secret: the advantage of positive feedback in oligotrophic environments. Ecol. Modell. 79 (1-3), 49-57
- Ulanowicz, R.E., 2004. Quantitative methods for ecological network analysis. Comput. Biol. Chem. 28, 321-339.
- Ulanowicz, R.E., 2009b. Increasing entropy: heat death or perpetual harmonies? Int. J. Des. Nat. Ecodyn. 42, 83-96.
- Ulanowicz, R.E., 2009a. The dual nature of ecosystem dynamics. Ecol. Modell. 220, 1886-1892.
- Ulanowicz, R.E., Goerner, S.J., Lietaer, B., Gomez, R., 2009. Quantifying sustainability: resilience, efficiency and the return of information theory. Ecol. Complexity 6 (1),
- Ulanowicz, R.E., Kay, J.J., 1991. A package for the analysis of ecosystem flow networks. Environ. Software 6 (3), 131-142.
- Ulanowicz, R.E., Norden, J.S., 1990. Symmetrical overhead in flow networks. Int. J. Syst.
- Sci. 21 (2), 429–437.
 Ulanowicz, R.E., Puccia, C.J., 1990. Mixed trophic impacts in ecosystems. Coenoses 7–16.
 Ullah, M.H., Rashed-Un-Nabi, M., Al-Mamun, M.A., 2012. Trophic model of the coastal ecosystem of the Bay of Bengal using mass balance Ecopath model. Ecol. Modell. 225, 82-94
- Vander Zanden, M.J., Vadeboncoeur, Y., 2002. Fishes as integrators of benthic and pelagic food webs in lakes. Ecology 83 (8), 2152-2161.
- Vasconcellos, M., Mackinson, S., Sloman, K., Pauly, D., 1997. The stability of trophic mass-balance model of marine ecosystems: a comparative analysis. Ecol. Modell. 100, 125-134.
- Vassallo, P., Fabiano, M., Vezzulli, L., Sandulli, R., Marques, J.C., Jørgensen, S.E., 2006. Assessing the health of coastal marine ecosystems: a holistic approach based on sediment micro and meio-benthic measures. Ecol. Indic. 6 (3), 525–542.
- Vega-Cendejas, M.E., Arreguin-Sánchez, F., 2001. Energy fluxes in a mangrove ecosystem from a coastal lagoon in Yucatan Peninsula, Mexico. Ecol. Modell. 137 (2), 119–133. Villanueva, M.C., Ouedraogo, M., Moreau, J., 2006. Trophic relationships in the recently
- impounded Bagre reservoir in Burkina Faso. Ecol. Model. 191, 243–259 Vivekanandan, E., Srinath, M., Pillai, V.N., Immanuel, S., Kurup, K.N., 2003. Trophic model of the coastal fisheries ecosystem of the southwest coast of India, pp. 281-298. In: Silvestre, G., Garces, L., Stobutzki, I., Ahmed, M., Valmonte-Santos, R.A., Luna, C., Lachica-Aliño, L., Munro, P., Christensen, V., Pauly, D., (Eds.) Assessment, Management and Future Directions for Coastal Fisheries in Asian Countries
- Walters, C.J., Christensen, V., Martell, S.J., Kitchell, J.F., 2005. Possible ecosystemimpacts of applying MSY policies from single-species assessment. ICES. J. Mar. Sci. J. du Cons. 62, 558-568.

WorldFish Center Conference Proceedings 67, 1 120 p.

- Watters, G.M., Olson, R.J., Francis, R.C., Fiedler, P.C., Polovina, J.J., Reilly, S.B., Aydin, K.Y., Boggs, C.H., Essington, T.E., Walters, C.J., Kitchell, J.F., 2003. Physicalforcing and the dynamics of the pelagic ecosystem in the eastern tropical Pacific: simulations with ENSO-scale and global-warming climate drivers. Can. J. Fish. Aquat. Sci. 60,
- Whitfield, A.K., Elliott, M., 2002. Fishes as indicators of environmental and ecological changes within estuaries: a review of progress and some suggestions for the future. J. Fish Biol. 61, 229-250.
- Wolanski, E., Boorman, L.A., Chícharo, L., Langlois-Saliou, E., Lara, R., Plater, A.J., Uncles, R.J., Zalewski, M., 2004. Ecohydrology as a new tool for sustainable management of estuaries and coastal waters. Wetl. Ecol. Manage. 12 (4), 235–276.
- Wolff, M., Koch, V., Isaac, V., 2000. A trophic flow model of the Caeté mangrove estuary (North Brazil) with considerations for the sustainable use of its resources, Estuar, Coast. Shelf Sci. 50 (6), 789-803.
- Wulff, F., Ulanowicz, R.E., 1989. A comparative anatomy of the Baltic Sea and Chesapeake Bay ecosystems. In: Network Analysis in Marine Ecology. Springer, Berlin, Heidelberg, pp. 232-256.
- Xu, F.L., Tao, S., Dawson, R.W., Li, P.G., Cao, J., 2001. Lake ecosystem health assessment:
- indicators and methods. Water Res. 35 (13), 3157–3167.

 Zhang, J., Jørgensen, S.E., Tan, C.O., Beklioglu, M., 2003. A structurally dynamic modelling—Lake Mogan, Turkey as a case study. Ecol. Modell. 164 (2), 103–120.



ORIGINAL RESEARCH PAPER

ECONOMIC IMPACT OF SPORTS ON SOCIETY

Physical Education

KEY WORDS: Economic impact, Sports, Society.

Dr. Manisha Mondal

Assistant Professor Department of Physical Education Gushkara Mahavidyalaya Gushkara, Purba Bardhaman, WB, India

Sports and Physical activity is linked solely to the sport at schools, colleges, universities and leisure activities, undermining its contribution to a number of other processes and activities. For example, sport is closely linked to education, tourism, health and entertainment. Each of the above has made up a major role in the national economy. Entertaining people during their time off from work as always been a primary role of both participation and spectator sports. Although in the past sport entertainment was usually casual & relaxed, today's sport is often organized, mechanized, marketed and administered as a business. Commercial interest influenced virtually every decision in sports. Events are rated by television audience share, tickets sales, website hits, concession sales, sponsor revenue and media coverage. Wins and losses are important because they influence all of these standards of measurement. As sport in growing more into business, the corporate model is entering into the organization of every sport entity and governing body. Athletes are encouraged to provide their services for the good of the larger entity, to contribute to the bottom line. Coaches are becoming the supervisors of athletes who are sometimes asked to go against their personal choices for the better good of the team or organization. As the sports industry in growing in economic power, it is also attaching commercial interests who could benefit from that power by influencing its organization. As the industry is developing, the role of the athlete is becoming to serve the organization.

INTRODUCTION:

Sports economic is a discipline of economics focused on its relationship to sports. It covers both the ways in which economists can study the distinctive institution of sports and the ways in which sports can allow economists to research many topics, including discrimination and antitrust law. The theoretical foundations of the discipline are heavily based on micro economics. Sports economics modules offer a range of transferable and specific skills that can be applied to a range of role opportunities, particularly in the ever growing sports and leisure industries, local government & tourism. Sports economics possesses substantial experience in economic consulting to the sports industry, with specific knowledge of the economic impact of facilities, event, and teams so considering the publicity and scrutiny surrounding such studies, it is imperative to select a firm that not only has substantial experience, but also has a reputation for consistently providing an accurate assessment of economic impact. Economists and scientists have widely studied the sports role in economic growth as well as the importance of sport for people's physical activity promotion. However in the light of the growing role of sport in economic processes, it is necessary to do an in depth study for theoretical aspects of sports economics. Many people love sport. Thus, sports economics provides an opportunity to analyze some key economic concepts can be used to analyze and understand the role that economics incentives play in determining the behavior of controlling bodies, leagues, clubs, players, fans, sponsors, the media and government.



HISTORY OF SPORTS ECONOMICS:

Throughout human history, many societies has used sport as form of public entertainment. However never before has commercial sports been as pervasive as it is in contemporary industrial society. Money is the motivator of athletes. Players and owners give their primary allegiance to money rather than to play. Playing for high monetary stakes is existing for funs too. Television money dictates schedules, the timing of time outs, and even controls what sport casters say. Super athletes can become millionaires.

Modern sport is corporate sport. The original purpose of sport –

pleasure in the activity has been lost in the process. Sports has become work. Sports has become the product of publicity agents using super hyper methods. Money has superseded the content as the ultimate goal.

Eitzen's statement emphasizes the notion that commercialization has changed sport dramatically. We will focus on four topics.

- The factors contributing to the emergence and growth of commercial sport.
- The effects of commercialization on the form and content of sport.
- 3) The legal status and incomes of athletes.
- 4) The owners and sponsors of commercial sports we know that whenever any sport is converted into a form of commercial entertainment, success depends on its man's appeal. Although spectators are adverse group with a variety of motives underlying their attachments to sport, their interest in any sports event are usually related to a combination of three factors:
- (I) The uncertainty of the event's outcome,
- (ii) The risk or the financial rewards associated with the involvement of the athletes and
- (iii) The display of excellence or heroics by the athletes. In other words, when spectators refer to a 'good game' they are usually referring to one in which the outcome was in doubt until the very end of the consist, one in which the stakes were so high that the athletes were totally committed to end engrossed in the action, or one in which there were a number of excellent or heroic performances.

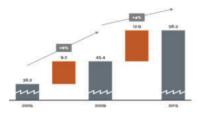
When an event is characterized by all three of these factors it is likely to be discussed and remembered for a long time. It spectators are attracted by uncertainly, high stakes, and noteworthy performances, the commercialization of sport is bound to create certain changes.

This fact has led to the question of whether commercialization corrupts sport or whether it simply changes sport in ways that make it available to a greater number of players and spectators.

IMPORTANCE OF ECONOMICS IN SPORTS

Now-a-days sports are evaluated in terms of gate receipts and revenues from the sale of concessions, licensing fees, merchandise, and media rights. Games and events are evaluated in terms of market share, ratings points, and advertising potential. Athletes are evaluated in terms of endorsement potential and oncamera image, their very popularity may depend on their ties to

corporate names and logos. Stadiums, teams and athletic events now are named are larger corporations rather than historical figures and places with local meaning. Corporate interests influence everything from the choice of team colours to the times events are scheduled and the ways they will be covered by the media. In fact, media companies own a growing number of sport teams and sponsor more and more events. Sports are now corporate enterprises, integrally tied to marketing concerns and processes of global capitalist expansion. The names of transnational corporations have become synonymous with the athletes, events, and sports that provide pleasure in peoples live.



Seven Sectors of the Sports Economy

National income accounting provides the framework for the suggested analysis, consistent with the National Accounts. It allows for a division of the sports economy into these seven sectors

Consumers – including the personal or household sector. This shows mainly sports related expenditure, like spending on sports clothing and footwear.

Commercial sport sector – including sports good manufacturers and retailers. We classify companies such as Nike and professional football clubs in this sector.

Commercial non-sport sector – including suppliers for the production of sport-related goods and services. This sector includes companies that don't provide a sport product, but assist through the supply of inputs or revenue for production.

Voluntary sector – including non-profit making sport organizations such as amateur clubs run by their participants. Identifying the income and expenditure flows towards voluntary clubs is an important element in the economic assessment.

Local Government – including income from local government sport facilities, sports-related grants from central government and rates from the commercial and voluntary sector. It expenses wages for labour and grants to the voluntary sector.

Central Government – including taxes grants and wages on sport related activities.



Twelve ways of sports – make a positive impact.

- a. Economic Impact
- h lobs
- National Unity С.
- City Pride d.
- Role Models Р
- f. Helping Kids Get Active
- **Employment Outlook** g.
- Community Relations h.
- Make a Wish

- Honoring Heroes
- Team & Player Foundations
- Emotion

Effects of Sports on Indian Economy over the past two decades there has been increased competition among cities, regions and countries to host mega sporting events. Therefore Government and other proponent's of major sporting events usually seek to back up their claims of the event providing an economic boost by commissioning an economic impact statement.

Hosting a sport event has revealed a number of benefit in our communities and of those benefits, some reasons like increasing community visibility, positive psychic income, and enhancing community image are all common and acceptable postulations. Economic impact in sporting events can be defined as the net change in an economy resulting from a sport event and the change is caused by activity involving the acquisition, operation, development and use of sport facilities and services which in turn generate visitor's spending, public spending, employment, opportunities and tax revenue. In study of economic impact expenditure can be categorized as direct, indirect and induced effects

Economic Benefits of Promoting Sports

Sports is divided into play, game physical activity, medical treatment, rehabilitation & competition targets everyone & everybody, regardless of gender, age, religion, race, social status teaches ethics, discipline fair play, pride, dignity & honor. It is a source of fun, enjoyment, recreation & relaxation. It is a tool for democracy, freedom & equality encompasses the entire population of a nation. It is like religion, the opium of the people induces a sense of patriotism & unity. It is a prime factor in decreasing chances of heart disease, Alzheimer & Parkinson's, Reduces mental instability. As sport as a concept is guite vast, it is not very easy to define it, yet an academic definition on which all would agree, is that sport is a form of involvement, it is a recreational activity, a social institution and a cultural product. In short, sport is a social phenomenon that brings together peoples and nations under unity, patriotism and moral values.

CONCLUSIONS:

In current scenario economic impact studies have become standard operating procedure for supporters of public funding for sports events. It has led to acceptance of their findings by the government and public due to their prevalence with no critical evolution. Entertaining people during their time off from work has always been a primary role of both participation and spectator sport. Although in the past sport entertainment was usually casual and relaxed, today's sport is often organized, mechanized, marketed, and administered as a business commercial interests influence virtually every decision in sports. Events are rated by television audience share, tickets sales, concession sales, sponsor revenue and media coverage. Wins and losses are important because they influence all of these standards of measurement. As sport is growing more into a business, the corporate model is entering into the organization of every sports entity and governing body. Athletes are encouraged to provide their services for the good of the larger entity, to contribute to the bottom line; coaches are becoming the supervisors of athletes, who are sometimes asked to go against their personal choices for the better good of the team or organization.

REFERENCES:

- Economic Science for rural development, No.45, Jelgava, LLU ESAF, 27-28 April, 2017 PP 322-329
- Sports Economics, http://en.wikipedia.org/wiki/sports economics
- Effects of Sport on India Economy, http://www.ukessays.com/ essays/economics/effects of sports on Indian economy.php
 The importance of Sport from Economic & Social point of view, Page 1-6, Dr. Tarek
- Charaf, http://www.linkedin.com/pulse/importance sport from economic society
- Dr. V.S.Rathore, Sports Sociology (2013), ISBN: 978-81-7879-749-6, Sports Publication, New Delhi 110002, P.157-188 5
- Santosh K.Wankehde, Sports Sociology (2013), Sports Publication, New Delhi 110002, ISBN: 978-81-7879-772-4, P.232-249 R.Jain, Sports Sociology (2013), ISBN: 978-81-7524-III-X, Khel Sahitya Kendra, New
- Delhi 110002, P.267-279 Dr. R. Sendhil, Sociology in Sports (2014), Sports Publication, New Delhi – 110002, ISBN: 978-81-7879-855-4, P.60-105 8
- Dr.D.C.Lal, Sports and Society (2006), Sports Publication, New Delhi 110002,
- ISBN: 978-81-7879-295-8, P.195-233

2019-20



ORIGINAL RESEARCH PAPER

Sports Science

COMMUNITY, SPORTS & SOCIALIZATION

KEY WORDS: Socialization, Sports, Community.

Dr. Manisha Mondal

Assistant Professor, Dept. of Physical Education, Gushkara Mahavidyalaya Gushkara, Purba Bardhaman, West Bengal, India

BSTRACT

Socialization is a process of learning the ways of one's society and becoming a functioning member of it along with exhibiting standards of behaviour in accordance with its rules, laws and customs, which have been formed due to our interaction in the community. Sports socialization occurs through contact with socializing agents. Man is a social animal and is distinctive from other animals due to his ability to learn. For a primitive man, food, shelter and clothing were his basic needs. Education, health, recreation etc. came to be added to his growing list of secondary needs. These needs can be classified as biological, sociological and psychological aspects of life. Through socialization people develop ideas about themselves and about those with whom they interact. Inevitably, socialization is a two-way process that affects everyone to a greater or lesser degree. It takes place throughout one's life, but it is during the early years that the most crucial phases occur. In these phases a person's sense of self, social identity and relationships with others are shaped.

INTRODUCTION:

Sports is a factor or a media, or an agent, or a force which humanizes and socializes the individuals. Sports and socialization will go hand in hand. They are inseparable and indispensable for developing personality has to be ensured through participation of physical activity programmes. The physical education, and sport scientist believed that physical education is a social experience. Sports is helping the individual to make personal adjustment as worthy member of the society. Physical activity programmes inculcate social needs of the individuals as self respect, love; recognition, belongingness acceptance etc. are a few of them. Physical education and sports develop social qualities such as cooperation, friendship, sympathy, honesty, fair play, sportsmanship, respect for authority and so on are the important aspects of culture as well as socialization. Thus sports and physical education totally transform the human animal into human being, of converting the biological being into a social being.

Sports Converts Biological-being into Social-being

Man is so born social. He becomes social by virtue of the programmes of physical education. It is a made it very clear that only through constant practice and training the new born child becomes social in nature.

Community Sports and Socialization

Community sports is full of recreative activities. Recreation is a basic need for living in a democratic society. There are a number of coordinating organizations that function in the community. In the community, there are a number of social agencies such as private and public working together for understanding, co-ordination of services, consultations on policy and programme, joint planning and study and trying to meet total community needs through various programmes.

Recreation Develops Socialization

The parents' role is very important to develop the socialization. Parents education, personality characteristics their emotional and social behavior, then mutual, affection, love and quarrel, their interest and attitude and general characters etc. are important components of socialization. No one is born with the spirit of cooperation, coordination, sportsmanship, honesty, courtesy etc. but all such qualities are developed through sports and games.

Contributes to the Development of Personality

The aim of physical education and sports is not to achieve anything in the society but to achieve the wholesome development of the personality of the individuals. Physical education and sports must strive to make every child physically, mentally, morally, socially and emotionally fit. It also develops in him such personal and social qualities as will

keep him to live happily with others and with himself and build him up as a good citizen of tomorrow.

Produces a Worthy Citizen

Socializing process in physical education is aimed to develop individuals who must become worthy citizens of tomorrow. They should be able to take up civic responsibility in their family or in the groups. Physical education and sports develop humanitarian attitude and tolerance for all races and religions, who conform to rules and regulations as the players do during sports competitions. Physical education and sports make the individual share responsibility leading to democratic life. Sports in variable develops these qualities among the participants. An educated person needs such qualities.

Eliminates Social Distance

Sports is a factor or an agent which is held responsible for eliminating social distance among the children. Sports is a socializing agent which is providing equal opportunities to all the children irrespective of their abilities. One of the causes of faculty socialization is "social distance". Through sports different types of antisocial behavior has been eliminated and washed away during the time of play. It gives changes for interacting and interdependent on each others. Here, no rich and poor, high caste and low caste, inferior and superior treatments. But it gives opportunities to think "a feeling of oneness" and "a feeling of equals".

Helps to Create a Bright Future

Sports and socialization are complementary to each others. The product of sport is socialization. Socialization and sports are the powerful instruments of changing the destiny of mankind. It is through sports, the individual can establish a new life. Sports thoroughly change the behaviour of the individuals. By giving appropriate training to the new born children the coming generation can be altered significantly.

Develops Social Integration

Without social integration, sports cannot flourish. Both will go together culture, in its developments has revealed a tendency to be consistent. At the same time different parts of culture are interconnected. Social quality has been developed through sports. The cultural quality has been acquired only through playing the games and sports. Man is not only a social animal but also a cultural being. Man's social life has been made possible because of culture. That way, the cultural aspect of integration and sports are thickly related to each others.

Develops International Understanding

Sports is not only producing a worthy citizen, and developing social integration but also it develops international understanding between the countries and continents. Today,

as everybody knows, sports is being played between the countries in terms of world cups in football, hockey, volleyball and handball, invitation tournaments in various games and sports, test matches in cricket, Wimbledon and Davis Cup tournaments in tennis etc. Directly or indirectly sports plays a predominant pole to develop the spirit of assimilation, interaction, accommodation and cooperation of the social and democratic virtues among the citizens. Strictly speaking, sports itself is a transmitter of socialization to the worthy members of the society. Wherever understanding exists, there the concept of socialization develops, because understanding is one of the most important aspects of socialization.

Social Moral & Cognitive Development

To understand the characteristics of learners in childhood, adolescence, adulthood, and old age, educational psychology develops and applies theories of human development. Often represented as stages through which people pass as they mature, developmental theories describe changes in mental abilities (cognition), social roles, moral reasoning, and beliefs about the nature of knowledge.

Sports Programme and Sports Policy

The implementation of this sports policy needs substantial additional financial outlays by the central and State Government. Investment in the promotion of sports and physical education, being investment in health, fitness, productivity and social well-being of the people, which is really for upgradation of our human resources for development. Such investment in sports and physical education should, therefore, be adequately increased. The Government of India should review alongwith the State Government, every five years, the progress made in the implementation of this national policy and suggest further course of action as may be necessary as a result of such review. The programmes implemented by the Govt. of India are as follows:

- (I) Grants formation of sports infrastructure.
- (ii) Purchase of sports.

In these cases the most important factors are equipment and development of playground synthetic playing surfaces, promotion of sports in Universities and Colleges, assistance of national sports federation, sports capacity search scholarship scheme etc. Through these factors we get a wonderful sports infrastructure.

CONCLUSION:

Socialization is the process of social interaction through which people acquire personality and learn the way of life of their society. Socialization is the essential link between the individual & society a link so vital that neither individual nor society could survive without it. Socialization enables the individuals to learn the norms values, language, skills, beliefs and other patterns of thought and action that are essential for social living. An socialization enables the society to reproduce itself socially as well as biologically thus ensuring its continuity from generation to general socialization is a lifelong process, for we continually encounter new or changing conditions and must learn how to adjust to them. The most important socialization, however, occurs in the early years of infancy and childhood when the basic foundation of later behavior and personality are laid.

REFERENCES:

- Sports in Contemporary Society: Dr. Surinder Kumar Sharma, Sports Educational Technologies, New Delhi – 110002
- Sports Sociology: Dr. Vishan Singh Rathore, Sports Publication, New Delhi 110002
- Sports Sociology: Prof. Santosh K Wankahde, Sports Publication, New Delhi 110002
- Sports Sociology: Kanwaljeet Singh and Inderjit Singh, Friends Publications (India). New Delhi – 110002
- Psychological and Sociological basis of Physical Education: Dr. O.P. Aneja, Sports Publication, New Delhi – 110002



Linear and Multilinear Algebra



ISSN: (Print) (Online) Journal homepage: https://www.tandfonline.com/loi/glma20

Characterization of symmetric points in Ipn-spaces

Arup Chattopadhyay, Debmalya Sain & Tanusri Senapati

To cite this article: Arup Chattopadhyay, Debmalya Sain & Tanusri Senapati (2021) Characterization of symmetric points in Ipn-spaces, Linear and Multilinear Algebra, 69:16, 2998-3009, DOI: 10.1080/03081087.2019.1702916

To link to this article: https://doi.org/10.1080/03081087.2019.1702916

Published online: 14 Dec 2019.	
Submit your article to this journal	
Article views: 215	
View related articles 🗹	
View Crossmark data 🗹	
Citing articles: 2 View citing articles	



Proof: Let $(x_1^0, x_2^0, \dots, x_n^0) \in S_{\mathbb{X}}$ be a left-symmetric point such that $x_j^0 = 0$ for some $1 \le \infty$ $j \leq n$. Since $(x_1^0, x_2^0, \dots, x_n^0) \in S_{\mathbb{X}}$, at least one of the coordinates must be non-zero. Let us assume without loss of generality that $x_n^0 \neq 0$. We may further assume without loss of generality that $x_i^0 \geq 0$ for all $i \neq j$. If $(x_1^0, \dots, x_{j-1}^0, 0, x_{j+1}^0, \dots, x_n^0) \perp_B (x_1, x_2, \dots, x_n)$, we must have

$$(x_1, x_2, \dots, x_n) = \left(x_1, \dots, x_{n-1}, -x_1 \left(\frac{x_1^0}{x_n^0}\right)^{p-1} - \dots - x_{j-1} \left(\frac{x_{j-1}^0}{x_n^0}\right)^{p-1} - \dots - x_{j-1} \left(\frac{x_{j-1}^0}{x_n^0}\right)^{p-1} - \dots - x_{j-1} \left(\frac{x_{j-1}^0}{x_n^0}\right)^{p-1}\right),$$

that is,

$$(x_1^0, \dots, x_{j-1}^0, 0, x_{j+1}^0, \dots, x_n^0) \perp_B \left(x_1, \dots, x_{n-1}, -x_1 \left(\frac{x_1^0}{x_n^0} \right)^{p-1} - \dots - x_{j-1} \left(\frac{x_{j-1}^0}{x_n^0} \right)^{p-1} - \dots - x_{j-1} \left(\frac{x_{j-1}^0}{x_n^0} \right)^{p-1} \right)$$

$$-x_{j+1} \left(\frac{x_{j+1}^0}{x_n^0} \right)^{p-1} - \dots - x_{n-1} \left(\frac{x_{n-1}^0}{x_n^0} \right)^{p-1} \right),$$

for all $x_i \in \mathbb{R}$, $1 \le i \le n-1$. In particular, choosing $x_i = 0$, we have

$$(x_1^0, \dots, x_{j-1}^0, 0, x_{j+1}^0, \dots, x_n^0) \perp_B \left(x_1, \dots, x_{j-1}, 0, x_{j+1}, \dots, x_{n-1}, -x_1 \left(\frac{x_1^0}{x_n^0}\right)^{p-1} - \dots - x_{j-1} \left(\frac{x_{j-1}^0}{x_n^0}\right)^{p-1} - x_{j+1} \left(\frac{x_{j+1}^0}{x_n^0}\right)^{p-1} - \dots - x_{n-1} \left(\frac{x_{n-1}^0}{x_n^0}\right)^{p-1}\right),$$

for all $x_i \in \mathbb{R}$, $1 \le i \le n-1$, $i \ne j$. This implies that

$$(x_1^0, \dots, x_{j-1}^0, x_{j+1}^0, \dots, x_n^0) \perp_B \left(x_1, \dots, x_{j-1}, x_{j+1}, \dots, x_{n-1}, -x_1 \left(\frac{x_1^0}{x_n^0} \right)^{p-1} - \dots \right)$$

$$-x_{j-1} \left(\frac{x_{j-1}^0}{x_n^0} \right)^{p-1} - x_{j+1} \left(\frac{x_{j+1}^0}{x_n^0} \right)^{p-1} - \dots - x_{n-1} \left(\frac{x_{n-1}^0}{x_n^0} \right)^{p-1} \right). \tag{2}$$

Using left-symmetry of $(x_1^0, \dots, x_{j-1}^0, 0, x_{j+1}^0, \dots, x_n^0)$, we get

$$\left(x_{1}, \dots, x_{j-1}, 0, x_{j+1}, \dots, x_{n-1}, -x_{1} \left(\frac{x_{1}^{0}}{x_{n}^{0}}\right)^{p-1} - \dots - x_{j-1} \left(\frac{x_{j-1}^{0}}{x_{n}^{0}}\right)^{p-1} - \dots - x_{j-1} \left(\frac{x_{j-1}^{0}}{x_{n}^{0}}\right)^{p-1} - \dots - x_{n-1} \left(\frac{x_{n-1}^{0}}{x_{n}^{0}}\right)^{p-1}\right) \perp_{B} (x_{1}^{0}, \dots, x_{j-1}^{0}, 0, x_{j+1}^{0}, \dots, x_{n}^{0}),$$



- [10] Komuro N, Saito KS, Tanaka R. Left symmetric points for Birkhoff orthogonality in the preduals of Von Neumann algebras. B Aust Math Soc. 2018;98:494-501.
- [11] Chang SS, Li CK. Certain isometries on \mathbb{R}^n . Linear Algebra Appl. 1992;165:251–265.
- [12] Lumer G. Semi-inner-product spaces. Trans Amer Math Soc. 1961;100:29–43.
- [13] Giles JR. Classes of semi-inner-product spaces. Trans Amer Math Soc. 1967;129:436–446.
- [14] Dragomir S. Semi-inner-products and applications. New York: Nova Science Publishers, Hauppauge; 2004. p. 1–265.

ISSN 2394-5656 শিশুসাহিত্য বিষয়ক পত্ৰিকা



WBBEN, 11950/25/1/02/TC/493

Year-18, Issue-20, Dec- 2019

নবনীতা দেব সেনের শিশুসাহিত্য বিশেষ সংখ্যা

সম্পাদক আসরফী খাতুন

 এক্মুঠো রূপকথা ও নবনীতা দেব সেন 	202	निर्माला मुख्ल
 নবনীতা দেব সেনের রূপকথা : নিজস্ব পার্ট 	5 336	হুসনে বানু
• শিশু সাহিত্যিক নবনীতা দেব সেন	252	ড. কোহিনুর বেগম
 পরশুরাম ও নবনীতা : গল্পশৈলীর 	১২৮	পীতম ভট্টাচার্য
তুলনামূলক বিচারে		
• নবনীতা দেবসেনের নির্বাচিত	\$80	সোনা মন্তল
ছোটদের গল্প: দিক থেকে দিগন্ত		6.9
 ছোটদের জগৎ : নবনীতা দেবসেনের 	১৫২	আসরফী খাতুন
রপকথা		
• নবনীতা দেব সেনের 'টগরদিদির	১ ৫१	বাবুর আলী মণ্ডল
ডালিমবোন': রূপকথার পরিসরে নারীর শক্তি		
ও চেতনার উত্তরণ		
• গল্প লেখার কলাকৌশল ও নবনীতার সাহিত্য	১৬৬	মলয় মণ্ডল
• নবনীতা দেব সেনের তিনটি ছোটদের	290	ছায়া মণ্ডল
গল্প: সাধারণ বিষয়ে অসাধারণ ভঙ্গীমা		
• নবনীতা দেব সেনের নির্বাচিত	298	রত্নমালা নস্কর
ছোটোদের গল্প:আলোচনা ও পর্যালোচনা		
• শিশুসাহিত্যিক নবনীতা দেব সেনের ছোটগঙ্কে	844	মহুয়া ভট্টাচার্য
শিশু মনস্তত্ত্বের ভাবনার রূপায়ণ		
• সব ভালো তার শেষ ভালো যার':	১৯৫	সুমন পাল
নবনীতা দেব সেন-এর তিনটি রূপকথা		
• রূপকথাকার নবনীতা দেব সেন	২০৩	হাবিবা রহমান
• ছোটোদের গল্পে নবনীতা দেবসেন	२५७	শম্পা হালদার
• নবনীতা দেব সেনের রূপকথা:শিশুর	२२१	শিবশঙ্কর পাল
আনন্দলোক-মঙ্গললোক		
• শিশু সাহিত্যে নগরায়ণ	২৩৬	সেক আপতার হোসেন
• নবনীতা দেব সেনের রূপকথা :	२ 8०	রাজু লায়েক
নারীশক্তির প্রকাশ		
নবনীতা দেব সেনের নির্বাচিত রূপকথা :	২৪৮	ইসমাতারা খাতুন
একটি মূল্যায়ন		

শিশুসাহিত্যিক নবনীতা দেব সেন ড. কোহিনূর বেগম

বিশুদ্ধ আনন্দরস সঞ্চারের জন্য যে স্বপ্নময় রঙিন জগৎ স্রষ্টা-সাহিত্যিক সৃষ্টি করেন তাই-ই হল শিশুসাহিত্য । এই সাহিত্য পড়ে শিশুরা যেমন আনন্দ পায়, মনের খোরাক পায় তেমনি জগৎ ও জীবন সম্পর্কে কৌতূহলী হয়ে ওঠে । আনন্দ ও মজা গ্রহণের সঙ্গে সঙ্গে তারা সহজেই পেয়ে যায় জাগতিক শিক্ষা । বিবর্তনের ধারাপথ বেয়ে পরিবেশ জীবন যেমন পাল্টে যায় তেমনই বদলে যায় সমাজ-সংস্কৃতি শিল্প সাহিত্য । পরিবর্তিত এই সংস্কৃতির সঙ্গে তাল মিলিয়ে শিশু-সাহিত্যও ক্রমশ বদলে যাছে । রচনা বিষয় বৈচিত্রের বদলের সঙ্গে তৈরি হচ্ছে নতুন নতুন প্রকরণ, সৃষ্টি হচ্ছে নতুন ধারার রচনা এবং নির্মাণ হচ্ছে নতুন নতুন আঙ্গিক । তাই আজকের শিশুসাহিত্য শুধু ছোটোদের আনন্দ দেয় না, তার মাঝে কিভাবে জ্ঞানবিজ্ঞানের চেতনা ঢুকিয়ে দেওয়া যায়, বিশ্বজগতের বিশাল ভান্ডারকে জড়ো করে তাদের সামনে হাজির করানো যায়, দেশের ঐতিহ্য সম্পর্কে বোঝানো যায়-তার চেষ্টাও চলছে । ফলে আজকের শিশুসাহিত্য মননে চেতনায় ঐতিহ্য জাগরিত এক সমৃদ্ধ

বাংলা শিশুসাহিত্যে সেই সমৃদ্ধির নতুন স্রষ্টা সাহিত্যিক হলেন নবনীতা দেব সেন। বহুমুখী প্রতিভার অধিকারী এই সাহিত্যিক গল্প বলার কৌশলে শিশু মনকে সহজেই জয় করে নিয়েছেন। কবি দম্পতি নরেন্দ্র দেব ও রাধারানী দেবীর সুযোগ্যা কন্যা সাহিত্যিক নবনীতা দেবসেন নিজেই বলেছেন- 'এক কবির গর্ভে আরেক কবির ঔরসে আমার জন্ম। অক্ষরের জগৎটাই যার ভিটে মাটি, ঘর-সংসার, সে আর কবিতা লিখবে না কেন!' এক অর্থে তার লেখা ছোটোদের গল্পগুলিও যেন এক একটি কবিতা। জাদু আয়নার সাহায্যে তিনি অদ্ভুত রূপকথার জগৎ তৈরি করেছেন, যেখানে চেনা জানা ঘরোয়া পরিবেশও রূপকথার জগৎ হয়ে উঠেছে। মানবিক লেখিকা গল্পের মধ্যে দিয়ে শিশুদের মনে জাগিয়ে তুলেছেন এক অনাস্বাদিত সত্য জ্ঞানের জীবনবোধ। অসংখ্য গল্পকথা লিখেছেন তিনি। এপর্যন্ত প্রকাশিত ছোটোদের গল্পগ্রন্থগুলি হল- ১. নবনীতা দেব সেন শুকতারার সেরা গল্প (দেবসাহিত্য কুটীর প্রাইভেট লিমিটেড) ;২. নবনীতা দেবসেন ছোটদের ২৫ টি সেরা গল্প (দীপ প্রকাশনী); ৩. রূপকথা সমগ্র (পত্রভারতী) শিশুসাহিত্যিক নবনীতা দেবসেনের ফুল্যায়নে আমরা চারটি গল্পকে বেছে নিয়েছি। এগুলি হল- 'উত্তরকান্ড' 'উষসী', 'এক চাষীর তিন মেয়ে' এবং 'ইয়ং সাহেবের গাড়ি'। গল্পগুলি বিশ্লেষণ করলেই নবনীতা দেবসেনের শিশুমন সমীক্ষার পারদর্শিতা সহজেই বোঝা যাবে।

রামায়ণের কাহিনিকে যেমন তিনি নবরূপ দান করেছেন তেমনি রূপকথার

ইতিমধ্যে উত্তর দেশের এই রাজকুমার উষসী কে বিয়ে করে রাজপ্রাসাদে নিরে গেছে তবুও তার সংযম সাধনা এগিয়ে গেছে ভাইদের মুক্তির লক্ষ্যে। এরমধ্যে উষসীর একটি ছোট মেয়ে হলো কিন্তু দুষ্টুবুদ্ধির রানিমা জানালা দিয়ে মেয়েটিকে ফেলে দিলে পরিরানি নেকড়ে সেজে তাকে নিয়ে চলে যায়। অনেক দুঃখ-যন্ত্রণ কষ্টের পথ অতিক্রম করে, কঠোর সংযম ব্রত পালন করে, উষসী বারো জন ভাইকে বুনোহাঁস থেকে মনুষ্য জীবনে ফিরিয়ে এনেছে।

মানবিক গুণের অধিকারী লেখিকা দুষ্টুবৃদ্ধি রানিকে মৃত্যুর শাস্তি দেন নি। বরং 'বহু দূর মরুভূমির প্রান্তে হেড়ে দিয়ে এসেছেন। কিছুদিন একটু তিনি ক্ট করুন, তারপর স্বভাব শুধরে যাবে। তখন তিনি ফিরে আসবেন বাড়িতে।' অর্ধাং রানিকে স্বভাব-শোধরানোর সুযোগ করে দিয়েছেন। দিদিমা, ঠাকুরমার গল্প বলার দঙে গল্প তিনি যেভাবে শুরু করেছেন শেষ করেছেন ঠিক সেই ভাবেই। "আমার কথা ফুরিয়ে গেল, বুনো হাঁসরাও উড়িয়ে গেল যাঃ–"

শারদীয়া শুকতারা ১৪০৩ বঙ্গান্দে প্রকাশিত নবনীতা দেব সেনের একটি গল্প হল 'এক চাষীর তিন মেয়ে'। গল্পে তিন মেয়ে হল- শশীকলা, শরৎশশী, ও কিরণশশী। সহজ সাবলীল ভাষায় ছোটোদের মন ছুঁয়ে লেখিকা বলেছেন- 'তারা যত বুদ্ধিমতী, ততই কর্মঠ, তেমনি বুঝদার। বাবার সঙ্গে মাঠেও কাজ করে, মার সঙ্গে ঘরেও কাজ করে, আর তিনজনেই গ্রামের পাঠশালাতে সবটা পড়া শেষ করেছে। কিন্তু 'রূপে গুণে স্বভাবে' শিক্ষায় মেয়েগুলির বিবাহের উপযুক্ত গাত্র আশপাশের কোনো গ্রামে ছিল না।

তাই ঝড়ের দেবতার সঙ্গে শশীকলার, ভূমিকস্পের দেবতার সঙ্গে শরৎশশীর এবং বন্যার দেবতার সঙ্গে কিরণশশীর বিবাহ হয়ে গেল। এ ফে প্রকৃতির সঙ্গে মানুষের অপূর্ব সমন্বয়। পরবর্তী প্রজন্ম নেমে এল পৃথিবীর বুক্তে ঝঞ্জা-সমীরণ , ভূদেবী-ভূঁইদোল, তরঙ্গ-প্লাবন নাম নিয়ে। গল্প পড়তে পড়তে ছোট্ট মনে দোলা দেয় লেখিকার অভিব্যক্তিতে—" যাচ্ছে, যাচ্ছে, যাচ্ছে, এবার একটা ন্যাড়া পাহাড়ের পথ আটকে গেল। সঙ্গেবেলা কোথায় যাবে? ঐ পাহাড়েরই একটা গুহায় ঢুকে রাত্রের আশ্রয় নিল দুজনে। তখন সেই গুহায় থাকতো এক রাক্ষস"। এভাবেই বলা ও বর্ণনার দক্ষতায় শিশুমনের অন্তহীন কৌতূহলকে জাগিয়ে তুলতে সক্ষম হয়েছেন। প্রকৃতির কোপ থেকে কোনো ধর্ম রক্ষা পায় না সেই শিক্ষামূলক ভাবনার অভিব্যক্তিও তিনি গল্পে প্রকাশ করেছেন— " আমি ভূমিকস্পের দেবতা। আমি এসেছি তোমার মেজ মেয়েকে বিয়ে করতে। ভয় কেন পাছে। আমার তো রকম সকম এই রকমই। বলতে না বলতেই হুড়মুড় করে মন্দিরটি ভেঙেই পড়ল আর মসজিদের দেয়ালটা ফেটে চৌচির।" ছোট্ট ছোট্ট মনে এই ভাবে লেখিকা গল্পের ছলে বোধের জাগরণ ঘটানোর চেষ্টা করেছেন।

গল্পের শেষে চাষী ও চাষী বৌ এর তীর্থ ভ্রমণ পূর্ণ করল তার নাতিনাতনীরা


থামার কোন লক্ষণ নেই কারণ ব্রেকহীন গাড়িটির সবকিছু পরীক্ষা করা হলেও ব্রেক্ পরীক্ষা করা হয়নি । ড্রাইভার মেজোমামা সিদ্ধান্ত নিয়েছেন – তিনি দূরে লাল পাঁচিলের গায়ে গাড়িটিকে নিয়ে হালকা ধাক্কা দেবেন আর ঝাঁপ দিয়ে প্রত্যেককে লাফিরে পড়তে হবে । গাড়িতে বসা গর্বিত সদস্যদের মুখ ও মনের অবস্থা কেমন হতে পারে তা আমাদের বুঝতে বাকি থাকে না । কিন্তু শেষ রক্ষা হল না, পাঁচিল ভেঙে গাড়ি ঢুকলো আমবাগানে । গাড়ির স্ক্রিন ভেঙে চুরমার হলেও ভিতরের প্যাসেঞ্জাররা সবাই অক্ষত ছিল । কৌতুকমিশ্রিত এই গল্পে মেজোমামার লজিকটি ছিল – 'গাড়িটা ঠিকঠাক থামবে কিনা, এটা তো দেখা উদ্দেশ্য ছিল না'।

এখানে বোঝা যায় লেখিকা ছোটদের মননে কিভাবে হাসির ফোয়ারা ছিড়িয়ে দিয়েছেন। শেষ পর্যন্ত ইয়াং সাহেবের গাড়িটি বিভিন্ন কাজে ব্যবহৃত হল। গাড়ির সামনের সিটটি হারিয়া রিক্সাওয়ালার রিক্সায় লাগলাে, ভবানীবারু গাড়ির পিছনের সিটটি বেঞ্চিতে পেতে রাখলেন খদ্দেরদের বসবার জন্য। হর্নটি দেওয় হল মেজােমামাকে, পাড়ার আটাকলের হিন্দুস্থানী মালিক ইঞ্জিনটি কিনলেন আটা পেষাই কলের জন্য। কিছুদিন পর কথকের ঠাকুরদার কাছে ইয়াং সাহেবের চিঠি আসে গাড়িটি কেমন আছে জানার জন্য। উত্তরে তিনি জানিয়েছিলেন— 'হুনে সুখী হবে যে, নানাভাবে তােমার প্রিয় গাড়িটি এখনও এদেশে যথার্থই সমাজসেবার কল্যাণকর্মে লাগছে। 'বস্তুত, গল্পবলার ধরন, শব্দপ্রয়ােগের কৌশল এবং কৌতুকের আবরণে গল্পটি শিশুমনকে নাড়িয়ে দিয়েছে।

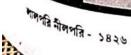
উপসংহারে বলা যায় বর্তমান যুগ ও সমাজের বলিষ্ঠ, শক্তিশানী শিশুসাহিত্যিক সবনীতা দেব সেন একেবারে মৌলিক যে গল্পগুলি তিনি লিখেছেন বলা ভালো বলেছেন তা যেমন প্রতিদিনের কথা অন্যদিকে তেমনি তা অপরপরপরপথা। শিশুদের মনের মতো করে বলা ও তাদের জগৎকে সমনে তুলে ধরার অসাধ্যসাধনের কাজটি তিনি সহজেই করতে পেরেছেন বলে শিশুদের মন জয় করে নিয়েছেন। রাহুল দাশগুপ্তের ভাষায়— 'মানবিক সম্পর্কের উষ্ণতায়, আবেগমথিত উন্মোচনের তীব্রতায়, প্রজ্ঞা ও অনুভবের গভীরতায়, শেকড়ের প্রতিনাঢ়ির টানে, দৃষ্টিকোণ ব্যবহারের বহুত্বে, আখ্যান কৌশলের অভিনবত্বে, জীবনের নানা অপ্রত্যাশিত মোচড়ে নবনীতার রচনা পাঠকের কাছে এক অনাশ্বাদিত জগতের সন্ধান দিয়ে যায়।" শিশুদের পত্রিকা 'শুকতারা'র লেখিকা হিসাবে তিনি তাদের উপহার দিয়েছেন বিভিন্ন স্বাদের গল্পকথা। আবার গল্প শোনানোর ছলে জীবনের অনেক গৃঢ় সত্যকে তাদের কাছে তুলে ধরেছেন। এইভাবে শিশুসাহিত্যিক নবনীতা দেব সেন শিশুমননে আলোক বর্ত্তিকা জ্বালিয়ে চলেছেন আজও। আর সেই সম্মানের স্মারকবাহী তাঁর সাহিত্য একাডেমি পুরস্কার। লেখিকাকে আমার সশদ্ধ প্রণাম জানাই।

তথাসূত্র:

- ১) বাংদা উইকিপিডিয়া
- ১) ^{বাংনা} ২) বংলা ২০ বিশ্ব বিশ্র বিশ্ব ব
- ১) নবনীতা দেবসেন ছোটদের ২৫ টি সেরা গল্প (দীপ প্রকাশন)
- ১) নবনীতা দেব সেনের রূপকথা সমগ্র (পত্রভারতী)







मधुसूदनसरस्वतीविरचिते कृष्णकुतूहले काव्यसौन्दर्यविचारः

- समीरणः रायः

{ संस्कृतसाहित्ये अङ्गुलीपर्वसु नर्तितनामधेयेषु कविषुङ्गवेषु भक्तवरेण्यः मधुसूदनसरस्वती सर्वदा मूर्धनि राजते इत्यत्र नास्ति मनागपि आरेकः । अद्वैतवेदान्ती मधुसूदनसरस्वती नैकेषां प्रसिद्धग्रथानां रचयिता । अस्य कृष्णकुतूहलम् इति नाटकं बिभर्ति किञ्चन माहात्म्यमिति कथने स्वल्पापि अतिशयोक्तिः न विद्यते इति प्रतीमोवयम् । प्रकृते लेखे कवेः काव्यगुणान्, रसान्, अलङ्कारान् इत्यादीन् भृशं व्यामार्क्षीन् लेखकः। - सम्पादकः }

प्रख्यातपण्डितो दार्शनिकः परमभक्तः सन्न्यासी श्रीमधुसूदनसरस्वती वांलादेशान्तर्गते फिरिदपुरजिला-कोटालिपाडापरगणास्थिते ऊनिशया इति ग्रामे अजायत। परन्तु तस्य कर्मभूमिरासीत् मुक्तिनगरी वाराणसी। विद्वानयं पोडश-सप्तदशशतके विद्यमानासीत्। तस्य जननी अरुन्धतीदेवी जनकश्च प्रमोदन-पुरन्दराचार्य-नारायणः। सन्न्यासग्रहणात्पूर्वं तस्य नाम आसीत् कमलनयनः। अद्वैतवेदान्ती मधुसूदनसरस्वती अद्वैतसिद्धिः, परमहंसप्रियाख्यागीताव्याख्या, सिद्धान्तविन्दुः, वेदान्तकल्पलिका, गूढार्थदीपिका, प्रस्थानभेदः, अद्वैतरत्नरक्षणम्, भक्तिरसायनम्, मन्दािकनीकाव्यम्, कृष्णकुतूहलनाटकादीनां रचिता।

कृष्णकुतूहलिमित्याख्यस्य सप्ताङ्किविशिष्टस्य श्रीराधाकृष्णमधुरलीलामयस्य नाटकस्य नायकः श्रीकृष्णः, नायिका श्रीराधा प्रतिनायिका च श्रीचन्द्रावली। नाटकेऽस्मिन् गोप्यः, प्रतिनायिका चन्द्रावली राधा च श्रीकृष्णं प्रति अनुरक्ता। श्रीकृष्णेऽपि ताः प्रति अनुरूपं प्रेम परिलक्ष्यते। किन्तु राधां प्रति तत् प्रेम समधिकमेव। राधाकृष्णयोः अनुरागः क्रमशो वर्धते। सखीभिः तयोः मिलनं संघटितं भवति, अपि च रासलीलायां राधां समधिकसौभाग्यं प्रदानं

मञ्जूष्टनसरस्वतीविरचिते कृष्णकुतूहमे काम्यसीन्दर्वविचारः / समीरणः रावः

The sästramañjüşä, Peer Reviewed Research Papers on Indology, 9th Issue Vol.V - December 2019

https://sites.google.com/site/praachipra/naa/sastramanjusa

रोमाञ्चपुलकादयः। व्यभिचारिभावा औत्सुक्यहर्षावहित्थनिद्राप्रभृतयः। सास्विकभावा स्थायिभावश्च **मध्रारतिः। अनेन प्रकारेण** नाटकेऽस्मिन् मधुरभक्तिरसो **मुख्यतया वर्णितः।**

अङ्गरसरूपेण बत्सलभक्तिरसस्य निदर्शनं परिलक्ष्यते तृतीयाङ्के गोपवालकैः सह वनादागतस्य पुत्रस्य कृष्णस्य मलिनमुखक्लान्ति दृष्ट्वा जनकनन्दोक्त्याम्। कृष्णमहचराणाम् अभिप्रेतकर्ममेव श्रीकृष्णस्य प्रीत्युत्पादनम्, इमानि कर्माणि एव प्रेयोभक्तिरसस्य निदर्शनानि। युद्धवीररसस्य निदर्शनमेव कृष्णचाणूरयोर्युद्धम्। वैष्णवरसशास्त्रोल्लिखितावशिष्टहास्यदीनां रसानामपि प्रतिपादनमत्र नाट्यकारेण सुचारुतया सम्पन्नम्।

नाटकस्यास्य वनसौन्दर्यवर्णनं, गोपरमणीनां वर्णनं, विरहदशाग्रस्ताराधायाः, विविधायाः कृष्णलीलायाः तथा रासलीलायाः मनोहरं शोभाकरञ्च वर्णनं न्यूनमाकर्षयति सहृदयचित्तम्। कवेः माधुर्यादिगुणपूर्णं पदलालित्यं, प्रायसकलालङ्काररसाणां मुसंबद्धप्रयोगं, व्याकरणस्य नियमे आबद्धा प्रौढा रचनाशैली, कथावस्तुविश्लेषणचमत्कारित्वं, चरित्रचित्रणं काव्यनाट्यशास्त्रयोः सकलनियमानां यथार्थरूपायणं च अत्यन्तमुत्कृष्टं कलात्मकम्। नाट्यकारः मधुसूदनसरस्वती सन्न्यासी परमभक्तः सन् अपि स्वनाटके अपार्थिवां नान्दनिकतां सम्प्रसार्व्य सहृदयहृदये रोपयति कृष्णप्रेम। अस्यैव कृते कवेः इयं नाट्यचेष्टा, या पूर्णतया साफल्यमण्डिता।

ग्रन्थपञ्जी

उच्चलनीलमणिः, रूपगोस्वामी – (सम्पा.) रामनारायण विद्यारव्न, कलकाता, तारा लाइब्रेरी, २०१४ *काव्यप्रकाशः,* मम्मटः – (सम्पा.) शिवजी उपाध्यायः, वाराणसी, सम्पूर्णान्दसंस्कृतविश्वविद्यालयः, २००२ कृष्णकृत्हलम्, मधुम्दनसरस्वती – (सम्पा.) हरिशङ्करओझा, वाराणसी, सम्पूर्णानन्दः संस्कृतविश्वविद्यालयः, 1990

ध्वन्यालोकः, आनन्दवर्धनः - (सम्पा.) रेवाप्रसाद द्विवेदी, वाराणसी, कालिदाससंस्थानम्, २०१३

"Tidy Day" (ISSN 2348 - 8417) The Peer Reviewed Refereed E-Journal in Sonskrit , Indexed in DOAJ https://kites.google.com/kite/praschiprajusa

पद्मपुराणम्|द्वितीयमागः) - (सम्पा.) विश्वनायनारायणः, प्रकाणकः महादेव चिमणाजी आपटे, १८९४ मजिरसामृतसिन्धुः, रूपगोस्वामी - (सम्या.) पुरी दासः, मयमनसिंहः, १९४६ शक्तिरसायणम्, मचुमुदनसरस्वती - (सम्पा.) कृष्णश्रमी, वाराणसी, १९५० साहित्यदर्पणः, विश्वनावः - (सम्पाः) विमलाकान्त मुखोपाध्याय, कलकाता, संस्कृत पुस्तक भाण्डार, २०१३

साहित्यदर्भणः, विश्वनायः - (सम्पा.) शेषराजशर्मा रेग्मी, वाराणसी, कृष्णदास अकादेमी, २००२

SAMIRAN RAY

TEACHERS QUARTER, ROOM NO. L3 GUSHKARA MAHAVIDYALAYA. NH-2B GUSKARA, PURBA BARDHAMAN. PIN CODE - 713128 WEST BENGAL, INDIA.





Diameter-dependent structural and electronic property of fused porphyrin nanotubes: A density functional study

Somnath Chowdhury^a, Monoj Das^b, Prajna Mukherjee^c and Bikash C. Gupta^{a,*}

^aDepartment of Physics, Visva-Bharati, Santiniketan, W.B.- 731235, India

Received 9 February 2020 Accepted 5 March 2020

ABSTRACT: We have systematically carried out a density functional theory-based investigation to understand the structural and electronic properties of various fused metalloporphyrin nanotubes (MPNT; M = Sc and Ti) by varying their diameters ranging from 7.91 Å to 18.70 Å for ScPNT and 7.90 Å to 18.59 Å for TiPNT. Binding energies and curvature energies are calculated to access the binding strength and stability of the nanotubes (NTs). From band structure and density of states, it is observed that the ScPNTs are metallic in nature and TiPNTs are semiconductors with small band gaps. The energy gap increases with increasing tube diameter. Our study also indicates that the transition metal atoms play an important role in determining the electrical nature (metallic or semiconducting) of the NTs. Furthermore, work functions for the fused NTs are found to decrease with increasing tube diameter. These results may have direct relevance to the technological applications in terms of band gap engineering or controlled thermionic emission.

KEYWORDS: fused porphyrin nanotube, density functional theory, band structure, work function.

INTRODUCTION

Properties of nanostructured materials have made technological advances possible and hence the scientific research in the field of nanoscience has grown exponentially in last few decades. For instance, carbon-based nanosheets, nanotubes, nanoribbons and nanowires have been synthesized for their potential applications in developing technological devices. Among the nanostructured materials, one-dimensional nanomaterials such as nanowires and nanotubes have drawn tremendous interest among researchers due to their unique electronic, optical and mechanical properties. In 1991, Iijima first synthesized carbon nanotubes (CNT) successfully [1]. After the exposure of the unique properties and potential applications of CNT, the scientific community investigated the properties of functionalized carbon nanostructures. These investigations further motivated researchers to examine the possibility of formation of nanotubes of other materials. As

a result, experimental efforts have been given for the synthesis of nanotubes of non-carbon materials such as WS₂, MoS₂, BN, AlN, GaN, ZnO, ZnS, CdS, CdTe, H₂Ti₃O₃, NiCl, TiO₂ and Si. Attractive results of these materials further encouraged exploration of the possibility of formation of tubular structures constituted by organic molecules.

Porphyrins are organic compounds and with extremely symmetrical, planar structures and they have been found to be stable. Four heterocyclic pyrrole rings connected by methine units constitute the backbone of the molecules. The four nitrogen (N) atoms from the four pyrrole rings strongly bind to the central metal atom to decorate in a tetra-coordinated fashion. The structure itself imparts mainly three types of possible modifications — at the pyrrolic β -sites, at the central metal atom and to the meso position at the methine bridges. Porphyrin plays a ubiquitous role in some natural biological processes, viz. photosynthesis, respiration, electron transport, etc. [2–3]. Due to the structural uniqueness, porphyrin shows some potential for applications such as dye sensitized solar cells (DSSC) [4–7], non-linear optics [8], gas sensing [9], catalysis [10–11] and chemical sensors [12–13].

^bDepartment of Physics, Gushkara Mahavidyalaya, Gushkara, W.B.- 713128, India

^cDepartment of Physics, Bolpur College, Bolpur, W.B.- 731204, India

^{*}Correspondence to: Bikash C. Gupta, email: bikashc.gupta@visva-bharati.ac.in.

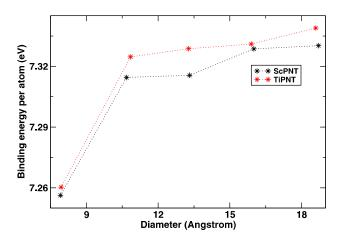


Fig. 5. Graphical representation of the variation in binding energy per atom with diameter for the ScPNTs and TiPNTs.

Table 1. Diameter (D) and binding energy (BE) of the ScPNTs and TiPNTs.

System	Tube name	Diameter (D) (Å)	BE (eV)
ScPNT	3ScPNT	7.91	7.256
	4ScPNT	10.68	7.314
	5ScPNT	13.31	7.315
	6ScPNT	16.00	7.328
	7ScPNT	18.70	7.330
TiPNT	3TiPNT	7.94	7.260
	4TiPNT	10.84	7.324
	5TiPNT	13.27	7.328
	6TiPNT	15.89	7.331
	7TiPNT	18.59	7.338

Table 2. Diameter (D) and curvature energy (E_c) of the ScPNTs and TiPNTs.

System	Tube name	Diameter (D) (Å)	$E_{\rm c} ({\rm eV})$
ScPNT	3ScPNT	7.91	0.228
	4ScPNT	10.68	0.176
	5ScPNT	13.31	0.133
	6ScPNT	16.00	0.089
	7ScPNT	18.70	0.054
TiPNT	3TiPNT	7.94	0.193
	4TiPNT	10.84	0.146
	5TiPNT	13.27	0.103
	6TiPNT	15.89	0.065
	7TiPNT	18.59	0.035

the diameter range 7.91 to 18.70 Å and for TiPNTs, it varies from 7.2603 eV to 7.3389 eV in the diameter range 7.94 to 18.59 Å (Table 1). Our calculations reveal that

the TiPNTs are energetically more favorable compared to ScPNTs. Therefore, it appears that the transition metal atoms play a crucial role in determining the binding strength of the fused porphyrin nanotubes. In ScPNT and TiPNT, both Sc and Ti are in tetracoordinated "+2" state, i.e. Sc+2 and Ti+2. The Sc+2 and Ti+2 have one and two electron(s) in their 3d orbitals, respectively. This excess electron density of Ti⁺² compared to Sc⁺² most probably provides higher binding ability to TiPNT than that in ScPNT. It is further observed that the BE of ScPNT and TiPNT increases with increasing diameter (i.e. from 3MPNT to 7MPNT). Any tubular-shaped nanostructures are generally designed from 2D nanosheets by folding in a particular direction. Thus, the nanotube can be considered structurally as the folded state of a nanosheet. In the case of MPNS, it is a highly symmetric, planar and aromatic 2D sheet. By the transmutation of the MPNS into nanotube (MPNT), the planarity as well as aromaticity is lost and as a result the strain is developed into the tubular structure. As a tube with smaller diameter has larger curvature, its strain becomes larger, and on the other hand a tube with larger diameter corresponds to smaller curvature and leads to develop a lesser strain.

In order to access the strain associated in the MPNTs, it is important to calculate the curvature energies (strain energies) of the nanotubes. Curvature energy is defined as the energy required for bending a 2D sheet into a nanotube. The curvature energy ($E_{\rm c}$) is defined as the difference of binding energies between a 2D nanosheet and the corresponding nanotube (Equation 2):

$$E_{c} = E_{BE}(MPNS) - E_{BE}(MPNT)$$
 (2)

where $E_{\rm BE}({\rm MPNS})$ is the binding energy of a 2D planar porphyrin nanosheet and $E_{\rm BE}({\rm MPNT})$ is the binding energy of the porphyrin nanotube constructed from the 2D nanosheet. The curvature energies thus calculated for both ScPNT and TiPNT are presented in Table 2. In fact, curvature energy carries the signature of the mechanical tension of a nanotube. According to the classical elasticity

Table 3. $1/D^2$ and curvature energy (E_c) of the ScPNTs and TiPNTs.

System	Tube name	$1/D^2$ (Å)	$E_{\rm c}~({\rm eV})$
ScPNT	3ScPNT	0.01597	0.228
	4ScPNT	8.766×10^{-3}	0.176
	5ScPNT	5.642×10^{-3}	0.133
	6ScPNT	3.905×10^{-3}	0.089
	7ScPNT	2.857×10^{-3}	0.054
TiPNT	3TiPNT	0.01584	0.193
	4TiPNT	8.505×10^{-3}	0.146
	5TiPNT	5.674×10^{-3}	0.103
	6TiPNT	3.958×10^{-3}	0.065
	7TiPNT	2.892×10^{-3}	0.035

the diameter increases from 7.94 Å to 18.59 Å. For both the cases, the work function increases with the increasing diameter. Furthermore, both kinds of tubes are found to obey classical elasticity behavior. Therefore, we conclude that the nanotubes consisting of metal-induced organic molecules may be used as band gap material for practical technological applications.

Acknowledgments

We want to acknowledge partial support from DST-FIST project: SR/FST/PSI-157/2010 for this work. We are also thankful to Dr. Kavathekar Ritwik for his technical support.

REFERENCES

- 1. (a) Iijima S. *Nature* 1991; **354**: 56–58; (b) S. Iijima S and T. Ichihashi T. *Nature* 1993; **363**: 603–605.
- 2. Deisenhofer J and Norris JR. (Eds.) *The Photosynthetic Reaction Centre*, Vols. I and II, Academic Press: New York, 1993.
- 3. Kadish KM, Smith KM and Guilard R. (Eds.) The Porphyrin Handbook, Academic Press: New York, 2000
- 4. Yang L-N, Lin L-G, Menga AL and Li Z-J. *J. Photochem. Photobiol*, *A* 2019; **369**: 25–33.
- 5. Fu Y, Lu T, Xu Y, Li M, Wei Z, Liu H and Lu W. *Dyes Pigm.* 2018; **155**: 292–299.
- Nazeeruddin MK, Humphry-Baker R, Officer DL, Campbell WM, Burrell AK and Grätzel M. *Lang-muir* 2004; 20: 6514–6517.
- Zhang T, Guan W, Wen S, Ma T, Yan L and Su Z. J. Phys. Chem. C 2014; 118: 29623–29628.
- 8. Senge MO, Fazekas M, Notaras EGA, Blau WJ, Zawadzka M, Locos OB and Mhuircheartaigh EMN. *Adv. Mater.* 2007; **19**: 2737–2774.
- 9. Natale CD, Paolesse R, Burgio M, Martinelli E, Pennazza P and Amico A. *Anal. Chem. Acta* 2004; **513**: 49–56.
- 10. Montanari F and Casella L. (Eds.) *Metalloporphyrins in Catalytic Oxidations*. Kluwer Academic: Dordrecht, Netherlands, 1994.
- 11. Aida T and Inoue S. *Acc. Chem. Res.* 1996; **29**: 39–48.
- 12. Paolesse R, Nardis S, Monti D, Stefanelli M and Di Natale C. *Chem. Rev.* 2017; **117**: 2517–2583.
- 13. Di Natale C, Monti D and Paolesse R. *Mater. Today* 2010; **13**: 7–8.

- Chen C, Tang C, Xu W, Li Y and Xu L. *Phys. Chem. Chem. Phys.* 2018; 20: 9536–9542.
- 15. Luo G, Wang Y and Li Y. Sci. Bull. 2017; **62**: 1337–1343.
- Wan Y, Stradomska A, Knoester J and Huang L. J. Am. Chem. Soc. 2017; 139: 7287–7293.
- 17. Zhao Q, Wang Y, Xu Y, Yan Y and Huang J. *Sci Rep*. 2016; **16**: 31339.
- 18. Hasobe T, Sandanayaka ASD, Wadac T and Araki Y. *Chem. Commun.* 2008; **29**: 3372–3374.
- 19. La DD, Rananaware A, Salimimarand M and Bhosale SV. *ChemistrySelect* 2016; **15**: 4430–4434.
- Ferreira Q, Braganca AM, Alcacer L and Morgado J. J. Phys. Chem. C 2014; 118: 7229–7234.
- 21. Kuang G, Chen S-Z, Wang W, Lin T, Chen K, Shang X, Liu PN and Lin N. *J. Am. Chem. Soc.* 2016; **138**: 11140–11143.
- 22. Summerfield A, Baldoni M, Kondratuk DV, Anderson HL, Whitelam S, Garrahan JP, Besley E and Beton PH. *Nat. Com.* 2019; **10**: 2932.
- 23. Judd CJ, Kondratuk DV, Anderson HL and Saywell A. Sci. Rep. 2019; 9: 9352.
- 24. Wang Z, Li Z, Medforth CJ and Shelnutt JA. *J. Am. Chem. Soc.* 2007; **129**: 2440–2441.
- 25. Zhang P, Chen XF, Lian JS and Jiang Q. *J. Phys. Chem. C* 2012; **116**: 17572–17579.
- 26. Bai X, Zhao E, Wang W, Wang Y, Li K, Lin L, Yang J, Sune H and Wu Z. *RSC Adv*. 2017; **7**: 23812–23819.
- 27. Wang Z, Medforth CJ and Shelnutt JA. *J. Am. Chem. Soc.* 2004; **126**: 15954–15955.
- 28. Wang Z, Medforth CJ and Shelnutt JA. *J. Am. Chem. Soc.* 2004; **126**: 16720–16721.
- Susumu K, Frail PR, Angiolillo PJ and Therien MJ. J. Am. Chem. Soc. 2006; 128: 8380–8381.
- 30. Sedghi G, Esdaile LJ, Anderson HL, Martin S, Bethell D, Higgins SJ and Nichols RJ. *Adv. Mater*. 2012; **24**, 653–657.
- 31. Posligua V, Aziz A, Haver R, Peeks MD, Anderson HL and Grau-Crespo R. *J. Phys. Chem. C* 2018; **122**: 23790–23798.
- 32. Avramov PV, Kuzubov AA, Sakai S, Ohtomo M, Entani S, Matsumoto Y, Eleseeva NS, Pomogaev VA and Naramoto H. *J. Porphyrins Phthalocyanines* 2014; **18**: 552–568.
- 33. Delley B. J. Chem. Phys. 1990; **92**: 508–517.
- 34. Delley B. J. Chem. Phys. 2000; 113: 7756–7764.
- 35. Perdew JP, Burke K and Ernzerhof M. Phys. Rev. Lett. 1996; 77: 3865–3868.

A CRITICAL STUDY ON CHETAN BHAGAT AS A NOVELIST

Rishin Mitra¹, Dr. Priti Banerjee²

1 Research Scholar, Department of English, Dr. A.P.J Abdul Kalam University, Indore, M.P.

2Associate Professor, Department of English, Dr. A. P. J. Abdul Kalam University, Indore, M.P.

ABSTRACT:

The introduction of English education to India by colonial legislation resulted in the emergence of Indian English literature. Numerous Indian English writers have made significant contributions to modern English literature. Fiction is becoming the most influential form of literary expression in English-language Indian literature. The novel is usually regarded as the most appropriate literary vehicle for exploring contemporary experiences and conceptions, and Indian English literature occupies its legitimate place in the literary landscape. Chetan Bhagat, a novelist, is profiled in this paper in a variety of ways.

Keywords: Chetan Bhagat, Literature, Novelist, Legislation, Indian.

INTRODUCTION:

Chetan Bhagat's phenomenal success as a novelist is a marvel of an amazing technology. His management skills, the emergence of thousands of modern private engineering colleges requiring his mastery of simple past tense, his justification of depraved instinctive human actions in the guise of new age realism, and, above all, one word from the great Hindu philosophy known as Prarabdh-Throw a lucky man into the sea, and he will come up with a fish in his mouth Since the beginning of time, the best-selling English language author has been Chetan Bhagat. As the master of young generation feelings, a name and place, both in the hearts of their darling hearts and in society, the legend demands some serious examination and judgement. Five Point Person, The Three Mistakes of My Life, One Night @ The Call Center, Two States of My Marriage Life, and Revolution 2020 are among his five novels, which include adventure, romance, background

music, and expert commentary on financial, political, and educational frameworks [1]. This writing style is widely recognised as one of the main developments happening in the field of novel writing. Since publishing his first novel Five Point Someone in the year 2004, Chetan Bhagat has described the literary taste of maturing book lovers [2].

CHETANBHAGAT IN MODERN ENGLISH LITERATURE:

With the relentless emphasis on the sheer Indians, these writers have effectively smashed the Western tradition of seeing the East as the other, or sub-standard as set out by Edward Said in his Orientalism published in the year 78. The Call Center introduces itself as a trend setter in such a sense of Realism on the basis of urban setting and sophisticated bent by Chetan Bhagat One Night @. Published in 2005, this novel is more or less totally different from those written by Mulk Raj Anand, Raja Rao and the three great authors [3].

R.K. Narayan and other authors in a similar vein. Because of their focus on the crisis of self-problems, these writers attempted to develop a national Indian identity in their fiction. Following in the footsteps of Salman Rushdie, Arundhati Roy, Upamanyu Chatterjee, and Amitav Ghosh, Chetan Bhagat discovers a ready market for English writing in India. Chetan Bhagat is far more daring than the first-year masters, which is to be expected. This audacity is apparent in his portrayal in particular. It's worth noting that the vast majority of the characters portrayed by great Indian writers are, at their core, Indians. In Raja Rao's Kanthapura, for example, Moorthy is an idealist and a supporter of Gandhiyan Ahimsa and Satyagraha who wishes to overcome the traditional caste barriers—as is characteristic of a post-Independence educated Indian [4].

In R.K. Narayan's *Guide*, the character of Raju is a total conversion of his role as a tour guide to that of various Ashrams from Bramhcharya to Sanyas that is in keeping with the traditional Indian idea of purity. The porter boy Munno, in Mulk Raj Anand's *Coolie* points out the reality of the important Indian social system. Thus, it is very much clear that the —trio had their primary task cut out for them-building a national Indian individuality. Contrary to all of this, the characters of Bhagat have basically Indian nonentity about them [5]. The key characters, the six executives of the Call Center — Esha, Radhika, Priyanka, Varun, Military Uncle and Shyam —may in reality belong to any other nationality. In their denial of the typical Indian value system, the surfacing of a new India can be located on India which is worlds apart from the Indian reality

with the exception of the length, which is a score or so more dense pages than the other three novels.


The tale depicts the ideal Indian mentality of rejecting intercaste marriages and the tradition of adhering to an age-old conservative and unworkable attitude. According to the novels, India is a deeply religious country, with older people holding strong religious beliefs and young people finding it difficult to respond. According to Bhagat, India urgently needs to solve the generational divide. The elder generation grew up in a time of scarcity and valued a suffocating social order in which everyone had their own but equal life. With a radical attitude that runs opposite to Indian caste and religion norms, the young are practically a race apart. The novelist expresses his optimism for inter-state marriage as a means of national integration that will significantly increase greater understanding between cultures, resulting in much-needed final unity, the absence of which has been explained by the novelist in My Life's Three Errors as the cause of the chaos in a country known for its tolerance around the world. Revolution 2020 calls for action on India's compromised education system, in which political elites utilize all of their power to line their own pockets rather than rule wisely and serve society. Chetan Bhagat encapsulates the thoughts of a new generation. His characters are not old folks, but rather young people. In his Five Points, the author discusses three IIT convicts. In his novel The Three Mistakes of My Life, the main character is someone, who is accompanied by three pals, whereas in One Night @the Call Centre, the main protagonists are a group of Call Center executives. He is well aware that India has the world's greatest youth population, and he is clever enough to target these inexperienced individuals.

CHETAN BHAGAT: THE ADVOCATE OF IMMORALITY

Chetan Bhagat, despite being widely read, does not convey any message to the nation's youth. None of his characters are heroic, and none of them have attractive human characteristics. The novelist is known for his greatest sellers, not for the creation of any intelligent characters; rather, most of the characters in his works are led by impulse, such as sleep, food, fear, sex, and self, and above all, unusual foolishness, which the money-minded author overvalues everywhere. Wilde, in the critic as Artist has made a witty statement:

The distinction between literature and journalism is that journalism is unreadable; so, there is no

- 3. Sunanda Mongia. Recent Indian Fiction: An Outline in English. In Singh Ram Sewak and Sing Charu Sheel: Indian Literature Continuum History, in English. New Delhi: Atlantic Distributors and Publishers, 1997: p. 213. Printing.
- 4. Naik, M. K. Dimensions of Indian English Literature. New Delhi: Sterling Publishers, 1985: P.99. Print.
- 5. Rao, K. R. The Fiction of Raja Rao. Aurangabad: Parimal Prakashan, 1980: P.144. Print.
- 6. Singh, and Charu Sheel, Ram Sewak and Singh. Spectrum Indian Literature History, in English. New Delhi: Atlantic Distributors and Publishers, 1997: P.127. Printing.
- 7. Behera, Smruti Ranjan. The Literary Style of Mulk Raj Anand. In Indian Writing in English. Vol. III. New Delhi: Atlantic Publishers and Distributors, 1999: P.11. Print.
- 8. Melwani, Murli Das. Themes in Indo-Anglian Literature. Bareilly: Prakash Book Depot, 1977: P.31. Print.
- 9. Khatri, Lal Chhote. "He Who Rides A Tiger: A Socio-Economic Analysis of Bhabani Bhattacharya." In Rajeshwar and Piciucco Studies in Indian Literature in English. Vol. I. New Delhi: Atlantic Publishers, 2000: p. 60. Printing.
- 10. Melwani, Murli Das. Themes in Indo-Anglian Literature. Bareilly: Prakash Book Depot, 1977: p.31. Print.
- 11. Verma, Mukesh Rajan. "India English Novel since 1985." In Verma, M. R. and Agarwal, K. A: Reflections on Indian English Literature. New Delhi: Atlantic Publishers and Distributors, 2002: p.1. Print.
- 12. Prasad, Amar Nath. Indian Novel in English: Critical Perspective. New Delhi: Sarup & Sons, 2000: P.112. Print.
- 13. Bhatt, Indira and Alexander, Suja. Arun Joshi's Fiction: A Critique. New Delhi: Creative Books, 2001: p.11. Print.
- 14. Juliet Gardiner, (Ed.) Introduction. What is History Today? Ed. Juliet Gardiner. London: Macmillan Education, 1986: p.1. Print.
- 15. D.B.Macaulay. "History and literature," The Varieties of History. Fritz Stern. New York: The Word Publishing Company, 1970: (ed.) p.72. Print.



Our Guest - Referees

Prof. Basudeb Chakraborti (Retd.), Kalyani University, W.B.

Prof. Bishnu Charan Dash, Assam University

Prof. Hitesh D. Raviya, The Maharaja Sayajirao University of Baroda

Prof. K. Muthuraman, Annamalai University

Prof. Kalpana Purohit, J.N.V. University, Jodhpur, Rajasthan

Prof. Prasanna Sree, Andhra University

Prof. Mukta Mahajan, North Maharastra University

Prof. S. Chelliah, Madurai Kamaraj University

Prof. Pradip Kumar Patra, Bodoland University

Prof. Nigamananda Das, Nagaland University

Dr. Rajesh V. Basiya, KSKV Kachchh University

Dr. Vandana Rajoriya, Dr H S Gour University, Sagar, M.P.

Dr. Krushna Chandra Mishra, Rajiv Gandhi University, Itanagar

Dr. Bhagyashree Varma, University of Mumbai

Prof. Mallikarjun Patil, Karnataka University

Prof. Aparajita Hazra, SKB University, Purulia, W.B.

Prof. Rosaline Jamir, NIT, Nagaland

Prof. Rebecca Haque, University of Dhaka, Bangladesh

Dr. Prasenjit Panda, Guru Ghasidas University, Chhatisgarh

Dr. Khem Raj Sharma, The Central University of Himachal Pradesh

Dr. S R Moosavinia, Shahid Chamran University of Ahvaz, Iran

Dr. Keshab Sigdel, Tribhuvan University, Nepal

Dr. Kusha Chandra Pradhan, V N College, Jajpur Road, Odisha



A Peer-Reviewed Journal of Multidisciplinary Studies UGC - CARE listed vide Sl. No. 168, Gr. D March & June 2020 Vol. XXIV No. I & II

Chief-Editor

Rtn. Udaya N. Majhi, D. Litt

Board of Editors

Dr. R. Sheela Banu, Sri Gobinda Sahoo. Dr. Chitta R. Bhoi, Dr. Pradeep K. Debata, Dr. Radhashyam Dey, Dr. Sheila Roopkumar

Managing Editor

Ms. Namita Sutar

Design & Layout

Sri Hemanta Kr. Patra. Jajpur Town Print-Tech Offset Press, Bhubaneswar

Cover Art

Title : On the Path to Wisdom Artist : Kala Ratn Sonjaye Maurya Sir J.J. Institute of Applied Art, Mumbai, Maharastra

Correspondence Address -

H.O: NARANPUR, Post: KODANDAPUR, Via: DEVIDWAR Dist.: JAJPUR, ODISHA, INDIA, PIN Code-755007

Bhubaneswar Office: Qrs. No. D-17, Unit-6, Bhubaneswar - 751001. Delhi Office: H-97, Gyan Mandir Road, Jaitpur Extn., Ph.-I, Badarpur, New Delhi - 110044

e-mail: rockpebbles 2007@rediffmail.com / rockpebbles 2010@gmail.com

website: www.rockpebblesindia.com

Cell - 9437009135 / 7978238911 / 9437449490, WhatsApp-9861012630

about the Journal

ROCK PEBBLES R.N.I. No: 48173/89

ISSN: 0975-0509. E-ISSN: 2230-8954

UGC-CARE No. 168 (Gr-D) is published monthly.

Editorial office at - Naranpur.

Post: Kodandapur, Via: Devidwar Dist - JAJPUR, Odisha, India - 755007

e-mail: rockpebbles2007@rediffmail.com rockpebbles2010@gmail.com

website: www.rockpebblesindia.com

Subscription Fees

Annual - Rs. 1000/- (Institutions) Lifetime - Rs. 10,000/-, (12 years)

Subscription fees should be deposited through NEFT or online in the following SB Accounts of **ROCK PEBBLES:-**

Canara Bank, Rambagh Branch, A/c No: 1676101011729, IFSC - CNRB0001676.

Bank of India, JAJPUR Town Branch A/c No. 51201011000396, IFSC - DKID0005120,

Indian Bank, Ankula Branch, A/c No: 6008953666, IFSC - IDIB000A080

Indian Overseas Bank, JAJPUR Town, A/c No:

262901000000067, IFSC - IOBA0002629 We also accept Bank Draft in favour of ROCK PEBBLES payable at State Bank of India, JAJPUR Town Branch, IFSC - SBIN 0000094. We don't accept cheques. Foreign subscribers are requested to remit subscription fees by International Money order to the Managing Editor. We receive research papers prepared as per latest version of MLA guidelines. Deadlines for submission of papers:- for January, February & March issue - 1st January to 10th January. For April, May, June issue - `1st April to 10th April. For July August, Sept issue - 1st July to 10th July. For October, November, December issue - 1st October to 10th October. On principle, we don't publish any writer consecutively. A Literary Journal has no funds of its own. Hence, all contributors are requested to subscribe the Journal for its survival. All rights are reserved by the publisher. Nothing in this publication may be reproduced without permission of the publisher. The pages in Rock Pebbles are forums for the authors, who write without editorial interference. The Editors are grateful for the opportunity to consider unsolicited research papers.

Editor speaks.....

Literature is always believed to be reflecting the society in different ages and genres. The pangs and panics, the trials and tribulations, the challenges and opportunities of life have been the co-travellers in the course of human progression. Celebration of successful episodes and expression of grief and frustration at the loss of targeted goals have remained the synonym of life. In the present day, the Corona pandemic panic has become a nightmare of human civilization. Literature is replete with the themes dwelling on epidemics and pandemics. And the renditions of heart rending episodes of the people have left indelible impression in the pages of history. Human civilization cannot forget the heart throbbing incidents that occurred during partition of India resulting in migration of people from one part of the country to the other for the safety and wellbeing of their families. The Pulitzer Prize winning picture of 'Starving Child and Vulture' (1993) of Kevin Carter reflecting the deplorable life during the famine in Sudan had once moved the whole world. The present pandemic has resulted in innumerable incidents that seem simply stories on the pages of books or sketches on canvas – millions of workers turning jobless, hoards of workers on foot covering hundreds of kilometers, wife losing husband, toddler playing hide and seek with the dead mother's sari, mother pulling the sleeping son atop a trolley bag, minor carrying the parents on a rickshaw, husband dragging the pregnant spouse on a self prepared toy trolley, father substituting the bullock in pulling the cart carrying his family, train running over the sleeping pedestrians on track, patients in developed countries sleeping beside numerous corpses, hoards of corpses getting cremated together and above all the whole world being locked down. The practice of social distancing, isolation and quarantine are given priority to check Covid-19 from spreading in an age when the world is a global village. The virus has taught the world to be united in waging a war against it with the motto "Vasudheiva Kutumvakam". In a state of the world coming back to the track, The Rock Pebbles family wishes its contributors, readers and well-wishers a healthy, safe and creative life.

-Editor

CONTENTS

	Page
Editorial	ii
Neither being Object nor being Subject: a Backward Movement from Lacanian	
Symbolic Stage to Pre-oedipal Stage in Han Kang's Novella <i>The Vegetarian</i>	07
Prasenjit Panda Malki palkara izara iza I.M. Gartana iza Tila Gli ilila ada Gartana iza I.M. Gartana iza Tila Gli ilila ada Gartana iza I.M. Gartana iza Tila Gli ilila ada Gartana iza I.M. Gartana iza Tila Gli ilila ada Gartana iza I.M. Gartana iza Tila Gli ilila ada Gartana iza I.M. Gartana iza Tila Gli ilila ada Gartana iza I.M. Gartana iza Tila Gli ilila ada Gartana iza I.M. Gartana iza Tila Gli ilila ada Gartana iza I.M. Gartana iza Tila Gli ilila ada Gartana iza I.M. Gartana iza Tila Gli ilila ada Gartana iza I.M. Gartana iza Tila Gli ilila ada Gartana iza I.M. Gartana iza Tila Gli ilila ada Gartana iza I.M. Gartana iza Tila Gli ilila ada Gartana iza I.M. Gartana iza Tila Gli ilila ada Gartana iza I.M. Gartana iza Tila Gli ilila ada Gartana iza I.M. Gartana iza Tila Gli ilila ada Gartana iza I.M. Gartana iza Tila Gli ilila ada Gartana iza I.M. Gartana iza	07
Multiculturalism in J.M.Coetzee's <i>The Childhood of Jesus</i>	1.5
P.C. Kambodia	15
Socio-Cultural Realism: A Humanistic Self of Jayanta Mahapatra's Poetry	2.4
Mrinal Kanti Das	24
Writing Self, Writing Gender, Writing Culture: Devaki Nilayangode's <i>Antharjanam</i>	
Asha Susan Jacob	31
Shashi Deshpande's Short Stories: A Study in Major Thematic Concerns	45
Baijnath Gupta	45
Migration and Marginalization: Inside-Outsider Dichotomy	
in Siddhartha Deb's The Point of Return	57
Ali Ahmed & Sivasish Biswas	57
Beauty and Strangeness of Landscape and Culture:	
An Ecocritical Study of D. H. Lawrence's Sea and Sardinia	66
Soumitra Mukherjee	66
Politics of Patriarchy, Gender and Caste Hegemony:	
A Feminist Reading of Balarama Das's Maha Lakshmi Purana	70
Bikash Chandra Dash	72
Significance of Literature in the Third Millennium	02
P. Madhan	82
Effectiveness of Scaffolding in Teaching Writing	90
Chitra. S	89
A Study of NarrativeTypes in Harry Potter Films	06
A. Abisha & Sweta Mukherjee	96
Treatment of Ecology and Environment in Literature with	
Special Reference to Women Writings in Maharashtra	100
Rajendra D. Gholap	102
A Collage of Colorful and Glittering Natural Elements in the Poems of Pablo Neruc	
Arindam Patra & Shukla Banerjee	109
Interpretation of Eco-Feminism in Indian Conftext	115
Sanghamitra Swain	115
A Study on Portraiture of Men in the Fictional World of Kavery Nambisan	100
Jenniffer. L & K. Lavanya	120
Displacement and Search for Identity: An Analysis of	
Asif Currimbhoy's the Refugee	1.00
Survatapa Nath & Saugata Kumar Nath	128

Portrayal of Women in Literature in English and Bengali films: A Quest for Converging and Diverging Ideologies

Tamali Neogi

Through a detail thematic analysis of three texts and three Bengali films (not adaptions) which from the aspect of time are linked to three waves of feminism, the author tries to find the paths of convergence and divergence between the ideologies developed in literature and their plausible reflection in Bengali films in relation to the portrayal of women. Interesting is the finding to see that women in Bengali films are portrayed in a more positive mode than in literature in English, which further is supposed to create a 'correct' impression about women, mostly in Bengali society and hopefully nationwide because of its greater reach as a medium.

Key words: literature, film, women, ideologies-converging, diverging

"In general, divergence of readings is more interesting than convergence...."

Jonathan Culler, The Pursuit of Signs, 51.

Literature and film do essentially share certain common aspects as both of them are super structures reflecting reality. Not surprisingly, both, the author and the director, at a specific historical period, may share the same goals and ideologies. "Cinema and literature constantly tend both to converge and to diverge, and not only in the case of film adaption" (Ed. Casetti 1999). However, the portrayal of women in cinema and literature is the biggest cliché to be addressed by the feminist literary criticism. Eventually in Indian context (Indian history of feminism traditionally indicates a division into three phases _first phase ranging from 1850s to 1915, the second from 1915 to 1947 and the third one from 1947 onwards), because of variations at the degree of growth, the history of feminism does not always reflect the same parameters of development as maintained in the westernized history of feminism, categorized into first(19th and early 20th century), second(up to 1970s) and third(1980s to 2012)waves. Viewing the portrayal of women in Bengali films and literature in English, the author of the present paper wishes to examine two specific aspects as follow: How do post-independent Bengali films(Bengali talkies got started in 1931 and in different opinion 1934) reflect the attitude of women towards acquiring their rights and moreover

Rock Pebbles: ISSN 0975 - 0509 March & June 2020 / P. 379

Draupadi) is tortured and raped throughout that night. After the brutalities, Dopdi doesn't complain or wail or behave like a helpless victim. In the morning she simply refuses to put on clothes. She walks naked towards Senanayak, the army chief, in the open daylight, very uplifted and straight. 3-The message of the short story to the author is, women should not view their body as point of weakness but that one of strength as that of Kali. Dopdi uses her "muscularity" by using her 'toned' body as a weapon against the army. Army men rape Dopdi incessantly throughout the night. In the next morning Dopdi converts her body into a revenge body and she successfully uses it as a weapon against the army chief, the agent of torture.

"Parama" (1984), which is said to be the most feministic film of the director, is made to celebrate womanhood and the concept of new, free woman. The story, the script, the symbolic pattern lead the author to the following conclusions:1-Parama is subjected to gender oppression in the familial context; her capabilities in music and her sexual desires are strongly suppressed by her family. 2-In main stream society, in an affluent middleclass family, a woman is respected as goddess till she submits to all its rules and performs all of her roles _in the context of the film, a daughter-in -law, a wife and a mother _in an uncomplaining manner(symbolically presented by the Durga Puja celebration). 3- The film raises the question "are these contexts are enough to define her entire existence to the exclusion of her independent identity? "(Ed. Ghosh and Bose 1996). The film raises another question whether a woman who has so far performed all the roles successfully, has any right to be happy in her own way or not? And most importantly the other question is asked too that is, can a woman at all depend on a man to fulfill herself? The probable answer is 'no' as at the end it no longer matters to Parama whether Rahul who vanishes all of a sudden can be traced or not. The newspaper cutting, containing a report on Rahul's activity is symbolically just blown away in the air and Parama does not try a bit to have a hold on that. 4- The double-standardness of society on gender issue inside home, has been the most significant agenda of second wave feminists worldwide. Whatsoever, the film raises this question as to how a man who continuously mix business with sexual pleasure(be it wife or secretary) and himself occasionally tries to seduce girls (during business trips), can pose such as having high moral standards? Parama significantly confronts her husband with this question: "Didn't you ever commit a mistake?" 5- The condescending attitude of Subhash Chowdhury towards Parama(for instance while he talks with her over telephone, being at the business trip) reminds the author of Trovald Helmer's attitude towards Nora. Isn't it high time that a grown up woman should be taken by her male counterpart not as child-wife but a degree more seriously? 6- The next question that is asked is, whether a woman is only entitled to enjoy as much independence as is permitted by her family members or not? And furthermore, what is independence without economic independence? Parama comes to accept the job of a saleswoman finally, offered to her by her friend Sheela. 7- The film gives a caution that while seeking fulfillment at the outside world, a woman is to remember that it is full of the possibilities of betrayals, "sexual exploitation in the name of liberation" (Ed. Ghosh and Bose 1996). 8- The film even gives a lesson to the patriarchal society that on

Rock Pebbles: ISSN 0975 - 0509 March & June 2020 / P. 382

Works Cited

- Anonymous Author, "Feminist Analysis of *The Glass Menagerie*". English Literature Essay in https:// www. Ukessays.com/ essays/English literature 5.12.16.
- Casetti, Francesco(ed.), Theories of Cinema 1945-1995. University of Texas Press, 1999.
- Culler, Jonathan, *The Pursuit of Signs: Semiotics, Literature, Deconstruction.* Cornell University Press, 2002.
- Dattani, Mahesh, Bravely Fought the Queen. Penguin Books India, 2003.
- Devi, Mahasweta, "Draupadi" in Breast Stories. Translated by Gayatri Chakravorty Spivak. Calcutta: Seagull Books, 2010.
- Ghosh, Bishnupriya and Binda Bose(ed.), *Interventions: Feminist Dialogues on Third World Women's Literature and Film*. Routledge, 1996.
- Ghosh, Rituparno, In www. News18.com. 28th March, 2010.

Rock Pebbles: ISSN 0975 - 0509

- Indumathi and Umamaheswari, "Sensitive of Women Empowerment in The Glass Menagerie by Tennessee Williams". Scope, vol.4, Issue 3,(145-151) 2018.
- Macdonald, Alison, "Real" and "Imagined" Women: A Feminist Reading of Rituparno Ghosh's Films. Department of Anthropology 14 Taviton Street, London
- Mitra, Sumit, "Aparna Sen's Parama is a Complex Symphony of Sex and Womanhood". India Today Magazine, 31st October, 1985.
- Robinson, Andrew, "Satyajit Ray: A Moral Attitude". Sight and Sound, updated 24th Nov, 2016.
- Trujillo, Alexandria, "Feminist Analysis of *The Glass Menagerie*". English Literature Essay, in https://www. Ukessays.com 5.12.2016.
- Williams, Tennessee, *The Glass Menagerie*. New Directions Paperback, 1999.

Dr. Tamali Neogi, Assistant Professor in English, Gushkara Mahavidyalaya, Gushkara, Purba Burdwan, West Bengal

March & June 2020 / P. 387

Strangers "here and everywhere": the Social Discourse in the Literature of Partition

Tamali Neogi

"Many besides Angel have learnt that the magnitude of lives is not as to their external displacements but as to their subjective experiences."

Thomas Hardy, Tess of the D'Urbervilles

Abstract

The paper aims to focus how in a literary text, (here Sunil Ganguli's *East West*) in contrast to any historical record, that is perceived to be distorted at times, through the subjective experiences of East Bengali refugees in West Bengal, a truthful account of dislocation and the consequent human tragedy caused by partition is created. How on part of the refugees, nostalgia for lost homeland causes inhibitions in developing the sense of belongingness to the new land is examined here in detail. To what extent the resettlement becomes a terribly problematic issue because of some crucial socio-political causes like Central Government's discrimination against them, the hostile and unwelcoming attitude of the locals towards them, is relevantly discussed here. Furthermore, the refugees' changing attitudes to their lost homeland and the place of migration over generations are captured here alongside their struggles to establish new identities at the foreign soil. More importantly, the author has tried to find out whether the displacement creates more challenges for the refugees in attaining new cultural identities in a new land or not, that is in other words, whether the displaced East Bengali community has to undergo the journey through the 'in-between space' of cultural hybridity or not (it happens to be a related crisis of dislocation), is the other major concern of the present paper.

Keywords: displacement, nostalgia, relocation, cultural identity

In August 1947, the subcontinent was partitioned into two independent nation states which immediately caused one of the greatest migrations in human history. The rearrangement of the map unleashed a torrent of bloodshed and violence scarcely seen before or since. An estimated fifteen million people were displaced with close to two million killed. Thus Partition forces millions of people to choose the life of exile. It is rightly said that

"Partition is central to modern identity in the Indian subcontinent" (Dalrymple 2015). "Partition literature" embodies the pathos of dislocation, the insight of hardships that the common innocent people faced and endured. In his editorial in *The Pakistan Times*, 1947, Faiz Ahmad Faiz observes: "The Muslims have got their Pakistan, the Hindus and Sikhs their divided Punjab and Bengal, but I have yet to meet a person, Muslim, Hindu or Sikh who feels enthusiastic about the future. I can't think of any country whose people felt so miserable on the eve of freedom and liberation." Partition writers have tried to record the loss of home and identity, trauma and violence that people undergo during and after partition. There have been significant engagements with it in Bengali novels that throw light on the efforts of the East Bengali refugees to rehabilitate themselves in West Bengal. The author here has tried to understand the real nature of the crises of these displaced people.

To know the essential features of the existence of the marginal people the author's proposition is to explore the experience of the East-Bengali refugees through a literary text and not through historical records because History is, as perceives Butalia, largely "statecentric and nationalistic" (Butalia 1998) whereas literature is people centric in examining the lives of common, ordinary and marginalized people. Dr. Asaduddin says: Partition is "one of the most massive demographic dislocations in history, with its attendant human tragedy... it defies chronicles to come to grip with it in all its dimensions" (Ganie and Rathor 2016). Though the great Indian national leader Mahatma Gandhi was all against partition, his ultimate comment on partition is "Partition is bad. But whatever is past is past. We have only to look to the future" (Nix 2013). But to a poet who experiences partition, "Present means past." (My translation, "Ak shringa gandar o nartaki" by Faiz Ahmed Faiz). Thus dichotomy persists to be there between the prevalent political history of a phenomenon and literature reflecting that in its own way. Just before Partition Gandhi says in an interview: "The question of the exchange of population is unthinkable and impracticable. This question never crossed my mind....The logical consequence of any such step is too dreadful to contemplate" (Ajgaonkar 2002). The author tries to explore the 'dreadful' subjective experiences of the displaced individuals from various dimensions, keeping in view the related aspects of timelessness and ambivalence of belongingness, nostalgia, confused spatial zones of existence, split identities, hybridity and the question of nation formation beyond boundaries, as are found in Sunil Ganguli's East-West. We are to remember that Partition does not mean the same for Punjab and Bengal as is aptly pointed out by Rituparna Ray (Ray 2009). The author further proposes to examine how does Sunil's East-West besides capturing the consequences of Partition, also gives us a most poignant portrayal of the plight of East-Bengali refugees, the victims of severe injustice.

- Ghosh, Subhashri. "Representation of Forced Migrants: A Case Study of the East Bengali Migrants to West Bengal". *Conserveries Memorielles*, 2013.
- Hall, Stuart. "Cultural Identity and Diaspora." Identity, Community, Culture, Difference. Ed. Jonathan Rutherford. London: Laurence and Wishart, 1990.
- Hardy, Thomas. Tess of the D'Urbervilles. Signet Classics, 1999.
- Nix, Elizabeth. "6 Things You Might Not Know About Gandhi". www.history.com updated August 31, 2018/ original January 30, 2013.
- Pakrashi, Kanti B. "Rajarhat Thana Elakai Janata, Udbastu ebong Police r Madhey
- Khandyauddha'', Jugantar, 27 June, 1960.
- Paul, Joginder. Sleepwalkers. New Delhi: Katha, 2001.
- Ray, Rituparna. "The hungry tide. Bengali Hindu Refugees in the sub-Continent." *The Newsletter*. 59: 2009.
- Said, Edward. Representation of the Intellectual, New York: Vintage Books, 1996.
- Woodward, Kathryn. Ed. *Identity and Difference*. London: Thousand Oaks, Calif.: Sage in association with the Open University, 1997.
- Zhou, Min. "The Transcription of Identities: A Study of V.S. Naipaul's Postcolonial
- Writings", Cultural Studies, July 2015.

2020-21



Quantum Physics Letters
An International Journal

http://dx.doi.org/10.18576/qpl/Quantum_physics_letters

Quantum Anharmonic Oscillator with Velocity- and Position-Dependent Anharmonicities: an Exactly Solvable Model under Rotating Wave Approximation

Swapan Mandal, Monojit Kora, Dolan Krishna Bayen, Arjun Mukhopadhyay and Kartick Chandra Saha

Department of Physics, Visva-Bharati, Santiniketan-731235, India

Received: 2 May. 2020, Revised: 2 Jun. 2020, Accepted: 2 Jul. 2020

Published online: 1 Aug. 2020

Abstract: The electromagnetic field coupled to a nonlinear medium of having nonvanishing polarizations and magnetizations could be modeled as a classical anharmonic oscillator with velocity- and position-dependent anharmonicities. The Hamiltonian corresponding to the quantum anharmonic oscillator with velocity- and position-dependent anharmonicities is obtained from the knowledge of its classical counterpart. Under rotating wave approximation, the solution of the oscillator with q - dependent anharmonicities exhibit the shifts of the resonance peak frequency. Interestingly, the shifts of the resonance peak of the oscillator due to the q - dependent anharmonicity is opposite to those of the corresponding shifts due to the p - dependent anharmonicity. Therefore, the shifts of the resonance peak frequency asserts the presence of particular anharmonicity as well (i.e. p - or q - type)

Keywords: Quantum anharmonic oscillator; Normal ordered form; Rotating wave approximation.

1 Introduction

The model of a simple harmonic oscillator (SHO) arises when a particle moves under the action of a restoring force. The SHO model is an ideal one and is extremely useful for the explanation of basic physics. However, for real physical systems, the inclusion of damping and or anharmonicities are inevitable. In the investigation, we neglect the damping altogether. By anharmonic oscillator, we normally mean the presence of q - dependent (q is the position coordinate of the oscillator) anharmonicity. Because of the wide range of applications and of the fundamental nature of the problem, the problems of anharmonic oscillator have attracted people from various branches of physics [1-8]. In addition to the q-dependent anharmonicity, we often encounter the p-dependent (p is the velocity of the oscillator with rest mass unity) anharmonic contribution due to the relativistic correction of the kinetic energy term [9-11]. Now, the Hamiltonian of a classical oscillator with unit mass and unit frequency with q - dependent and p-dependent anharmonicities is given by

$$H = \frac{p^2}{2} + \frac{q^2}{2} - k_1 p^{2l} + \lambda_1 q^{2m}$$
 (1)

where k_1 and λ_1 are small positive constants. Of course, the Hamiltonian (1) is extremely simple in structure since we neglect the coupling between k_1 and λ_1 if any. Note that $l \ge 2$ and $m \ge 2$ are integers. For $\lambda_1 = 0$ $(k_1 = 0)$, the equation (1) corresponds the Hamiltonian of an l(m) - thp(q) – dependent anharmonic oscillator with anharmonicity. Now, the quantum mechanical counterpart of the Hamiltonian (1) is obtained by the replacement of the classically conjugate position q(t) and momentum p(t) by their corresponding operators. During the passage from classical anharmonic oscillator governed by the Hamiltonian (1) to the corresponding quantum mechanical oscillator, the fundamental equal time commutation relation between the position and momentum operators should be respected. Depending upon the problems of interests, we solve the quantum anharmonic oscillator in two different formalism. In Schrödinger formalism (SF), the time development of the eigenfunction and hence the energy eigenvalues are obtained. On the other hand, the Heisenberg formalism (HF) gives rise to the time development of the operators. Most of the problems involving quantum anharmonic oscillators are solved under SF. However, the quantum anharmonic oscillator under HF still unexplored to its full

^{*} Corresponding author e-mail: swapanvb@rediffmail.com



In spite of the complicated nature of the analytical expressions (17) and (18), it is possible to adopt an approximate method to obtain the analytical solution to the Hamiltonian (17). However, it is our purpose to explore the analytical solution of the oscillator by neglecting the non-conserving energy terms. In order to obtain an exact analytical solution to the above Hamiltonian (17), we use the *rotating wave approximation* (RWA). The idea behind the RWA is to remove the fast rotating terms from the Hamiltonian (17). Removal of the fast rotating terms also ensure the conservation of the total energy. Under the RWA, the Hamiltonian (17) reduces to

$$\hat{H} = \hat{a}^{\dagger} \hat{a} - \frac{k}{l} \hat{a}^{\dagger l} \hat{a}^{l} + \frac{\lambda}{m} \hat{a}^{\dagger m} \hat{a}^{m}$$

$$- \frac{k_{1}}{2^{l}} \sum_{r=1}^{l} (2r-1)!!^{2l} C_{2r}^{2l} C_{l-r} \times \hat{a}^{\dagger l-r} \hat{a}^{l-r}$$

$$+ \frac{\lambda_{1}}{2^{m}} \sum_{r=1}^{m} (2r-1)!!^{2m} C_{2r} \times {}^{2m} C_{m-r} \hat{a}^{\dagger m-r} \hat{a}^{m-r}$$

$$(22)$$

where $k=\frac{k_1 \times \{1\cdot 3\cdot 5\cdot 7\cdot 9\cdot \cdots \cdots (2l-1)\}}{(l-1)!}$ and $\lambda=\frac{\lambda_1 \times \{1\cdot 3\cdot 5\cdot 7\cdot 9\cdot \cdots \cdots (2m-1)\}}{(m-1)!}$ are proportional to k_1 and λ_1 and are called the anharmonic constants for p-dependent and q-dependent anharmonic oscillators respectively. The last two terms under summation signs appear due to the ordering of the field operators in normal form. These terms are proportional to k_1 and k_1 respectively. Upon dropping the terms under summation signs, the Hamiltonian (22) reduces to the following form

$$\hat{H}_c = \hat{a}^{\dagger} \hat{a} - \frac{k}{l} \hat{a}^{\dagger l} \hat{a}^l + \frac{\lambda}{m} \hat{a}^{\dagger m} \hat{a}^m \tag{23}$$

For l = 0, the equation (23) corresponds the Hamiltonian for a m - photon anharmonic oscillator [17-19]. Interestingly, this Hamiltonian is widely used to investigate the squeezing, phase properties and other nonclassical properties of the coherent light coupled to the m-photon anharmonic oscillator [17-19]. By analogy, for $\lambda = 0$, the equation (23) corresponds the Hamiltonian for a l-photon anharmonic oscillator. Of course, the nature of anharmonicities in these two cases are completely different. Admittedly, under Schroedinger formalism, Maduemezia [9-10] obtained the solution of an oscillator with p - dependent anharmonicity. However, under Heisenberg formalism, the solution of an oscillator with p-dependent anharmonicity is yet to be explored. In this way, the present investigation is a first one which takes care both these p-dependent and q - dependent anharmonicities. Now, the equation of motion for the annihilation operator \hat{a} corresponding to the Hamiltonian (22) is given by

$$\dot{\hat{a}} = -i\hat{O}\hat{a} \tag{24}$$

where the operator

$$\hat{O}(t) = 1 - k\hat{a}^{\dagger l - 1}\hat{a}^{l - 1} + \lambda \hat{a}^{\dagger m - 1}\hat{a}^{m - 1}$$

$$- \frac{k_1}{2^l} \sum_{r=1}^{l} (l - r)(2r - 1)!!^{2l}C_{2r} \times {}^{2l}C_{l - r}\hat{a}^{\dagger l - r - 1}\hat{a}^{l - r - 1}$$

$$+ \frac{\lambda_1}{2^m} \sum_{r=1}^{m} (m - r)(2r - 1)!!^{2m}C_{2r}$$

$$\times {}^{2m}C_{m - r}\hat{a}^{\dagger m - r - 1}\hat{a}^{m - r - 1}$$
(25)

is constant of motion $(i.e[\hat{H},\hat{O}] = 0)$. The time independent nature of the operator $\hat{O}(t) = \hat{O}(0)$ helps us to find the exact solution to the differential equation involving the annihilation operator \hat{a} (24). The corresponding solution is given by

$$\hat{a}(t) = \exp[-it\hat{O}(0)]\hat{a}(0) \tag{26}$$

Obviously, the solution for the creation operator \hat{a}^{\dagger} follows immediately by taking the Hermitian conjugate of the equation (26)

$$\hat{a}^{\dagger}(t) = \hat{a}^{\dagger}(0) \exp[it\hat{O}(0)] \tag{27}$$

The equations (26) and (27) could be used to establish that the relation (16) is valid indeed. By using the equations (14), the position and momentum operators are easily calculated to obtain the solution of the quantum oscillator governed by the Hamiltonian (23). Clearly, the solutions (26), (27) along with the operators $\hat{q}(t)$ and $\hat{p}(t)$ could be used to investigate the quantum statistical properties of the radiation field coupled to a nonlinear medium of having q- and p- dependent anharmonicities. Of course, these studies are altogether different issues and we do not have any intention to discuss here. Now, we rearrange the term $\hat{a}^{\dagger m}\hat{a}^m$ in the following convenient form

$$\hat{a}^{\dagger m} \hat{a}^{m} = \hat{a}^{\dagger} \hat{a} (\hat{a}^{\dagger} \hat{a} - 1) (\hat{a}^{\dagger} \hat{a} - 2) \cdots (\hat{a}^{\dagger} \hat{a} - \overline{m - 1})$$
 (28)

where $m \ge 1$ is an integer. In terms of the number state basis, we calculate the expectation values of the operator $\hat{a}^{\dagger m}\hat{a}^m$

$$\langle n|\hat{a}^{\dagger m}\hat{a}^{m}|n\rangle = n(n-1)(n-2)\cdots\cdots(n-\overline{m-1})$$

= $n!/(n-m)!$ (29)

where n is the eigenvalue of the number operator $\hat{a}^{\dagger}\hat{a}$ corresponding to the eigenstate (number state) $|n\rangle$. By using the equations (14) and (26), the time evolution of the position and momentum operators of the oscillator under investigation may also be found. It is possible to calculate the dipole moment matrix elements from the knowledge of the position operator. The shifts of the frequency of the oscillator may also be evaluated from the knowledge of the dipole moment matrix elements. As a matter of fact, the shift of the frequency of the oscillator may also be obtained from the knowledge of the matrix elements $\langle n|\hat{a}(t)|n+1\rangle$. Hence, we have

$$\langle n|\hat{a}(t)|n+1\rangle = \sqrt{n+1}\exp(-it\,f) \tag{30}$$





Quantum Optics, Laser Spectroscopy, Atomic and Molecular Physics.

Monojit Kora is a Ph.D student at the Physics Department, Siksha Bhavana (Institute of Science), Visva-Bharati, Santiniketan-731235,

West-Bengal, India. He received the Master degree in Physics in 2012. His main research interests are

Dolan Krishna Bayen
is a Ph D student at the



bolan Krishna Bayen
is a Ph.D student at the
Physics Department,
Siksha Bhavana (Institute
of Science), Visva-Bharati,
Santiniketan-731235,

West-Bengal, India. He received the Master degree in Physics in 2014 and his main research interests are

Quantum Optics, Quantum Information Theory, Mathematical Physics, Laser Spectroscopy, Atomic and Molecular Physics.



Arjun Mukhopadhyay is an Assistant Professor of Physics at Raja Narendralal Women's College, Khan Midnapore, West-Bengal, India. He is currently pursuing Ph.D his the Department of Physics, Siksha Bhavana (Institute of Science), Visva-Bharati

University, West Bengal, India. The area of his research interest is Quantum Optics and Quantum Information Theory.



Kartick Chandra Saha Assistant is an Professor in Physics at the Department of Physics, Mahavidyalaya, Gushkara Burdwan University, West-Bengal, India. and he is also a Ph.D student at the Physics Department, Siksha Bhavana (Institute of Science), Visva-Bharati,

Santiniketan-731235, India. His main research interests are Quantum Optics and Quantum Information Theory.

Nonlinear effects on the dynamics of quantum harmonic modes coupled through angular momentum

N Canosa^{1,*}, R Rossignoli^{1,2}, Javier García¹, Swapan Mandal^{1,3} and Kartick Chandra Saha³

- ¹ IFLP-CONICET and Departamento de Física, Universidad Nacional de La Plata, C.C. 67, La Plata (1900), Argentina
- ² Comisión de Investigaciones Científicas (CIC), La Plata (1900), Argentina
- ³ Department of Physics, Visva-Bharati, Santiniketan-731235, India

E-mail: canosa@fisica.unlp.edu.ar

Received 22 April 2020, revised 12 August 2020 Accepted for publication 28 August 2020 Published 7 October 2020



Abstract

We investigate nonlinear effects on the dynamics of entanglement and other quantum observables in a system of two harmonic modes coupled through angular momentum. The nonlinearity arises from a Kerr-type anharmonic term in each mode. The emergence and evolution of entanglement, non-Gaussianity, photon number, photon antibunching and squeezing are examined for different initial coherent product states and couplings, through exact diagonalization in a truncated basis. It is shown that the anharmonic terms, even if weak, can lead to very significant effects for such initial states, considerably enhancing and stabilizing entanglement and leading to a non negligible non-Gaussianity of the evolved states. They also affect other observables, stabilizing the dynamics after an initial transient regime, for not too small initial average populations of each mode. Analytic short-time approximate expressions are also provided.

Keywords: quantun dynamics, coupled harmonic modes, nonlinear effects, quantum entanglement

(Some figures may appear in colour only in the online journal)

1. Introduction

Nonlinear effects can lead to the development of non trivial phenomena in many distinct scenarios. In the field of quantum optics nonlinear processes give rise, for instance, to spontaneous parametric down conversion [1], a fundamental tool for generating entangled photons and hence of most importance in the field of quantum optics [2] and quantum information [3, 4]. Another well known process associated with nonlinearity is the Kerr effect [1, 2, 5], which plays a fundamental role in the emergence of a wide variety of nonclassical phenomena. Kerr nonlinearities were employed for generating squeezing in optical fields [5–8] and for obtaining macroscopic coherent states superpositions ('Schrödinger cat states') [9–12],

entangled coherent states [13, 14] and Bell-type states [15]. They have also been used for implementing quantum gates for quantum computation [3, 16–20], quantum teleportation [21] and other quantum information protocols [22, 23], through optical platforms. The effects of Kerr terms have been recently investigated in connection with the enhancement of entanglement and other non classical properties in short chains of non linear oscillators [24, 25] as well as in the context of Bose Einstein condensates [26–29] and parity-time ($\mathcal{P}T$) symmetric systems [30]. Kerr-like nonlinearities can now be also realized through Rydberg excitations in ultra-cold atomic ensembles (Rydberg nonlinear quantum optics) [31–33] and through Josephson junctions in microwave photonics [34, 35].

Motivated by these developments our aim is to investigate, in a system of two harmonic modes interacting through a

^{*} Author to whom any correspondence should be addressed.

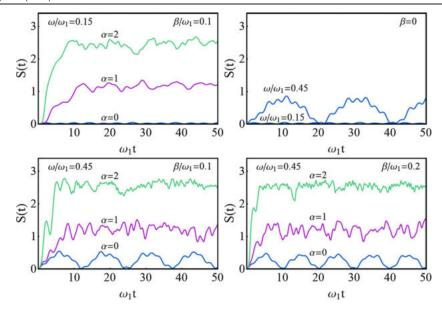


Figure 1. Evolution of the entanglement entropy S(t) for coherent product initial states $|\alpha,\alpha\rangle$, equation (12), and different values of the quartic anharmonic coupling $\beta=\beta_1=\beta_2$ in H for $\omega_2=\omega_1/2$ and two values of the quadratic coupling ω in (7). For $\beta=0$ (top right panel), entanglement is independent of α and significant just for sufficiently large ω . In contrast, for $\beta\neq0$ (top left and bottom panels) entanglement depends strongly on the initial state, stabilizing around an average value which depends only weakly on β and ω (bottom panels).

in [56]. Equation (14) constitutes a proper Bogoliubov transformation (such that $[a_i(t), a_j^{\dagger}(t)] = \delta_{ij}$, $[a_i(t), a_j(t)] = [a_i^{\dagger}(t), a_j^{\dagger}(t)] = 0 \quad \forall t$). Averages at time t of any observable O can then be determined by replacing the operators a_i, a_i^{\dagger} by $a_i(t)$ and $a_i^{\dagger}(t)$ respectively and evaluating the ensuing expression in the initial state (12). We have also checked that the numerical procedure employed for the complete Hamiltonian leads in the quadratic case to the same results obtained from the analytic expressions within the working tolerance.

3.1. Entanglement and non-Gaussianity

We will first analyze the emergence and evolution of entanglement between the two modes. It can be quantified through the entanglement entropy, which is the entropy of the reduced state of a single mode:

$$E_{12}(t) = S(\rho_1(t)) = S(\rho_2(t)),$$
 (15)

where $S(\rho_i(t)) = -\mathrm{Tr}\rho_i(t)\log_2\rho_i(t)$ is the von Neumann entropy and $\rho_{1(2)}(t) = \mathrm{Tr}_{2(1)}|\Psi(t)\rangle\langle\Psi(t)|$ are the isospectral reduced density matrices of each mode.

In the quadratic case $\beta_1=\beta_2=0$, the global state $|\Psi(t)\rangle$ will remain Gaussian at all times, implying Gaussian single mode reduced densities. The entanglement between the two modes will then be determined solely by the single mode covariance matrix, implying that it will be independent from the values of α_1,α_2 determining the initial coherent state, coinciding with that generated from the initial vacuum. Explicitly, in the quadratic case equation (15) becomes

$$S(\rho_i(t)) = S_g(f_i(t)) \quad (\beta_1 = \beta_2 = 0)$$
 (16)

$$S_{g}(f_{i}(t)) = -f_{i}(t)\log_{2} f_{i}(t) + (1 + f_{i}(t))\log_{2}(1 + f_{i}(t)), \quad (17)$$

where $f_i(t) = \sqrt{(\langle a_i^{\dagger}(t)a_i(t) \rangle - |\langle a_i(t) \rangle|^2 + \frac{1}{2})^2 - |\langle a_i^2(t) \rangle - \langle a_i(t) \rangle^2|^2 - \frac{1}{2}}$, is the symplectic eigenvalue of the single mode covariance matrix, with $f_1(t) = f_2(t)$ in the quadratic case.

We remark, nevertheless, that in the presence of Kerr terms $(\beta_1 > 0, \beta_2 > 0)$ equation (16) no longer holds and the generated entanglement is to be computed through equation (15). It will strongly depend on the initial values of α_1, α_2 . Moreover, the difference between (17) and (15),

$$\Delta S_i(t) = S_g(f_i(t)) - S(\rho_i(t)), \tag{18}$$

is an indicator of non-Gaussianity of the evolved state.

Results for the evolution of the entanglement entropy are shown in figure 1, for different initial coherent states. We have set $\omega_2 = \omega_1/2$ and used two values of the coupling ω in (2): $\omega = 0.15\omega_1$ (weak quadratic coupling) and $\omega = 0.45\omega_1$ (strong quadratic coupling regime, where ω is close to ω_2 i.e. to the instability border of the quadratic case $\beta_i = 0$). We have also used two different values of the quartic anharmonic coupling, setting $\beta_1 = \beta_2 = \beta$.

It is seen that the presence of quartic terms in H has a very significant effect on the evolved entanglement, even for small β . In the first place the generated entanglement depends strongly on the initial value of α , i.e., on the initial average boson number, as seen in the left top and bottom panels, increasing substantially with α . This is in sharp contrast with the quadratic case $\beta_i = 0$ (top right panel) where it is independent of α , i.e., the same as that obtained when the initial state is the vacuum (an analytical result verified in the numerical calculations). In the pure quadratic case entanglement from the initial vacuum is generated by the pair creation terms in (2) (λ_2 coupling), rather than the λ_1 coupling, remaining then small in the weak coupling regime. However, for $\beta \neq 0$ the

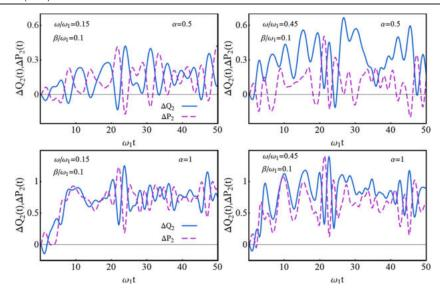


Figure 5. Evolution of the shifted squeezing ratios $\Delta Q_2(t)$ and $\Delta P_2(t)$ for $\beta=0.1$ and $\omega/\omega_1=0.15$ (left panels) and 0.45 (right panels) for an initial coherent state with $\alpha=0.5$ (top panels) and $\alpha=1$ (bottom panels).

The exact equations of motion for the Heisenberg field operators $a_i(t) = e^{iHt/\hbar} a_i(0) e^{-iHt/\hbar}$ are

$$\dot{a_1} = \frac{i}{\hbar} [H, a_1(t)] = -i\omega_1 a_1 + \lambda_1 a_2 + \lambda_2 a_2^{\dagger} - 2i\beta_1 a_1^{\dagger} a_1^2$$

$$\dot{a_2} = \frac{i}{\hbar} [H, a_2(t)] = -i\omega_2 a_2 - \lambda_1 a_1 + \lambda_2 a_1^{\dagger} - 2i\beta_2 a_2^{\dagger} a_2^{2},$$
(2)

where $a_i \equiv a_i(t)$. These equations are obviously nonlinear in the field operators for $\beta_i > 0$. From (25) we can obtain the second derivatives as $\ddot{a}_i = (\frac{\imath}{\hbar})^2 [H, [H, a_i]]$:

$$\ddot{a}_{1} = -(\omega_{1}^{2} + \lambda_{1}^{2} - \lambda_{2}^{2})a_{1} - i\lambda_{1}(\omega_{1} + \omega_{2})a_{2} - i\lambda_{2}(\omega_{1} - \omega_{2})a_{2}^{\dagger}$$

$$-4\beta_{1}\omega_{1}a_{1}^{\dagger}a_{1}^{2} - 2i\beta_{2}a_{2}^{\dagger}(\lambda_{1}a_{2} - \lambda_{2}a_{2}^{\dagger})a_{2} - 4i\beta_{1}a_{1}^{\dagger}a_{1}$$

$$\times (\lambda_{1}a_{2} + \lambda_{2}a_{2}^{\dagger}) - 2i\beta_{1}a_{1}^{2}(\lambda_{1}a_{2}^{\dagger} + \lambda_{2}a_{2}) - 4\beta_{1}^{2}a_{1}^{\dagger}a_{1}a_{1}^{\dagger}a_{1}^{2}$$

$$\ddot{a}_{2} = -(\omega_{2}^{2} + \lambda_{1}^{2} - \lambda_{2}^{2})a_{2} + i\lambda_{1}(\omega_{1} + \omega_{2})a_{1} + i\lambda_{2}(\omega_{1} - \omega_{2})a_{1}^{\dagger}$$

$$-4\beta_{2}\omega_{2}a_{2}^{\dagger}a_{2}^{2} + 2i\beta_{1}a_{1}^{\dagger}(\lambda_{1}a_{1} + \lambda_{2}a_{1}^{\dagger})a_{1} + 4i\beta_{2}a_{2}^{\dagger}a_{2}$$

$$\times (\lambda_{1}a_{1} - \lambda_{2}a_{1}^{\dagger}) + 2i\beta_{2}a_{2}^{2}(\lambda_{1}a_{1}^{\dagger} - \lambda_{2}a_{1}) - 4\beta_{2}^{2}a_{2}^{\dagger}a_{2}a_{2}^{\dagger}a_{2}^{2}.$$

$$(26)$$

The first terms of the Taylor series of $a_i(t)$ around $a_i(0)$ are then given by

$$a_i(t) = a_i(0) + t\dot{a}_i(0) + \frac{t^2}{2}\ddot{a}_i(0) + O(t^3).$$
 (27)

and the second order short time approximation is obtained neglecting terms $O(t^3)$. Setting now $a_i(0) = a_i$ we obtain

$$a_1(t) = [1 - i\omega_1 t - (\omega_1^2 + \lambda_1^2 - \lambda_2^2) \frac{t^2}{2} + \dots] a_1 + [\lambda_1 t]$$
$$- i\lambda_1(\omega_1 + \omega_2) \frac{t^2}{2!} + \dots] a_2 + [\lambda_2 t - i\lambda_2(\omega_1 - \omega_2)]$$
$$\frac{t^2}{2!} + \dots] a_2^{\dagger} - [2i\beta_1 t + 4\beta_1(\beta_1 + \omega_1) \frac{t^2}{2!}] a_1^{\dagger} a_1^2$$

$$+ \left[2i\beta_{2}a_{2}^{\dagger}(-\lambda_{1}a_{2} + \lambda_{2}a_{2}^{\dagger})a_{2} - 4i\beta_{1}a_{1}^{\dagger}a_{1}(\lambda_{1}a_{2} + \lambda_{2}a_{2}^{\dagger}) - 2i\beta_{1}a_{1}^{2}(\lambda_{1}a_{2}^{\dagger} + \lambda_{2}a_{2}) - 4\beta_{1}^{2}a_{1}^{\dagger2}a_{1}^{3} \right] \frac{t^{2}}{2!} + \dots$$

$$a_{2}(t) = \left[1 - i\omega_{2}t - (\omega_{2}^{2} + \lambda_{1}^{2} - \lambda_{2}^{2})\frac{t^{2}}{2} + \dots \right] a_{2}$$

$$+ \left[-\lambda_{1}t + i\lambda_{1}(\omega_{1} + \omega_{2})\frac{t^{2}}{2!} + \dots \right] a_{1}$$

$$+ \left[\lambda_{2}t + i\lambda_{2}(\omega_{1} - \omega_{2})\frac{t^{2}}{2!} + \dots \right] a_{1}^{\dagger}$$

$$- \left[2i\beta_{2}t + 4\beta_{2}(\beta_{2} + \omega_{2})\frac{t^{2}}{2!} \right] a_{2}^{\dagger}a_{2}^{2}$$

$$+ \left[2i\beta_{1}(\lambda_{1}a_{1}^{\dagger}a_{1} + \lambda_{2}a_{1}^{\dagger})a_{1} + 4i\beta_{2}a_{2}^{\dagger}a_{2}(\lambda_{1}a_{1} - \lambda_{2}a_{1}^{\dagger}) + 2i\beta_{2}a_{2}^{2}(\lambda_{1}a_{1}^{\dagger} - \lambda_{2}a_{1}) - 4\beta_{2}^{2}a_{2}^{\dagger2}a_{2}^{3} \right] \frac{t^{2}}{2!} + \dots$$

$$(28)$$

By taking the Hermitian conjugate of (28) we obtain the creation operators for the two field modes. The commutation relations $[a_i(t), a_j^{\dagger}(t)] = \delta_{ij}$ are verified up to second order. These expressions can be used to determine the initial trend of the evolution of any observable. For instance, the population of the first mode $N_1(t) = a_1^{\dagger}(t)a_1(t)$ is given by

$$N_{1}(t) = a_{1}^{\dagger}a_{1} + \left[\lambda_{1}(a_{1}^{\dagger}a_{2} + a_{2}^{\dagger}a_{1}) + \lambda_{2}(a_{1}a_{2} + a_{1}^{\dagger}a_{2}^{\dagger})\right]t$$

$$+ \left[-2(\lambda_{1}^{2} - \lambda_{2}^{2})a_{1}^{\dagger}a_{1} + i\lambda_{1}(\omega_{1} - \omega_{2})\right]$$

$$\times (a_{1}^{\dagger}a_{2} - a_{2}^{\dagger}a_{1}) + i\lambda_{2}(\omega_{1} + \omega_{2})(a_{1}^{\dagger}a_{2}^{\dagger} - a_{1}a_{2})$$

$$+ 2\lambda_{1}\lambda_{2}(a_{2}^{\dagger 2} + a_{2}^{2}) - 2i\left\{\beta_{1}a_{1}^{\dagger}[\lambda_{1}(a_{1}^{2}a_{2}^{\dagger} - a_{1}^{\dagger}a_{1}a_{2}) + \lambda_{2}(a_{1}^{2}a_{2} - a_{1}^{\dagger}a_{1}a_{2}^{\dagger})\right] + \beta_{2}a_{2}^{\dagger}[\lambda_{1}(a_{1}a_{2}^{\dagger}a_{2} - a_{1}^{\dagger}a_{2}^{2})$$

$$+ \lambda_{2}(a_{1}^{\dagger}a_{2}^{\dagger}a_{2} - a_{1}a_{2}^{2})\right\} \frac{t^{2}}{2} + \dots$$
(29)

- [39] Linn M, Niemeyer M and Fetter A L 2001 Phys. Rev. A 64 023602
- [40] Oktel M Ö 2004 Phys. Rev. A 69 023618
- [41] Fetter A L 2007 Phys. Rev. A 75 013620
- [42] Rossignoli R and Kowalski A M 2009 Phys. Rev. A **79** 062103
- [43] Feldman A and Kahn A H 1970 Phys. Rev. B 1 4584
- [44] Madhav A V and Chakraborty T 1994 Phys. Rev. B 49 8163
- [45] Fetter A 2001 Phys. Rev. A 64 063608
- [46] Fetter A, Jackson B and Stringari S 2005 Phys. Rev. A 71 013605
- [47] Bloch I, Dalibard J and Zwerger W 2008 Rev. Mod. Phys. 80 885
- [48] Fetter A L 2009 Rev. Mod. Phys. 81 647
- [49] Ho T L 2001 Phys. Rev. Lett. 87 060403
- [50] Aftalion A, Blanc X and Dalibard J 2005 Phys. Rev. A 71 023611
- [51] Aftalion A, Blanc X and Lerner N 2009 Phys. Rev. A 79 011603
- [52] Peřina J, Hradil Z and Jurčo B 1994 Quantum Optics and Fundamentals of Physics (Dordrecht: Kluwer)
- [53] Stock S, Bretin V, Chevy F and Dalibard J 2004 Europhys. Lett. 65 594
 - Bretin V, Stock S, Seurin Y and Dalibard J 2004 *Phys. Rev. Lett.* **92** 050403
- [54] Rebón L and Rossignoli R 2011 Phys. Rev. A 84 052320
- [55] Rebón L, Canosa N and Rossignoli R 2014 Phys. Rev. A 89 042312
- [56] Canosa N, Mandal S and Rossignoli R 2015 J. Phys. B 48 165501
- [57] Jellal A, Madouri F and Merdaci A 2011 J. Stat. Mech. P09015
- [58] Chung N N, Er C H, Teo Y S and Chew L Y 2010 Phys. Rev. A 82 014101
- [59] Chung N N and Chew L Y 2007 Phys. Rev. A 76 032113

- [60] Wang D Y, Bai C H, Wang H F, Zhu A D and Zhang S 2016 Sci. Rep. 6 38559
 - Momeni F and Naderi M H 2018 Laser Phys. 28 055201
- [61] Joshi C, Öhberg P, Cresser J D and Anderson E 2014 Phys. Rev. A 90 063815
- [62] Bougouffa S and Fizek Z 2016 Phys. Rev. A 93 063848
- [63] Sen B and Mandal S 2005 J. Mod. Opt. 52 1789
- [64] Thapliyal K, Pathak A, Sen B and Peřrina J 2014 Phys. Rev. A 90 013808
 - Thapliyal K, Pathak A, Sen B and Peřrina J 2014 *Phys. Lett.* A 378 3431
- [65] Thapliyal K, Pathak A and Peřina J 2016 Phys. Rev. A 93 022107
- [66] Alam N, Mandal S and Öhberg P 2015 J. Phys. B 48 045503
- [67] Mukherjee N, Sen B, Thapliyal K, Mandal S and Pathak P 2019 Quantum Inf. Process. 18 234
- [68] Oliva M and Steuernagel O 2019 Phys. Rev. A 99 032104
- [69] Milburn G J 1986 Phys. Rev. A 33 674
- [70] Rossignoli R and Kowalski A M 2005 Phys. Rev. A 72 032101
- [71] Mandel L 1979 Opt. Lett. 4 205
- [72] Miranowicz A, Bartkowiak M, Wang X, Liu Y-X and Nori F 2010 Phys. Rev. A 82 013824
- [73] Kimble H J, Dagenais M and Mandel L 1977 Phys. Rev. Lett. 39 691
- [74] Kodusek J and Peřina J 1984 Opt. Commun. 50 411
- [75] Mandal S and Peřina J 2004 Phys. Lett. A 328 144
- [76] Orany F A A, Abdalla S and Peřina J 2001 Opt. Commun. 187
- [77] Pathak A, Krepelka J and Peřina J 2013 Phys. Lett. A 377 2692
- [78] Peřina J Jr and Peřina J 2000 Prog. Optics 41 361

Private Tuition versus Regularity in Classes as Tools of Achieving Higher Score in Examination: Evidences from Purulia District in West Bengal

Papita Dutta

Assistant Professor in Economics, Gushkara Mahavidyalaya, Gushkara, Purba Bardhaman, West Bengal

Abstract

This study assesses the impact of private tuition, which is a common and dominant phenomenon in education system in India, on the scores of the students along with the regular attendance in the schools in Purulia district, a western most district in West Bengal. This empirical study is based on a set of primary data collected from 309 students of class X from 20 public schools of ten blocks in Purulia district in 2020. This study reveals that regular attendance is more important than spending on private tuition to achieve better score in examination. The average score is 5 percentage-points higher for the students with regular attendance over the year than other students. Other things remaining unchanged, if the household spend 100 rupees more per month for private tuition the average percentage of score increases only by 0.5 percentage points. Thus regularity in classes is far better instrument than private tuition for improving the scores in examination. We find that both the SC and ST students fall behind the students belonging to General castes and OBCs in respect of the percentage of score in last final examination. However, the interaction effect of private tuition expenditure with SC category increases the average score in last exam, while this interaction effect for ST students does not appear significant. Therefore, private tuition may help the students belong to lower social castes.

Keywords: Private Tuition, Purulia district, Regularity in School, Scoring function of Education

Introduction

The main purpose of education is all round development of a student. It is the human development purpose of education system. In this sense school education is crucial for building and maintaining the social structures and values of a nation. Partially, the education system helps students to learn a particular syllabus and assesses and classifies the students on the basis of educational achievement. Regularly higher achieving students are selected for higher education and for attractive occupation. This is referred to as 'scoring' function of education (Muralidharan, 2019). Traditionally Indian education system is driven by scoring rather than human development. With this end in view; Muralidharan, (2019) has argued that current Indian education system is best understood as a filtration system. There is nothing wrong with the scoring function of the education system. Every country in the world takes the help of academic scores at different stage of education to identify its most talented citizens and pick them for serving the society as a whole in an efficient manner. Further, employers use the scores of the student as signal of their capability. So parent considers expenditure on education as a good investment. Achievement in examination is considered as the return of investment. However, an important point is that, in scoring based education system there is no formal facility of teaching to the students with low scores in achievement. That is why; private tuition is needed for pushing the students with low scores and capacity as well as for **Father's Education:**It is a time variable indicating the years of schooling of the father of the student. It is the control variable in our regression model.

Mother's Education:It is a time variable indicating the years of schooling of the mother of the student. It is also a control variable in our regression model.

Caste: We collect our data from four conventional castes i.e., GEN, OBC SC, and ST But in regression model we have included two dummies; one for caste SC (SC=1 and 0 otherwise) and another caste ST (ST=1 and 0 otherwise). We have included these caste dummies to understand the variation of academic result across the social strata. Finally, to accesses the importance of private tuition for the students from lower social castes, we have incorporated two interaction variables for the caste dummies with the monthly private tuition expenditure of the households.

The regression model has been estimated applying ordinary least squares addressing the problem of multicollinearity, heteroscedasticity and autocorrelation if any.

Empirical Findings and Discussion

This section discusses the findings of our primary survey and estimated results. The study has surveyed 20 government aided secondary schools from Purulia district which is backward in respect of education and other infrastructure. Most of the people in this district live in village. From the selected schools this study collected information from 309 students who have been selected using lottery method. Table-1 deals with the frequency distribution of the categorical variables of the households of our sample students. Our sample comprises 60 per cent female students. This is because of the selection of some exclusive girls schools. We have interviewed students from four strata of social castes. Almost one fourth of our sample students belong to general castes. Among the sample students 28.5 (15.5) per cent are belonging to scheduled castes (scheduled tribe). Most of the sample students are Hindu. With this composition of caste and religion our sample is matching with the caste religion distribution of the population in Purulia district. More than two third of the sample students comes from nuclear households. In our sample 30 per cent students belongs to landless households. Among the sample students 46 per cent has reported that their households don't have ownership of agricultural land. Therefore, incidence of landlessness and poverty are not negligible in the district of Purulia. Mothers of only 13 per cent of the students are in labour force whereas fathers of 98 percent students are participating in labour force. It shows that there is a huge gender gap in labour force participation in the society which is an important feature of patriarchal society. It is not surprising that among our sample students 30 per cent students don't have access to safe drinking water in their home. Still now in Purulia, 4.2 per cent of the sample students at night do their home task in the light of kerosene and one fourth of the student don't have access to improved sanitation facility in their residential premises.

Table 1 Socio-Economic Background of the Sample Students. (N=309)

Category	Frequency	Percent
Gender of the Students (1=Female)	183	59.2
Caste of the Students (1=General Caste)	74	23.9
Caste of the Students (1= Scheduled Caste)	88	28.5
Caste of the Students (1= Scheduled Tribe)	48	15.5
Caste of the Students (1= Other Backward Classes)	99	32
Religion of the Students (1=Hindu)	282	91.3
Student belong to Nuclear Family	224	72.5
Student belong to Agricultural Landless Household	93	30.1
Economic Status of the Students(1=BPL card holder)	144	46.6

lower social castes or for the students who obtain lower marks in midterm examinations or in class tests. For this purpose government may take the help of school teachers and local educated persons with some honorarium.

References

- Azam, M. (2016). Private tutoring: evidence from India. Review of Development Economics, 20(4), 739-761.
- Biswal, B. P. (1999). Private tutoring and public corruption: A cost-effective education system for developing countries. The Developing Economies, 37(2), 222-240.
- Budiene, V. (2006). Private Tutoring: Educating Society or Driving Social Stratification? Education in a Hidden Marketplace: Monitoring of Private Tutoring, 7.
- Dongre, A., &Tewary, V. (2015). Impact of private tutoring on learning levels. Economic and Political Weekly, 50(41), 71-80.
- Kim, S., & Lee, J. H. (2010). Private tutoring and demand for education in South Korea. Economic development and cultural change, 58(2), 259-296.
- Kwo, O., & Bray, M. (2014). Understanding the nexus between mainstream schooling and private supplementary tutoring: Patterns and voices of Hong Kong secondary students. Asia Pacific Journal of Education, 34(4), 403-416.
- Majumdar, Manabi and Jos Mooij (2011). Education and Inequality in India: A Classroom View. London: Routledge
- Muralidharan, (2019). Reforming the Indian School Education System. in "What the Economy Needs Now" edited by Abhijit Banerjee, Gita Gopinath, RaghuramRajanMihir S. Sharma, Juggernnaut Books, 2019, 129-165
- Nath, S. R. (2008). Private supplementary tutoring among primary students in Bangladesh. Educational Studies, 34(1), 55-72.
- Qaiser Suleman, Ishtiaq Hussain. (2014). Effects of Private Tuition on the Academic Achievement of Secondary School Students in Subject of Mathematics in Kohat Division, Pakistan. Journal of Education and Learning. Vol.8 (1) pp. 29-40.
- Sen, Amartya (2002). 'Introduction', The Pratichi Education Report I, New Delhi: TLM Books.
- Singh, S. (2019). Weaving together two parallel worlds of education-Private tuitions and Schools. Available at SSRN 3401503.
- Snehi, Neeru (2010) Private Tuition and Its Implications on Quality Secondary Education Journal of Indian Education May, 2010 Volume XXXVI Number 1
- State Council of Educational Research and Training (West Bengal) (2009). Implications of Private Tuition in West Bengal: A Report. Kolkata: Government of West Bengal.
- Sujatha, K. (2014). Private tuition in India: trends and issues. Revue internationaled'´education de S`evres [Enligne], Colloque :L'´educationenAsieen 2014 : Quelsenjeuxmondiaux ?, URL : http://ries.revues.org/3913
- Suleman, Q., & Hussain, I. (2014). Effects of private tuition on the academic achievement of secondary school students in subject of mathematics in Kohat division, Pakistan. Journal of Education and Learning, 8(1), 29-40.

doi: 10.14232/actasm-019-554-z

Acta Sci. Math. (Szeged) 86 (2020), 449–466

A study of non-positive operators between real normed linear spaces

ARUP CHATTOPADHYAY, DEBMALYA SAIN and TANUSRI SENAPATI

Communicated by L. Molnár

Abstract. We introduce the concept of non-positive operators with respect to a fixed operator defined between two real normed linear spaces. Significantly, we observe that, in certain cases, it is possible to study such type of operators from a geometric point of view. As an immediate application of our study, we explicitly characterize certain classes of non-positive operators between particular pairs of real normed linear spaces. Furthermore, we present a complete characterization of smooth and strictly convex Radon planes in connection with non-positive operators.

1. Introduction

Although the study of dissipative operators was first initiated in Hilbert spaces, later on it was extended by Lumer and Philips [10] to the setting of normed linear spaces by using the concept of semi-inner-product [4,9,15]. We also refer the readers to [11] for some nice applications of dissipative operators. In case of real Hilbert spaces, the concept of dissipative operators coincides with that of non-positive operators. Likewise non-positive operators on real Hilbert spaces, through the method introduced by Lumer and Philips [10], we can study non-positive operators on real normed linear spaces. The purpose of the present article is to study a generalization of such operators. Observe that the study of non-positive operators on real Hilbert spaces as well as on real normed linear spaces is strictly restricted to the case when the domain space and the codomain space of the operator are identical. In our present work, we remove this restriction. Here we introduce and study the notion

Article history: received 23.10.2019, revised 5.8.2020, accepted 11.8.2020.

AMS Subject Classification: 47L05, 46B20.

Key words and phrases: Birkhoff–James orthogonality, semi-inner-product, non-positive operator, polyhedral Banach spaces.

of non-positive operators with respect to a fixed operator. The usefulness of our consideration lies in the fact that the notion of non-positive operators obtained from [10] is actually a special case of the newly introduced non-positive operators proposed by us. Now onwards we call our presently introduced non-positive operators as generalized non-positive operators. From [10], it is clear that for a bounded linear operator on a real normed space, the property of being non-positive is invariant under any semi-inner-product consistent with the norm of the respective space. We prove that a similar type result holds true for the generalized non-positive operators, introduced in the present article. Before proceeding further, let us first mention some useful notations and terminologies relevant to this article.

Since the concept of semi-inner-product in a normed linear space is very crucial to the study of non-positive operators between real normed linear spaces, let us first recall the definition of semi-inner-product [9]. Note that throughout this present article, the letters \mathbb{X} , \mathbb{Y} stand for real normed linear spaces and \mathbb{H} stands for a real Hilbert space. We use the symbol θ to denote the zero vector of any normed linear space other than the scalar field \mathbb{R} .

Definition 1.1. Let \mathbb{X} be a normed linear space. A function $[\ ,\]: \mathbb{X} \times \mathbb{X} \to \mathbb{R}$ is said to be a *semi-inner-product* on \mathbb{X} , if for all $x, y, z \in \mathbb{X}$ and for all $\alpha, \beta \in \mathbb{R}$ the following conditions are satisfied:

- (1) [x, x] > 0 for every non-zero x,
- (2) $[\alpha x + \beta y, z] = \alpha[x, z] + \beta[y, z],$
- $(3) [x,y]^2 \le [x,x][y,y],$
- $(4) \ [x,\alpha y] = \alpha[x,y].$

It was proved in [4] that, corresponding to any normed linear space \mathbb{X} , there exists at least one semi-inner-product $[\ ,\]$ consistent with the norm of \mathbb{X} in the sense that $[x,x]=||x||^2$ for all $x\in\mathbb{X}$. In this article, whenever we talk about semi-inner-product on a normed linear space \mathbb{X} , we always mean that the semi-inner-product is consistent with the norm of \mathbb{X} . Moreover, there exists a nice connection between semi-inner-product and supporting functionals. Let \mathbb{X}^* denote the dual space of \mathbb{X} . A functional $f_x\in\mathbb{X}^*$ is said to be a supporting functional at $x\in\mathbb{X}$ if $f_x(x)=||x||^2$ and $||f_x||=||x||$. A non-zero point $x\in\mathbb{X}$ is said to be a smooth point if there exists a unique supporting functional at x. It follows from the arguments given in [4,10], in the construction of semi-inner-products that corresponding to each supporting functional $f_x\in\mathbb{X}^*$, there exists a semi-inner-product $[\ ,\]$ on \mathbb{X} such that $[y,x]=f_x(y)$. Conversely, corresponding to each semi-inner-product $[\ ,\]$ on \mathbb{X} , and any non-zero $x\in\mathbb{X}$, there exists a unique $f_x\in\mathbb{X}^*$ such that $[y,x]=f_x(y)$ for all $y\in\mathbb{X}$, where f_x is a supporting functional at x. Consequently, if each $x\in\mathbb{X}$

Let us now choose a point $x = (x_1, 0, ..., 0, x_j, 0, ..., 0) \in \mathbb{X}$ with $x_1 = \pm 1$, $x_j \neq 0$ for some $n+1 \leq j \leq m$. Without loss of generality, let $x_1 = 1$. Then, as T is A-non-positive, this implies that $a_{11} + a_{1j}x_j \leq 0$ for all $x_j \in \mathbb{R}$. This is possible only when $a_{1j} = 0$ for each j = n+1, n+2, ..., m. In a similar manner, we obtain $a_{ij} = 0$ for all $n+1 \leq j \leq m$, and for all i = 1, 2, ..., n.

Next, we consider an extreme point $x=(x_1,x_2,\ldots,x_m)\in S_{\mathbb{X}}$. It is well known that $x=(x_1,x_2,\ldots,x_m)$ is an extreme point of $S_{\mathbb{X}}$ if and only if $x_i=\pm 1$ for all $i=1,2,\ldots,m$. Clearly, $Ax=(x_1,\ldots,x_n)$ will also be an extreme point of $S_{\mathbb{Y}}$. As T is A-non-positive, if $x_1=1$ then Theorem 2.5 implies that $a_{11}\pm a_{12}\pm\cdots\pm a_{1n}\leq 0$ which implies $\pm a_{12}\pm\cdots\pm a_{1n}\leq -a_{11}$. Again, if $x_1=-1$ we have $-a_{11}\pm a_{12}\pm\cdots\pm a_{1n}\geq 0$ which implies that $a_{11}\leq \mp a_{12}\mp\cdots\mp a_{1n}$. Therefore, we obtain $\pm a_{12}\pm\cdots\pm a_{1n}\leq |a_{11}|$. In a similar spirit, one can check that $\sum_{j=1,j\neq i}^n \pm a_{ij}\leq |a_{ii}|$ for all $i=2,\ldots,n$. This completes the proof of the necessary part of the theorem.

Let us now prove the sufficient part. Let $T \in L(X, Y)$ be such that

$$T(x_1, x_2, \dots, x_m) = (a_{11}x_1 + \dots + a_{1m}x_m, \dots, a_{n1}x_1 + \dots + a_{nm}x_m),$$

where $\sum_{j=1,j\neq i}^n \pm a_{ij} \leq |a_{ii}|$, $a_{ii} \leq 0$ for all $i=1,2,\ldots,n$, and $a_{ij}=0$ for all $j = n + 1, \dots, m$. To prove that T is A-non-positive, it suffices to show that, for all $z \in S_{\mathbb{X}}$, $[Tz, Az] \leq 0$ for some semi-inner-product [,] on Y. If, for some $z \in S_{\mathbb{X}}, Az = \theta$ then there is nothing to show. Let us choose $z \in S_{\mathbb{X}}$ such that Azis an extreme point of $S_{\mathbb{Y}}$. Then, from the above hypothesis, one can verify that $f_{Az}(Tz) \leq 0$ for every supporting functional f_{Az} corresponding to each facet meeting at Az. This implies that for all supporting functionals f_{Az} at Az, $f_{Az}(Tz) \leq 0$. Next we consider $z \in S_{\mathbb{X}}$ such that Az is either a non-zero, non-smooth, non-extreme point of $S_{\mathbb{Y}}$ or a smooth point of \mathbb{Y} . For each $i=1,\ldots,n, \sum_{j=1,j\neq i}^n \pm a_{ij} \leq |a_{ii}|$ implies that $\sum_{j=1,j\neq i}^{n} \pm k_j a_{ij} \leq |a_{ii}|$ for all $|k_j| \leq 1$. Using this one can check that at every non-extreme point Az, $f_{Az}(Tz) \leq 0$ for all supporting functionals f_{Az} at Az. As we know that corresponding to every supporting functional at a non-zero point of a normed linear space it is possible to construct a semi-inner-product [,] on Y, applying Theorem 2.5, we conclude that $[Tz, Az] \leq 0$ for all semi-inner-products on \mathbb{Y} . This implies that T is an A-non-positive operator. This completes the proof of the sufficient part of the theorem and establishes it completely.

Remark 3.2. If m = n in the above theorem, then A will be the identity operator. Therefore, $T \in L(\mathbb{X})$ with $T(x_1, x_2, \ldots, x_n) = (a_{11}x_1 + \cdots + a_{1n}x_n, \ldots, a_{n1}x_1 + \cdots + a_{nn}x_n)$ is non-positive if and only if $a_{ii} \leq 0$ and $\sum_{j=1, j \neq i}^n \pm a_{ij} \leq |a_{ii}|$ for all $i = 1, 2, \ldots, n$.

- [12] M. S. Moslehian and A. Zamani, Characterizations of operator Birkhoff–James orthogonality, Canad. Math. Bull., 60 (2017), 816–829.
- [13] D. Sain, Birkhoff-James orthogonality of linear operators on finite dimensional Banach spaces, J. Math. Anal. Appl., 447 (2017), 860-866.
- [14] D. Sain, On the norm attainment set of a bounded linear operator, *J. Math. Anal. Appl.*, **457** (2018), 67–76.
- [15] D. Sain, On the norm attainment set of a bounded linear operator and semi-inner-products in normed spaces, *Indian J. Pure Appl. Math.*, **51** (2020), 179–186.
- [16] D. Sain, K. Paul, P. Bhunia and S. Bag, On the numerical index of polyhedral Banach spaces, *Linear Algebra Appl.*, **577** (2019), 121–133.
- [17] D. Sain, K. Paul and A. Mal, On approximate Birkhoff–James orthogonality and normal cones in a normed space, *J. Convex Anal.*, **26** (2019), 341–351.
- [18] D. Sain, K. Paul and A. Mal, Some remarks on Birkhoff–James orthogonality of linear operators, *Expo. Math.*, **38** (2020), 138–147.
- A. Chattopadhyay, Department of Mathematics, Indian Institute of Technology, Guwahati, India; e-mail: arupchatt@iitg.ac.in and 2003arupchattopadhyay@gmail.com
- D. Sain, Department of Mathematics, Indian Institute of Science, Bangalore, India; e-mail: saindebmalya@gmail.com
- T. Senapati, Department of Mathematics, Gushkara Mahavidyalaya, West Bengal, India; e-mail: senapati.tanusri@gmail.com

GOVT. OF INDIA RNI NO.: UPBIL/2015/62096

UGC Approved Care Listed Journal

ISSN 2229-3620



SHODH SANCHAR Bulletin

An International
Multidisciplinary
Quarterly Bilingual
Peer Reviewed
Refereed
Research Journal

Vol. 10

Issue 40

October to December 2020

Editor in Chief

Dr. Vinay Kumar Sharma

D. Litt. - Gold Medalist



UGC APPROVED CARE LISTED JOURNAL

ISSN - 2229 - 3620

GOVT. OF INDIA RNI NO. - UPBIL/2015/62096



SHODH SANCHAR BULLETIN

JOURNAL OF ARTS, HUMANITIES AND SOCIAL SCIENCES

AN INTERNATIONAL MULTIDISCIPLINARY QUARTERLY BILINGUAL PEER REVIEWED REFEREED RESEARCH JOURNAL

Ref. No.: SSB/2020/ZZS10

Date: 24-11-2020

Certificate of Publication

Mr. Sourish Dey NET, M.Phil Sact - I Guskara Mahavidyalaya

TITLE OF RESEARCH PAPER

EDUCATION FOR WOMEN EMPOWERMENT: VIVEKANANDA IN PRESENT SCENARIO

This is certified that your research paper has been published in Shodh Sanchar Bulletin, Volume 10, Issue 40, October to December 2020

Edilly fir Chief
SHODH SANCHAR BULLETIN
BILINGUAL INTERNATIONAL
RESEARCH JOURNAL, LUCKNOW

CHIEF EDITORIAL OFFICE

448 /119/76, KALYANPURI THAKURGANJ, CHOWK, LUCKNOW -226003 U.P.

Cell.: 09415578129, 07905190645

E-mail: serfoundation123@gmail.com

Website: http://seresearchfoundation.in | http://seresearchfoundation.in/shodhsancharbulletin/

ISSN - 2229-3620 APPROVED UGC CARE



SHODH SANCHAR BULLETIN

Vol. 10, Issue 40, October-December 2020 Page Nos. 40 - 43

AN INTERNATIONAL BILINGUAL PEER REVIEWED REFEREED RESEARCH JOURNAL

EDUCATION FOR WOMEN EMPOWERMENT : VIVEKANANDA IN PRESENT SCENARIO

■ Sourish Dey*

ABSTRACT

Swami Vivekananda a great thinker and reformer Of India represented the country on the global platform as a unique culture with its diversity. He has always dreamt of an education which would serve the function of man-making. Swamiji feels that the sole obstacle behind the nation development is its negligence towards women- in India women are always treated as the 'other' and are subjected to suppression, repression and oppression. Swamiji realizes that if the womankind wants to come out of this situation to exert their 'Self' they need the light of the education. Now a day we clearly feel the usefulness of women education. Various women colleges, universities were opening today for this purpose. In this paper the author tries to show the ideas of Vivekananda's Philosophy on women education and his perspective with the current scenario.

Keywords: Women Education, Empowerment, Equality, Curriculum

Research Methodology:

The methodology followed in this paper is analytical. The paper has analyzed Vivekananda's philosophical thought and mission on women education. Also the paper has discussed the relevance of his ideals in present scenario.

Introduction:

Swami Vivekananda a monk, a teacher, a great leader and above all a great philosopher who had incessantly worked for India and represented the country on the global platform as a unique culture with its diversity. According to him, "education is the manifestation of perfection already in men." To him, education was not only collection of information, but something more meaningful. He has always dreamt of an education which would serve the triple function of manmaking, life giving and character building.

Swamiji feels that the sole obstacle behind the nation development is its negligence towards women- in India women are always treated as the 'other' and are subjected to suppression, repression and oppression. Swamiji realizes that if the womankind wants to come out of this situation to exert their 'Self' they need the light of

the education. He also opined that a women needs education because on her rests the fate of the nation. She is the one who moulds the minds of the generation that comes after next. He gave highest priority to the upliftment of women through education.

Vivekananda predicted that if India wants to get back its lost honor and pride, it has to try to better the condition of women. He considered men and women as two wings of a bird, and it is not possible for a bird to fly on only one wing. So the progress and welfare of the world depends on the improvement of the condition of women. So the need for women education is two-fold – it is essential for the development of the nation and also for the upliftment of the womenfolk. So, on this point he utmost emphasis on women education. In their way of journey only education can bring the light.

Swamiji's Vision of Education:

Swamiji defines education as, "the manifestation of the perfection already in men". This implies that something already exists and is waiting to be expressed. In his view, it is a fact that knowledge is not coming from any out sources but it's coming from internal sources.

*NET, M.Phil - Sact-I, Guskara Mahavidyalaya

Vol. 10 ● Issue 40 ● October to December 2020 SHODH SANCHAR BULLETIN 40

Actually knowledge is an intrinsic quality of human mind. The stimulus of education causes the friction that ignites the fire of knowledge. It refers to a human being's potential, which is the range of the abilities and talents, known and unknown that is born with.

The concepts of education refer by Swamiji known to us as man-making education. Our practical need and value of education pointed out by this concept. In the case of proving practical value of education his experiences were very helpful. At the time of travelling in European cities he observed that poor persons were educated and also living with comfort. This picture is very rare in India. So education is the most valuable thing throughout the world which easily differentiates the living condition of two countries. So education was perceived to be an agent who elevated the level of individual human existence as well as the social existence level. In Indian society education was granted as the primary need. Only education can develop the position of backward classes in our society.

In Swamiji's view, spirituality can attain through education. Through this way own salvation can be possible. The way to achieve spiritual development and diversity within oneself only can be possible by those ideas which are the gift of education for a person. In the fields of humanities, social sciences and technology he expressed the practical need for the prevailing secular education. For improving the material conditions of man's life this kind of education was considered as necessary. So, in his view education must be considered a continuous and lifelong process.

Swamiji's Views on Women Education:

Since last decades world is busy enough including India to discuss about women empowerment and development. In this context gender discrimination is also an alarming issue which should abolish. Women are struggling for equal rights parallel with men and it is a global problem towards upliftment of women power.

Raja Rammohan, Vidyasagar were also engaged for the service of women before Swami Vivekananda. They eradicated the burning of a chaste wife on the funeral pile of her husband, child marriage and polygamy and so on. But Swamiji was the man different pole. The

main goal of his mission of women education was to make them strong, fearless and conscious of their charity and dignity. If women take a strong position, then they can solve their problems in their own way.

Through Swamiji's view the progress of a society somehow depends on female literacy. He also said, that it is totally unfair to discriminate between sex and gender system. Because there is no sex distinction in 'Atman (soul)'. The soul has neither sex nor caste. It was his suggestion that only human beings are exists. Men and women- the differentiation created by society is not important. Swamiji said that the eastern ideals of women hood are mother, where the western ideals are wife. He explains the matter by looking back into the past where there were many glorious women like Sita, Savtree, Maitrayee who uplifted social status. But when we look on mediaeval age to colonial era where women suppressed by society.

In past there were many examples where monks decided that women are obstacle in the way to attain moksha, where Swamiji's view were extremely opposite. He viewed that, unless the situation of women are improved, there is no possibility of any welfare of the world. He also said that, It is not possible for a bird to fly on one wing. Soul has no gender bias. Every soul is potentially divine.

It was his realization that, proper education needed for women's in our country for their right upliftment. To achieve a position and to solve their problems it is important to educate women in a proper way. Training like nursing, sewing, culinary art etc. can enhance their inner quality. Then he suggests for vocational skills and training which can change with time and technology and also enhance way of living.

Vivekananda was against the marginalization of women and try to improving the situation of women. In 1895 when he was in England, he met Margaret Elizabeth Noble who was an Irish lady and was in the midst of learning about the Buddha. She was influenced by Swamiji and known to us as Bhagini Nivedita. She had a vital role in promoting the rights of women in rural India. She started a school for the basic education for girls which was motivated by Swamiji, established in

November 1989. Today the school known as 'Ramkrishna Sarada Mission Sister Nivedita Girl's School', situated in Bagbazar in North Kolkata.

Swamiji's Curriculum for the Women Education:

In Swamiji's view, the best medium of women education is mother tongue. After thinking on some social status of women he suggested a different curriculum which includes- moral value, literature and Sanskrit, grammar, craft and cooking, home science along with yapa, worship, meditation. In the present era the necessity of those curriculum suggested by Swamiji is proving its value for women. He also suggests that women should learn the lesson of self-defense with those curriculums.

The main goal of education are man making and character building. Men and women will parallel participate in every custom of society. It was his wish to build schools in rural areas, where some devoted nuns will teach. He suggested religion centric education for women and all the other trainings will be secondary rather than religion. Religious training, the formation of character and observance of the vows of celibacy these should be attend to Brahmacharinis of education and character should take up the task of teaching. The Brahmacharinis should strive for the female education and for this purpose they should open centers in villages and towns. Through such religious preaches of character, there will secular education. It was Swamiji's opinion that women should not imitate men when they acquired proper education. Instead of that through this education they would be modern Sita, Savtree, Maitrayee, and Gargy. 'Sarada Math' was established by Swamiji for the purpose of education for women in a proper way. He wished that, women should follow Ma Sarada as their idol of life. 'Example is more important than advice'- is thought of Ma Sarada, which was experienced by her in her entire life.

Vivekananda's Thought in Today's Relevance:

After 1947 when India got independence women education became an important issue in India which was Vivekananda's mission towards women empowerment. To fulfill the purpose of education for all women government took various steps. As a result, literacy rate in India have risen sharply from 16.7% in 1951 to 74.07% in 2011 in which enrolment of women in education have also risen from 7.3% to 65.46%.

The ongoing situation is very crucial for us. Today we can realize why Swamiji utmost emphasis for the women education as well as overall development and advancement occur on flow. Now we realize the value of women education. In every field of life now a day's women are working parallel with men. Swamiji also says- "500 males can win India in 50 years which can be done with a few weeks by 500 women". According to educational psychology mother is the first teacher of her children and they always learn from their mother and other family member also. It is a fact that education and ideal culture both together may control children future. Swamiji's mission for women education and related issues with women education can be fulfills through inaugurating women colleges and institutions for their higher studies.

In 1999 when the 81 report of the committee on value based education focused on the need to inculcate the principles of truth, rightness conduct, peace, love and non-violence which are the religious values lightened by Swamiji.

The development issue of the twenty first century for the purpose of education as the main objective of women empowerment follows those valuable issues said by Swamiji in 19th century. The millennium development goals envisage that education of women increases their productivity, raising output and reducing poverty. In 19th century Vivekananda wished that, women can be a decision maker in every field of their life, and in present erathis lesson promote gender equality.

Conclusion:

To conclude, education serves as the main pillar in the women empowerment which would ultimately lead to the regeneration of the nation both socially and culturally and to a great extent economically. So Swamiji sees women education and women empowerment as the manifesto to the growth and progress of the nation. That is why he calls everybody as, "arise, awake and stop not till the goal is reached". For this purpose his objective is to take out the womenfolk from the cocoon and revive their lost confidence so that they may lead a dignified life of their own. This can be done only through proper education. But one is to bear in mind this is not so easy a task and cannot be done overnight.

Swamiji ardently felt that unless women achieve a respectable place in the society it would be difficult for the nation to march forward. So the government should take care and put emphasis on the proper education on every girl child. Only then the nation would become successful in every sphere. It is the fact that at present time the educated women played a very significant role in overall development and progress of the country. The rise of outstanding women administrators, scientists, writers is gradually proving the truth of these prophetic words. No wonder Vivekananda's words and propagations are relevant even today's context. In fact he has a great contribution in the improvement of the state of women education.

References:

- Vivekananda, Swami. (1962). The Complete Works of Swami Vivekananda. Eighth Edition. Vol.5. Calcutta: Advaita Ashrama.
- Vivekananda, Swami. (1962). The Complete Works of Swami Vivekananda. Eighth Edition. Vol.6. Calcutta: Advaita Ashrama.
- Vivekananda, Swami. (1962). The Complete Works of Swami Vivekananda. Eighth Edition. Vol.4. Calcutta: Advaita Ashrama.
- Nivedita, Sister. (1910). The Master as I Saw Him. London: Longmans Green and Co.
- Vivekananda, Swami. Amar Bharot Amor Bharat Kolkata: Ramkrishna mission institute of culture.
- Vivekananda, Swami. The Man and His Massages. Kolkata: Advaita Ashram.
- Sengupta, S.C. (1984). Swami Vivekananda and Indian nationalism. Calcutta: Shishu Sahitya Samsad.
- P. Nithiya. (2012). Swami Vivekananda's views on Philosophy of Education. Vol. 1. Issue 6.
 Asian Journal of Multidimensional Research.



व्यासश्रीः VYĀSAŚRĪḤ

(A UGC Care listed Refereed Research Journal)
July-December 2020
Date of Publication: 01.01.2021

This Issue is dedicated to Professor Pramod Chandra Mishra

> : Chief Editor : Dr. Buddheswar Sarangi

: Associate Editors :
Dr. Prasanta Kumar Mahala
Dr. Saroj Kumar Padhi
Dr. Jagamohan Acharya
Dr. Bharatbhushan Rath
Dr. Priyabrata Mishra
Dr. Gyanaranjan Panda
Dr. Shiuli Basu

Publisher

Padmashree Ramaranjan Mukherjee Chair of Maharshi Vyasadev National Research Institute A Unit of Vyasayanam, Regd. No. 1635-IV-477/04 Vedavyas, Rourkela-4, Odisha Contact No.: 7003415810, 7044016153 email: vyasasri12@gmail.com

(xi)

सिश्रा	VOI. AVII	3011 2020 2020						
			10	सृष्टिः		स्रष्टा		पृष्ठम्
	विषयसूची			शाब्दिकदिशा प्राति	पदिकार्थनिर्णय	r:		
ष्टे:	स्रष्टा	पृष्ठम्				नुलग्ना लेङ्का		175
4)	ि रामाने सामोगिता		-	संस्कृतानुवादआ	मज्ञानशाकुन्तल	विहितप्रयोगाणां महत्त्वम		184
द्वतवदान्तदशनस्याधु	निके समाजे उपयोगिता डॉ. राजेश्वरद्विवेदी	1		''भारवे : अर्थगौरव	गर्' गरा	जित् प्रामाणिकः		104
				भारव : अथगारव		लमाना ोलाम्बरबाघः		193
स्कृतकाव्यशास्त्र शल	विवमर्शः - एका समीक्षा ड. शिउलि वसु	8		आधुनिकसंस्कृतस		ालाम्बरबावः		155
				आधुनिकसंस्कृतस		गमोहन आचार्यः		199
देकवाङ्मये शल्यत	न्त्रम् डा. गगनचन्द्रः दे	21		धात्वर्धनिर्देशस्य पा				100
2 211				धात्वधानदशस्य पा		यत्वानगयः स्यदेव डीण्डा		205
रतीयजनजीवने वेदर	स्य प्रभावः ड. पार्थसारिधः मुखोपाध्याय	31		->				200
0 10	इ. पायसारायः नुखानाञ्चाः को क्यार्याणां विधिन्ताः	. 01		भट्टोजिदीक्षितस्य स	वकाया भावतः	चतना गञ्जलि त्रिपाठी		219
दान्तदशन जगता ।व	षये आचार्याणां विभिन्नधारणाः	37		2				219
	डॉ. हरिदासः सूत्रधरः	31		श्रीभाष्यंविजयसार्रा				229
देषु चिकित्साविज्ञान	म	57				गिकारः प्रकाश		229
	डॉ. बलभद्र उपाध्यायः	37		The Importance				000
याकरणशास्त्र प्रति वि	त्रद्यासागरस्य योगदानम्	66	5			Nurul Islam		236
	डॅ. गिरिधारी पण्डा, वापि साउ			Pre-Paniniyan T		anskrit Grammar		044
भिराजराजेन्द्रमिश्रस्	य विजयपर्वणि ऐतिहासिकतथ्यानां विश्लेष	76				iresh Kumar		244
	जगदीशमाल:	70		the Idea of 'Pur				
ोतगोविन्दस्य लोका	प्रयता	87		and the Samkhy		Comparative Study		-
	डॉ. प्रतिभा मान्ना	87	1			nimala Mondal		250
ईशा वास्यमिदं सर्व	म्'' (इंश. १)			The Voices of T	he Buddhist	Bhikkhunis:		
ति मन्त्रस्य द्वैताद्वैतर्गि	विशिष्टाद्वैतदर्शनिदशा अध्ययनम्	0.4		A Feminist Read				54.5
	पलाशः घाडइः	94			Mahu	a Bhattacharyya		260
प्रात्मादिख्यातिप्रत्या ख	<u>ब्यानेनानिर्वृचनीयप्रतिष्ठापनम्</u>			The Perspective	of Vedanta	Desika on Vedanta S	utra	
	त्रिदीपरायमण्डलः	105		"Athato Brahma	Jijnasa"			
ब्दार्थरत्नदिशा क्रिय	याप्राधान्यं तत्स्वरूपञ्च			100		aroj Kumar Padhi		271
	सुदीपः मण्डलः	115		The Importance	of Yavagu in	n Vedic sacrifice		
गब्दज्योत्स्नापाः संज्ञ	गप्रकरणस्य विमर्शः				Mrinn	moyee Samanta		279
	सुमन्तः चोधुरा	135		प्रबोधचन्द्रोदयनाट	布 Dr. Si	ushant Pradhan		288
व्यायिकवैयाकरणयो	ः नये कालतत्त्वमीमांसा			संस्कृतस हित्ये सु	रापानस्य प्रासर्	ङ्गकता		
	पिण्टु राउलः -	146			Dr. Lax	cmi Kanta Sarangi		
आधुनिकसंस्कृतसार्ग	हत्ये व्यङ्ग्यकवेः			नाट्यमण्डपविमर्श	- Dr. Budd	lheswar Sarangi		
डॉ. प्रमोदकमारनायव	कस्य सांस्कृतिक मूल्यावबाधनम्	V 125	199	अर्वाचीनसंस्कृतक	ाव्यधारा	Sheuli Barman,		305
3	शशीमधुरिया	168		ग्रन्थसमीक्षा -[310
				Writers' World		3592		313
				Wyasashri Regi	stration For	n		317

word is in the centre of all deliberations in contrast to the western tradition of grammar where 'Artha' or meaning acquires the centre point.

But, as described by Burnell, Aindra grammar prescribes four fold division of words (padas) namely: nām (noun), ākhyāta (verb), upsarga (preposition) and nipāta (particles).

In Pāṇini, the parts of speech are treated in a more complicated way. Although it uses the terms upsarga and nipata but not with that significance as found in the Aindra Grammar.

For, nāma (noun) Pāṇini used 'sup' and 'subanta' and for ākhyāta (verb) he uses 'tin' which apparently are more artificial and technical and belong to a far more advanced state of analysis.¹

Biresh Kumar Ph.D.
Central Institute of Indian Languages,
Mysore
E-mail:biresh.1962@gmail.d>m
Mob.No.: 9916336696

A.C. Burnell, 1875, Basel Mission Book and Tract Depository, Mangalore-p. 13

The Idea of 'Puruşa' in Śrimad-Bhāgavata and the Sāṃkhyakārikā: A Comparative Study

Monimala Mondal

Assistant Professor

Department of Sanskrit

Vol. XVII

Summary

व्यासश्री

The nature of 'puruşa' has been discussed in both Isvarakṛṣṇa's Sāṃkhyakārikā and the Śrimad Bhāgavata Purāṇa. Issues include its dharma, its role in the process of creation etc. An analysis of the two shows that in place of differences there are instead broad similarities in their handling of the issues in majority of the cases. Sāṃkhyakārikā's assertion that puruṣa is nirguṇa, moral, nirviṣaya, extraordinary and above all sense-imbued and eternal is repeated in the Bhāgavata. The function of prakṛti in creation is the same across both texts and so is that of the puruṣa when it comes in contact with prakṛti. Context and author intentionality reflect itself in the theory of punṣa as fundamentally distinct in both the texts. In the Sāṃkhyakārikā puruṣa is shown to be independent and acknowledged as the Supreme Being, while in the Bhāgavata a superior force is seen to override its supremacy.

Gushkara Mahavidyalaya

Key Words: Sämklivakürikä, Bhägavata, İsvarakışna, Puruşa, Nirguna

Scholars of Sāṃkhya accept Īsvarakṛṣṇa's Sāṃkhyakārikā as one of the texts which plays an explanatory role within the confines of Sāṃkhya philosophy. The theory and nature of the Puruṣa being one of the major terms thus dealt with. The Bhāgavata, on the other hand, is a key source for the Vaiṣṇavas. The latter, while discussing the theory of Bhāgavata, pulls in its ambit the terms and theories from Sāṃkhya including puruṣa. It would be pertinent here to keep in mind that the two texts are from two different chronological periods, one being philosophical and the other being devotional. Sāṃkhyakārikā was written in circa 4th-5thc CE1 while the Bhāgavata was composed in circa 11th to 12th centuries CE.2 According to Larson, these differences reflect in their approach and use of puruṣa as well.³ This provides the possibility for a study of the different approaches to the term in the texts which will be the concern of the essay.

Puruşa appears in various skandhas of the Bhōgavata where the outhor of this Purāṇa tries to explain soul's (jīva) salvation following the achievement of viveka-jñāna. Knowledge of puruṣa as well as an understanding of its role is essential for achieving viveka-jñāna. In the 16th adhyāya of the 3rd skandha Kapila while speaking to his mother Devāhuti discusses the character and nature of the 25 principles, one of which being puruṣa. He savs —

anādirātma purušo nirguņah prakṛteh parah l

prawagdhāmā swayamįyotivišwam yenasamanvitam 114

The puruşa, according to Kapila, is nitya, nirguna, atīndriya, svayamprakāša and is separate from prakṛti and the paramātmā. Again in the 7th skandha Prahlāda while explicating puruṣa to his companions follows Nārada to describe it as —

ātmā nityo 'vyayah šuddhah ekah kṣetrajnah āšrayah l avikriyah svadreheturvyāpako 'sañiñanāvṛtah [] ⁵

The ātmā is permanent, indestructible, not corrodible, pure, unparalleled, omniscient, unadorned, root of all things, always by oneself.

As puruşa has neither the origin nor the destruction hence it is eternal. Due to the absence of saitva, tamas and rajas from the character of the puruşa, it is called as nirguna. In fact, these gunas are attributed to the prakṛti. The puruṣa is not perceived by the senses as it is formless and indefinite. The sense-organs being born from prakṛti can only feel and understand those that are mothered by it. Puruṣa, as mentioned above, is beyond the features related to prakṛti. Išopaniṣad s assertion bolsters this argument -

nainaddevä äpnuvan pürvamarşat f6

Even the Mīmāṃsakas are of the opinion that puruşu cannot be known and understood as material objects.

mīmāmsakādyavimata jňānavişayatvam vārayati - swayamjyotih 7

That is, the puruşa is the knower not the matter to be known. Although both puruşa and prakţti are eternal the non-existence in the former and existence in the latter of the three guṇas makes them distinct and different. Puruşa is stable and the guṇas do not effect changes in it. Being immutable it is avyaya. The Śrutis opine that puruşa is,

rico kşare parame vyomanniti sruteh8

The puruşa being free from pleasure and misery is pure and pristine. The puruşa is ubiquitous, endless and unembellished.

sa imällokän srjate'ti šruteh9

The purusa is all-knowing

vijňātāramadhikena vijanīyaditi šruteh 10

The Sāṃkhyakārikā explains the puruşa opposite to the similarity that exists between vyakta and avyakta. Išvarakṛṣṇa notes that the puruṣa is -

triguņamaviveki vişayah sāmānyamacetanam prasavadharmi l

vyaktam tatha pradhanām, tadvīparītastatha ca pumān 111

Thus the puruşa is nirguna, i.e. beyond the three gunas. Possessing knowledge it is discerning, exceptional, conscious and constant. But, it should always be kept in mind that the puruşa though possessing of avyakta characters of not being born of anything and eternal, it also has vyakta's plural character. Isvarakṛṣṇa also notes the same. All created objects are the combination of two or more of the tri-gunas hence saguṇa, while the puruṣa is not so and hence is discerning. The puruṣa cannot be known or used as material objects. There is nothing common or mundane about it. To the contrary all unconscious things are revealed in the light of the puruṣa who is conscious and possessed of the said light. Commenting on the unchangeable and non-productive nature of puruṣa Gaudapāda notes that:

aprasavadharmī puruşo nahi kiñcit puruşatprasūyate12

As mentioned above, the puruşa does not undergo any change in reality. The 2nd kārikā refers to puruşa as 'jňa' the knowing and not to be known. Aniruddha in Yuktidīpikā while discussing the term jňa says

cetanāšaktirūpatvā (cetanāšaktirūpatvāt) ceitram gunavṛttam jānātīti jhah 13

व्यासश्री

The above discussion shows that in broad terms there is no major difference regarding the character and nature of purusa as stated both in the Bhōgavata and the Sāmkhyakārikā. However, as has been stressed earlier, it should be noted that the difference in nature of the texts and their period of composition has left their marks on their interpretations of the same terms. The divergences are visible not only in the texts but in their commentaries as well and hence are targets for discovery.

Śrīdharasvāmī, the famous commentator of the Bhāgavata, talks about two forms of the puruṣa—the fiva and the īśvara. The undiscerning puruṣa coming under the thrall of prakṛti and getting entangled in saṃsāra is the fīva. The discerning Puruṣa, on the other hand, controlling prakṛti and bringing about creation is called the īśvara—puruṣasca fīveśvararūpen dvividhah, tatra yah prakṛtiyavivekena saṃsarati sa fīvah, yastu prakṛtiṃ vašīkṛtya viśvasṛṣtyādi karoti sa parameśvarah¹⁴

Moreover in the 4th skandha of the Bhāgavata Dhruva has stated different features in characters of the fīva and the īšvara thus emphasising the acceptance of two forms of puruşa. Išvara being unbound, pure, omniscient and immutable is different from the fīva.

tvantu vyatiriktah jivavilaksana ebasse tisthati 15

It is with the blessings of the Tsvara that five achieves salvation -

jivastu tvat prasādānmucvate 16

Jiva is sullied, ignorant, somnolent, transient, exists under the auspices of the trguna and so the features of the *lisvara* are reverse to those of the *fiva*. The difference between *fiva* and *lisvara* is further clarified in the 11th skandha.

suparņavetau sadrišyau sakhāyau yodrcchaitau kṛtanīḍau ca vṛkṣe l
ekastayoh khādati pippalānnamanno niranno pi balen bhūyān!!
ātmānamanyañca sa veda vidyānapippalāda na tu pippalādah!

yo'vidyaya yuk sa tu nityabaddho vidyamayo yah sa tu nityamuktah 1 /17

Vol. XVII

Bhāgavata's contention follows Upanişadic thought in this regard. The Mundakopanişad while talking about jīva and īšvara states:

> dwä suparnā sayujā sakhāyā samānam vṛkṣam pariṣasvajāte l tayoranyah pippalam svādvatti anašnannanyo avicākaṣīti [[1]]

In the Sāmkhyakārikā Išvarakṣṣṇa while stating about the plurality of the puruṣa never comments about its dual form – jīva and išvara. In contradiction, the Bhāgavata claims about its dual formal nature which, furthermore, is superceded by bhagavāna, the ultimate entity. The cogitation of the Bhāgavata regarding the ātmā are deeply influenced by Vedānta. In the Vedānta the ultimate consciousness is recognised as brahma, išvara and jīvātmā. This idea is very much similar to Bhāgavata's paramapuruṣa bhagavāna, išvara and jīvātmā. This can be seen as a major difference between the approaches of the Sāmkhyakārikā and those of the Bhāgavata regarding the puruṣa.

The division of the purusa as stated in

the $Bh\bar{a}$ vivita rais is the question whether it supports the existence of pluralism of purisa or the idea of a single on. A cursory glance would give the impression of it supporting the former idea. However, Prahlāda, while describing $\bar{a}tm\bar{a}$ calls it the one (eka) and Srīdhara further explains the term eka in his commentary quoting the Sruti

ekah - ekamevādvitīya miti šruteh l 19

This idea of oneness has been emphasised for several times in the *Bhāgavata* through the comments of Śukadeva in the 12th skandha:

nahi satyasya nänätvamavidvän yadi manyate l nanatvam chidrayoryadvajjyotisorvätayoriva l f⁰

Śrīdhara stresses this oneness further when he is saying 'upādhikṛta ityāha nānātvamiti.21

It seems that the *Bhāgavata* intends to impose potentiality of *jīvā*'s salvation by giving stress on the 25 principles of Sāṃkhya and the role of *prakṛti* and *puruṣa* in achieving consciousness i.e. the *viveka-jūāna* without eschewing influence of Vedānta as well. Maybe the need of the bhakta for complete self-sacrifice at the feet of an individual deity pushed the *Bhāgavata* more towards Vedānta rather than Sāṃkhya, the latter asserting the existence of many *puruṣas*. This shows a fine differentiation between the *Bhāgavata* and the *Sāṃkhyakārikā* regarding the status and forms of *puruṣa*.

It appears that Sāmkhya's puruşa in

the Bhāgavata Purāṇa becomes enveloped by the idea of avatāras. It should be mentioned here that Samkhya's idea of puruṣa is quite similar to Bhāgavata's avatāra-puruṣa. In explaining the theory of creation the paramatatīva is always required for such creativity as the causative principle in all the Śāstras such as the Upaniṣads, Darṣana, Purāṇas etc.. This causative principle has been termed as brahma, paramātmā, puruṣa, bhagavāna etc. in various texts. But as the paramatatīva is eternal, nirguṇa and passive, the act of creation requires the presence of another principle. This principle, a part of paramatatīva, is the Upaniṣadīc hiraṇyagarbha or kāryabrahma, Vedantic tēvara and Puranic puruṣāvatāra.

The idea of avatāra germinated in the Puraņic texts has no relevance in the early Indian philosophical musings or Upaniṣadīc thoughts -

sa aikṣat bahusyāṃ prajāyeyam, tat sṛṣṭvā. tadebanupravišat²²

Scholars are trying to find out that there are possibilities inherent in the *Upanişad*ic and Vedic thoughts for existence of something akin to the idea of avatāra and their tīlā. The Bhāgavata defines avatāra as - aprapaūcāt prapaūce avataraṇam avatārah²³

It further notes that the creation of the universe is the result of the action of the puruṣāvatāra, a part of the paramotatīva -

jagrhe pauruşam rüpam bhagavān mahadādibhih l sambhūtam şodasakalamādau lokasisrksavā 11²⁴ While describing the nature of bhagavāna the Bhāgavata recounts that the presence of Puruşa activates Prakṛti to create. This Puruṣa referred to as bhūmā puruṣa is nothing but an avatāra of the paramatatīva.

ādyo'vatārah puruşah parasya 25

The idea of Bhāgavata puruṣāvatāra in its role as the catalyst of prakṛti's efforts to create is majorly similar to the ideas as expounded by the Sāmkhya, especially Sāmkhyakārikā. However, it can be stressed enough that in the Bhāgavata, puruṣa is not the independent principle as it is dependent on other principles. The prakṛti-puruṣa tattva is the ultimate principle in the Sāmkhya system but this tattva is not of much importance in the Bhāgavata. This is emphatically postulated time and again in the Bhāgavata. Mahādeva in his dialogue to Bhagavāna says that someone calls you bhagavāna while parapuruṣa of the prakṛti-puruṣa by others.

twām brahma kecidavayantyuta dharmameka eke param sadasatoh puruṣam paresham fb

Śrīdha a in his commentary says something alike when he clearly states that the Vedāntics refer to bhag vāna as t ahma while Sānikhya talks about it as parapuruşa, who is, in fact, above the prakr -puruşa.

twām brahma vedantino vayānta manyante l...prakṛtipuruṣayoh param pumaṃsam sāmkhyah f^2

That the Sāmkhya system accepts bhagavāna as a principle above the puruşa, is admitted by the Bhāgavata. But the Sāmkhyakārikā does not give recognition to the statement of the Bhāgavata. The existence of the paramatatīva at the top of the puruşa, which moreover, is seen as a part of the former relegates the Sāmkhya-puruşa to dependence. Puruşa in the Sāmkhya system is glorious in its independence and unfettered. It is the paramatatīva and not the bhagavāna. Gaudapāda in his commentary of 'tadviparītastathāca pumān' explicates the term 'tathāca' of this kārikā thus—

kim ca paratantram vyaktam svatantramavyaktam tathāca pumānapi svatantrah²⁸

In conclusion it should be stated that though there are differences between the two texts regarding

the status of puruşa and the existence or non-existence of principles higher on the hierarchy than puruşa its importance as well as its role in Creation is the common platform where Bhāgavata

and Sāmkhvakārikā completely agree with each other. Both agree to the theory that it is the

unification of prakrti and puruşa that germinates the universe. Even Bhāgavata with its insistence

of the supra-puruşa principle of paramatatıva or paramātmā complies with the existence of the

prakrti-puruşa theory as the first condition of creation. The Srimad Bhāgavata, the scripture of

eternal emancipation is full of devotional sentiment. Thus, in this devotional scripture the

philosophical thought which is apparently less in sentiment, is germinated by the devotional

sentiment and finally it is manifested in a new form in the world of philosophy.

Note: BP in the endnotes stands for Srimad Bhagavata Purana

Endnotes

¹ Hulin, p. 127

2 Basel, p. 4

³ Larson, p. 15

⁴BP 3.26.3, p. 1191

5 BP 7.7.19, p. 2811

§ Isopanisad 3, p. 5

⁷ Śrīdhara's Commentary, BP 3.26.3, p. 1191

8 Śrīdhara's Commentary, BP 7.7.19, p. 2811

9 ibid, p. 2811

10 ibid, p. 2811

11 Sämkhyakärikä 11, p. 117

12 Gaudapāda's Commentary, Sāmkhyakārikā 11, p. 55

13 Yuktidîpikā, Sāmkhyukārikā 2, p. 55

14 Śrīdhara's Commentary, BP 3.26.4, p. 1191

15 Śrīdhara's Commentary, BP 4.9.15, p. 1468

16 ibid, Śrīdhara's Commentary, p. 1468

17 BP 11.11.6, p. 163-64

18 Mundakopanişad 3.1.1, p. 165

19 Śrīdhara's Commentary, BP 7.7.19, p. 1191

20 BP 12,4,30, p. 499

21 Eridhara's Commentary, BP 12.4.30, p. 500

22 rībhāga alāmritvarsinī, BP 1.3.1, p. 70

23 bid

24 BP 1.3.1, p. 70

25 BP 2.6.42, p. 593

26 BP 8.12.9, p. 3074

27 Śrīdhara's Commentary, BP 8.12.9, p. 3075

28 Gaudapāda's Commentary, Sāmkhyakārikā 11, p. 57

References

Bandyopadhyaya, Ashok Kumar (Ed.). (2008). Sāṃkhyakārikā with Gadasa and Tatiyakananudī. Kolkata: Sadesh (in Bengali)

Basel, Peter Charles. (2012). The Samkhya System of the Bhagavata Person (Usassami, Radhabinod (Trans.) & Krishnadas Smrittirtha (Ed.). (2006). Samkhya System of the Bhagavata Person (Usassami, Radhabinod (Trans.) & Krishnadas Smrittirtha (Ed.). (2006).

Goswami, Narayana. (Trans. & Ed.). 2000. Sāmklīvatauvokoumusti. Kolora Samklīvatauvokoumusti.

Goswami, Radhabinod (Trans.) & Krishnadas Smrittirtha (Ed.) (2007)

Kolkata: Girija Library Goswami, Radhabinod (Trans.) & Krishnadas Smrititirtha (Ed.). (2008)

Kolkata: Girija Library (in Bengali) Goswami, Radhabinod (Trans.) & Krishnadas Smrititirtha (Ed.). (2012). S Kolkata: Girija Library (in Bengali)

Hulin, Michel. (1978). A History of Indian Literature, VII, VI, Fase 3, Western VIII.

Larson, Gerald James. (2011). Classical Sămkhya: An Interpretation of Its Hawy

Shastri, Govind (Commentary). (1964). Ishadidashopanishad with Shankara Delhi: Motilal Bunarsidass

Tripathi, Yadupati. (Trans. & Ed.). 2005. Yukidīpikā. Kolkata: Sanskrit Pustak Bengali)

IJCRT.ORG

ISSN: 2320-2882



INTERNATIONAL JOURNAL OF CREATIVE RESEARCH THOUGHTS (IJCRT)

An International Open Access, Peer-reviewed, Refereed Journal

Salun: A potters' village; Sociology of Pottery Making Culture in a Village in the District of Purba Bardhaman

Dr. SURAJIT RAUTH
Assistant Professor, Department of History,
Gushkara Mahavidyalaya, Purba Bardhaman

The history and development of ceramic art and industry is traced by an enquirer since remote antiquity till recent times. The development of ceramic art and industry is closely intertwined with the socio-cultural aspects of life led by those who devoted themselves throughout to the ceramics popularly known as potters, *Kumor* or *Kumbhakaras*. The ethno-archaeological study centering round the ceramics is spread over a vast territorial jurisdiction of this country. But at present I have concentrated only on the district of Purba Bardhaman. The areas surveyed by me in this district include rural, semi-urban, urban areas inhabited by a large number of potters' families, those who are divided among castes and sub-castes with their characteristic socio-cultural orientation. This study is an attempt to make an in depth study of the socio-cultural cum economic aspects of the ceramic artists' inhabiting in some parts of Purba Bardhaman District. The potters of these areas are found to follow their age-old or traditional techniques with some modern ones. My contention may be verified by the actual survey I have made in the village Shalun, in this district.

The district of Purba Bardhaman is geographically divided by river Damodar from the district of Bankura. On the southern part of the district we find a number of blocks. Khandogosh is one of such blocks that have a number of potters' dominated villages. On the northern part of this block we see a small village Salun. Salun is a Hindu dominated village with multi caste settlements grown in the village. Beside the large concentration of potters, we find here different Hindu caste groups such as *Brahmin, Kayastha, Goala, Kamar, Bene*, Bagdi, *Bouri* etc. Census 2001 confirms us that it encompasses an area of 280.0 hectares of land with a big population of 3060, of which 1552 are male and 1508 are female. This large section of people live in 7 localities divided into 644 households. This report enumerates that the village has a sizeable schedule caste population of 1486 and with 192 schedule tribe people.¹

Salun is connected with Bardhaman town and with Bankura by a pacca road. The village has two Primary schools, one I.C.D.S. centre, one Adult Literacy Centre, one Sub- health Centre etc. The village stands nearer to river Damodar as well as to river Shali. So the village is enriched by alluvial soil of Damodar basin. The land of this area is much fertile for growing crops. The villagers have been enjoying wide spread irrigation facilities. A fair number of villagers directly or indirectly depend on agriculture. Census 2001 records that, the total numbers of workers in the village is 1346 among which 172 are cultivators and 445 are agricultural labourers. The report also reveals that the number of household workers in the village is 92. Salun is well known in the district as a potters' village. The chief cottage industry in the village is pottery though the village has developed some brick industry as well.

river-sand and kiln-ash as temper. Colour clay or pigment, another important raw material known as *Banak* and used as slip is obtained from a village field near Sonamukhi, Bankura. Two types of slips are used, red and white, known to the potters as '*Lal Banak*' and '*Kalo Banak*'. At present the potters go in a group to collect this colour clay and bring it jointly which costs nearly Rs. 3000/ per truck.

Slip-

Like the *Radh*i potters of Bardhaman, Bankura and Birbhum the potters of Salun make slips of two colours stated above, through the process of decantation with the help of rain water. ¹³The experienced potters maintain that a good quality of red slip could only be obtained from rain water. Slips are applied on both side of rim, neck, and on belly portion of the exterior side of a vessel. (Fig.-11)

Kiln (Poan)

Kiln is of two types vertical and horizontal, both of which are used by the potters of West Bengal as well as of India. ¹⁴ The potters of Salun bake their vessels only in a vertical kiln (*Gol Poan*), unlike the potters of other districts in West Bengal. (**Fig.-12**) Kiln is known to them as '*Pon*,' '*Poan*' or '*Shal*'. There are 14 kilns in the village which are used by the 21 potters' families working in the village. All the kilns are of vertical type with two different shapes, rectangular and circular, though the former one being a few in numbers. It is learnt that previously they used horizontal kiln (*Kulo Pon*), but at present they use only vertical one with having a number of perforations on its girth. The size of this type of kiln varies between 8 feet to 10 feet in diameter in case of circular one and in case of rectangular; it ranges between 8 feet to 12 feet in length and 6 feet to 9 feet in breadth. The girth or the muffle stands almost 36 inches above the ground. The potters of this village make the kiln chamber wide enough. The size of the perforated girth indicates that at least 350 to 400 vessels of different sizes can be accommodated at a time for firing. The vessels are arranged inverted in a circular manner. (**Fig.-13**)

Fuel (Jal)

The potters use saw dusts, hays, dry leaves etc. as fuel. While arranging the vessels, it is seen that they put pieces of woods in between the rows to make the pots baked well. They hold that it takes about 4 hours to bake the vessels well. Cost of firing as told by them is Rs. 900 to 1100 per firing. It is also learnt that at the initial stage of first two hours, fuels are supplied slowly and after that the intensity of supplying fuels is increased and are fed fast. The potters of Salun maintain that they bake 350 to 400 pots at a time in a kiln which worth about Rs. 3000 to 4000, of which Rs. 2000 to 2500 come as profit to them. It is also learnt that most of the potters fire their pots once or twice in a month, with the exceptions of Jaladhar Pal and Haladhar Pal (Two brothers) who can arrange the same once in a week. (Fig.-14)

Throwing of vessels on wheel (Bhiyano)

In the process of manufacturing vessels throwing is the principal job or making of the vessel by wheel. Whether it is wheel made or hand made every vessel has to go through the process of manufacturing by a wheel. Throwing is the process rather different stages of manipulation of fingers by the potters to make a pot or vessel. (**Fig.- 6,7**) This stage actually exhibits their craftsmanship or excellence to make various pots wit different shapes and designs.

Marketing --It is well known to the people of Bardhaman, Birbhum and Bankura that Salun is famous for its traditional earthen ceramic or pottery. The potters sell their products through agents and by them from their houses as well. The aged potters hold that their products had a larger market in the districts of Purba and Paschim Bardhaman, as well as in Bankura too. It is learnt that they generally sell their product in different village *Hat*, such as in Khandogosh, Rasulpur and in Patrasayer etc and in various shops in Bardhaman town. They also hold that a number of male and female agents from neighboring villages as well as from different places



Fig.13. Arrangement of vessels on kiln



Fig.14. Firing in kiln



Fig.15. Wheel made vessels(Red Ware)



Fig. 16. Wheel made vessels (Black Ware)

IJCRI

IJCRT.ORG

ISSN: 2320-2882



INTERNATIONAL JOURNAL OF CREATIVE RESEARCH THOUGHTS (IJCRT)

An International Open Access, Peer-reviewed, Refereed Journal

THE STUDY OF TRADITIONAL POTTERY MAKINGIN WEST BENGAL AND IT'S CONNECTION WITH MEGALITHIC CULTURE

DR. SURAJIT RAUTH

Assistant Professor

Department of History

Gushkara Mahavidyalaya

University of Burdwan

West Bengal

Introduction

The present paper is an attempt to explore the possibility for tracing the relationship of the pottery making activities between the potters of Megalithic culture and the others of eastern India. Though my basic knowledge about pottery making activities and the communities involved in such activities with reference to West Bengal, in this paper I have tried to trace the relationship of the above cultural matrix. We are aware about the fact that the Chhotanagpur plateau played an important role in the evolution of so called Megalithic Cultural tradition both informed as Sepulture and the non-sepulchral. It is also evident from the wide distribution of Dolman, Menhir and other types of memorial stones including Vir Sthambha (Hero stone) and other. Pottery is also reported from such Megalithic site. In this context it is to be noted that Asura cultural sites of the core areas of Chhotanagpur plateau like Palamo, Ranchi, Santal Pargana, Singbhum areas had association with Megalithic tradition. Hope my paper will also focus on the pottery making activities of Asura culture and its association with West Bengal pottery making activities. Excavation at Saratkhel (Ranchi) confirmed the pottery making activities of Asura culture bearing social groups and their association with so called Megalithic Culture. Therefore, I will also try to trace the relationship between the tribal communities and the non-tribal communities of Eastern India in the context of pottery making activities. This study is

Forming (*Garan Kara or Uchho Dewa*) –The stage of forming succeeds thinning the wall. In this stage we observe the use of a tool first in the process of throwing. The tool which helps to some extend to give the desired shape of the vessel is called *Uchho*. It is a bamboo shaper.

Collaring- It is the technical acumen of a potter that forms various types of rim and neck of a pot with his fingers and the bamboo shaper. Here is an interesting point to be noted that each and every wheel thrower of a village has got a distinct feature of his product so far the neck and rim of a vessel is concerned. (**Fig.-5**)

Smoothening- (*Nyata Dewa*) Smoothening of a vessel while on wheel, takes place after the stage of collaring. Smoothening is done generally either by a wet mop which the potters call as '*Nyata*' or by the bamboo shaper (*Uch*o).

Cutting off- (*Pagui Namano*) Once the act of smoothening is completed the potters get them ready to detach or cut off the vessel from the remaining clay. Here an important point is to be noted that thread is used only in cases of small vessels, which are made complete on wheel. On the other hand a needle or a small thin bamboo slice is used to detach those vessels which are made half or incomplete, keeping a hole on the lower portion for luting to make them complete. The *Konnoujia* and *Maghaiya* potters of Malda, the tribal potters and the traditional potters of Bengal use thread to detach pot since all of them make large and medium size vessels pots on wheel.

The megalithic vessels recovered from Ranchi District and from other sites of Jharkhand and Bihar are mostly wheel turned and medium to thick fabric. The bowls, dishes, large and deep basins, large and medium vase and Handi or other cooking vessels recovered from those sites must had required joining or luting as it is said earlier.

Beating after throwing-Beating of wheel thrown pots is entirely done by the potter himself or by any male member of his family. It is only in case of handmade vessels where female potters are seen to beat vessels to make them complete one. It is to be noted that the potters of various groups entirely depend on their women folk for manufacturing handmade pots. Beating is done to enlarge a vessel as well as to give it the required shape with the help of an anvil and beater. The *Konnoujia* and *Maghaiya* potters in the districts of Purba Bardhaman, Bankura and Birbhum do not require beating since they manufacture complete small pots.

Slip treatment- Use of slip in earthen ceramics is a well known phenomenon in pottery manufacturing technology. It is important to note that categorization of ceramics in India is done according to the slips applied on them. For example, when we say Northern Black Polished ware, it presumes the slip of black applied to them. Archaeological excavations in Ranchi district as well as in other areas of Jharkhand, Bihar and in Chhotanagpur plateau areas unearthed kinds of potteries not only with various shapes and fabrics but



ISSN: 0587-1646

ANVĪKṢĀ

RESEARCH JOURNAL OF THE DEPARTMENT OF SANSKRIT (REFEREED JOURNAL)

VOL. XLII Part-II

General Editor

Dr. Ashok Kumar Mahata

JADAVPUR UNIVERSITY

KOLKATA - 700 032

February, 2021

CONTENTS

PART-II

1.	मीमांसाकनये अपूर्वम् — एको विमर्शः दिलीप-पण्डाः	
2.	Śrī-Lakṣmī: The Erratic Consort of Royal Power	
-	Aditi Roy	
3.	Rasa and Vaiṣṇava Rasasāhitya Vis- à -Vis Rasaśāstra	9
	Sebanti Sinha	3-
4.	চরকসংহিতায় সাংখ্যের প্রভাব : একটি সমীক্ষা	w.T.
	বিভাস মিস্ত্রী	4:
5.	किरणावल्यां परमाणुनिरवयवत्ववादः	
	प्रलयो व्यानार्जी:	56
6.	শ্রীমদ্ভগবদ্গীতার আলোকে প্রকৃতি ও পুরুষ	
	সুদীপ্তা হালদার মাইতি	54
7.	न्यायवैशेषिकसम्मतं पदार्थस्वरूपम्	
	विश्वरूपघोषः	64
8.	Mahābhārata's Polity — Rings True Today	
-	Supriya Pal	68
9.	মহাকবি কালিদাসের দৃশ্যকাব্য-সমূহে পরিবেশভাবনা	
70	রাহল দেব বিশ্বাস	83
10.	হাস্যরসবিশ্লেষণাবসরেপঞ্চতন্ত্র: একটি সমীক্ষা	
11	জুবিন ইয়াসমিন	89
11.	জরন্তভট্টের ন্যায়মঞ্জরী অনুসারে অনুমানের শ্রেণীবিভাগ	
12	মলিরা ঘোষ	94
12.	Āhāra: An Ethical Study	10094
12	Geetanjali Tripathy	113
15.	न्यायकुसुमाञ्जलिग्रन्थस्थितपञ्चमस्तवक ईश्वरस्थापनम् देवशी खांडाः	
14	ভয়দ্ধর রুদ্রের মঙ্গলময় শিবে রূপান্তরের ইতিহাস	119
14.	এশী সাহা	124
15	বৈদিক ও বর্তমানের ভিত্তিতে দলিতচচা	124
10,	কৌশিক সরকার	136
46	শ্রীমদ্রাগবতমহাপুরাণ ও সাংখ্যকারিলা, প্রকৃতি-ভাবনা : একটি তুলনাত্মক আলোচনা	130
	মণিমালা মণ্ডল	146
17.	महाभाष्योक्तलोकन्यायानां वर्त्तमानसमाजे प्रासङ्गिकता	140
	स्वर्णलता पण्डाः	154
18.	পাণিনির দৃষ্টিতে ভারতীয় সমাজ : একটি সমীক্ষা	154
	মান্স কুমার ঘোষ	162
19.	पाणिनीयव्याकरणे परिभाषापर्यालोचनम्	100
	अरिन्दम-मण्डलः	174
20.	Rethinking the Position and Embodiment of the Goddess in Hindu Religious Tradition:	
	A Study of Annadāmangala and Sāvitrī	
	Mahua Bhattacharyya	180
21.	পারিজাতহরণচম্পূতে দৃষ্ট শেষশ্রীকৃষ্ণের রচনাশৈলী সমীক্ষা	
	শ্রীময়ী ঘোষ	189

শ্রীমদ্ভাগবতমহাপুরাণ ও সাংখ্যকারিকার প্রকৃতি-ভাবনা : একটি তুলনাত্মক আলোচনা মণিমালা মণ্ডল

সারসংক্ষেপ

ঈশ্বরকৃষ্ণের সাংখ্যকারিকা ও শ্রীমদ্ভাগবতপুরাণ – এই উভয় গ্রন্থে প্রকৃতিতত্ত্বের স্বরূপ নির্মাপ হয়েছে। স্বরূপ, ধর্ম, সৃষ্টি প্রক্রিয়ায় তার ভূমিকা, এই সকল গুরুত্বপূর্ণ বিষয় সমূহকে উভয় গ্রন্থের নিরিখে পর্যক্রের দেখা যায় অধিকাংশ ক্ষেত্রে তাদের পরস্পরের মধ্যে তেমন কোন মতপার্থক্য নেই, বরঞ্চ মতাদর্শগত সাদৃশ্ব চোখে পড়ে। প্রকৃতি অহেতুমৎ, ত্রিগুণাত্মক, অবিবেকী, বিষয়, সামান্য, অচেতন এবং প্রস্বধর্ম বিশিষ্ট – সাংক্রের এই ব্যক্তব্য সম্পূর্ণ অবিকৃত রয়েছে গ্রীমদ্ভাগবতে। সেইরূপ জগৎ সৃষ্টিতে প্রকৃতির ভূমিকা উভয়ত্র প্রায় একই ব্যাখ্যাত হয়েছে। পুরুষের সান্নিধ্যে প্রকৃতির সংক্ষোভের বিষয় নিয়েও কোন মতান্তর নেই। তবে আধারের আধ্বয় যেহেতু কিছুটা প্রভাবিত হয়ে থাকে তাই একই প্রকৃতিতত্ত্বগত চিন্তায় গ্রন্থদ্বয়ের নিজস্ব মৌলিক চিন্তর ঘটেছে। সাংখ্যকারিকায় প্রকৃতিতত্ত্ব সম্পূর্ণ স্বতন্ত্রতত্ত্ব রূপে প্রতিপাদিত হয়েছে, এখানে প্রকৃতি স্বাধীন। প্রকৃতির স্বতন্ত্রতা সেইভাবে অক্ষন্ধ থাকেনি, প্রকৃতি এখানে পরাধীন।

শব্দসংকেত: সাংখ্যকারিকা, শ্রীযদ্ভাগবতপুরাণ, ঈশ্বরকৃষ্ণ, প্রকৃতি, গুণত্রয়, স্বতন্ত্র

সাংখ্যাচার্য্য ঈশ্বরকৃষ্ণ বিরচিত সাংখ্যকারিকা গ্রন্থটি সাংখ্যদর্শনের অন্যতম প্রামাণ্য গ্রন্থ রূপে প্রসিদ্ধ গ্রন্থে সাংখ্যদর্শনের অন্যান্য তত্ত্বের সঙ্গে মুখ্যতত্ত্ব প্রকৃতির স্বরূপ প্রতিপাদিত হয়েছে। অন্তর্ম আকর গ্রন্থ। এই গ্রন্থেও ভগবতত্ত্বের আক্রেপ্রসঙ্গোদর্শনের অন্যান্য তত্ত্বের সঙ্গে প্রকৃতিতত্ত্বের স্বরূপ আলোচিত হয়েছে। সাংখ্যকারিকা ক্রেছে, শ্রীমদ্রাগবত ভক্তিমূলক গ্রন্থ এবং গ্রন্থদৃটি ভিন্ন ভিন্ন সময়ে রচিত । সাংখ্যকারিকার রচন্ত্র আনুমানিক খ্রিস্টিয় চতুর্থ থেকে পঞ্চম শতক এবং ভাগবতের রচনাকাল আনুমানিক খ্রিস্টিয় এক্রে থেকে দ্বাদশ শতক। সেই কারণে দুটি গ্রন্থে প্রতিপাদিত একই প্রকৃতিতত্ত্বগত ভাবনা স্বাভাবিক ভ্রম্

- ^{২০} তত্ত্বকৌমুদী, সাংখ্যকারিকা ৩, পৃ. ৩৬।
- ³³ সाश्याकातिका ७, मृ. ७৫।
- ^{১২} তত্ত্বকৌমুদী, সাংখ্যকারিকা ৩, পৃ. ৩৬।
- ^{১0} घाठेतनृत्रि, माश्याकातिका ७, পृ. ১১২।
- ১৪ ভাগবত ৩/২৬/৪, ১১৯১।
- 🌣 দ্রীধরটীকা, ভাগবত ৩/২৬/১০, পু. ১১৯৪।
- ^{১७} गार्ठतवृद्धि, সाश्याकाविका २, পृ. ১১२।
- শ শ্রীধরটীকা, ভাগবত ৩/২৬/১০, ১১৯৪।
- ^{১৮} গৌড়পাদভাষ্য, সাংখ্যকারিকা ১০, পৃ. ৫২।
- ३৯ তত্ত্বৈব।

- 智

- ^{২০} ভাগবত ৩/২৬/৪, প্. ১১৯১।
- ্র শ্রীধরটীকা, ভাগবত ৩/২৬/৪, প্. ১১৯১।
- ২২ ভাগবত ৩/৭/৪, পৃ. ৮৪৪।
- 🎨 जरमन ४/১२/७४, शृ. ७०४)।
- ^{২৪} গৌড়পাদভাষ্য, সাংখ্যকারিকা ২২, পৃ. ৯৪।
- ^{२६} माश्चार्थतकनडासा, माश्चामूद्य ১/৯২, পृ. १०।
- २७ जाश्चिमुख ১/४२, পृ. १०।
- ^{২৭} তত্ত্বকৌমুদী, সাংখ্যকারিকা ৫৭ পৃ. ৩৩৩।
- ^{२५} माश्चाकातिका ७১, পृ. २८२।

চিত গ্রন্থপঞ্জি

্ত হ

পিলঃ। সাংখ্যসূত্রম্। সম্পা. রামশঙ্কর-ভট্টাচার্যঃ। বিজ্ঞানভিক্ষুকৃত-ভাষ্য-সমেতম্ । বারাণসী : তীয়-বিদ্যা-প্রকাশন, ২০০২ বিক্রম-সম্বৎ (১৯৬৮)।

ना :

রকৃষ্ণ। সাংখ্যকারিকা। সম্পা. স্বামী দিবাকরানন্দ। *মাঠরবৃত্তি* সহ। কলকা সংস্কৃত পুস্তক ভাণ্ডার,

–। সম্পা. অশোককুমার বন্দোপাধ্যায়। গৌড়পদভাষ্য সহ। কলকাতা : সদেশ, ১৪১৪ বলাজ।

সম্পতিমিশ্র । সাংখ্যতত্ত্বকৌমুদী । সম্পা, নারায়ণ চন্দ্র গোস্বামী। কোলকাতা : সংস্কৃত পুস্তক ভান্ডার, ৩৬ বঙ্গাব্দ।

মদ্রাগবত। সম্পা. রাধাবিনোদ গোস্বামী। কলকাতা : গিরিজা লাইব্রেরী, ১৯৯৩।

nglish:

asel, Peter Charles. The Samkhya System of the Bhagavata Purana. University of Iowa: npublished thesis), 2012.

ulin, Michel. A History of Indian Literature, vol. V1, fasc.3: Samkhya Literature. Wiesbaden: tto Harassowitz, 1978.

arson, Gerald James. Classical Samkhya. Delhi: Motilal Banarsidass, 2011.



Contents lists available at ScienceDirect

Food and Chemical Toxicology

journal homepage: www.elsevier.com/locate/foodchemtox





Immunotoxic role of organophosphates: An unseen risk escalating SARS-CoV-2 pathogenicity

Prem Rajak ^{a,*}, Abhratanu Ganguly ^b, Saurabh Sarkar ^c, Moutushi Mandi ^d, Moumita Dutta ^e, Sayanti Podder ^f, Salma Khatun ^g, Sumedha Roy ^h

- ^a Department of Animal Science, Kazi Nazrul University, Asansol, West Bengal, India
- Post Graduate Department of Zoology, A.B.N. Seal College, Cooch Behar, West Bengal, India
- ^c Department of Zoology, Gushkara Mahavidyalaya, Gushkara, Purba Bardhaman, West Bengal, India
- ^d Toxicology Research Unit, Department of Zoology, The University of Burdwan, Purba Bardhaman, West Bengal, India
- e Departments of Environmental and Occupational Health Sciences, University of Washington, Seattle, Washington, USA
- f Post Graduate Department of Zoology, Modern College of Arts, Science and Commerce, Ganeshkhind, Pune, Maharashtra, India
- ⁸ Department of Zoology, Krishna Chandra College, Hetampur, West Bengal, India
- ^h Department of Biomolecular Medicine, Faculty of Medicine and Health Sciences, Ghent University, Belgium

ARTICLE INFO

Handling editor. Dr. Jose Luis Domingo

Covidative stress SARS-CoV-2 COVID-19 Antioxidants

ABSTRACT

Consistent gathering of immunotoxic substances on earth is a serious global issue affecting people under pathogenic stress. Organophosphates are among such hazardous compounds that are ubiquitous in nature. They fuel oxidative stress to impair antiviral immune response in living entities. Aside, organophosphates promote cytokine burst and pyroptosis in broncho-alveolar chambers leading to severe respiratory ailments. At present, we witness COVID-19 outbreak caused by SARS-CoV-2. Infection triggers cytokine storm coupled with inflammatory manifestations and pulmonary disorders in patients. Since organophosphate-exposure promotes necroinflammation and respiratory troubles hence during current pandemic situation, additional exposure to such chemicals can exacerbate inflammatory outcome and pulmonary maladies in patients, or pre-exposure to organophosphates might turn-out to be a risk factor for compromised immunity. Fortunately, antioxidants alleviate organophosphate-induced immunosuppression and hence under co-exposure circumstances, dietary intake of antioxidants would be beneficial to boost immunity against SARS-CoV-2 infection.

1. Introduction

With the advancement of scientific revolution, human beings have made the existing anthropocene more comfortable for their daily life. From agricultural field to the industrial sector, human populations are blessed with the use of modern technologies and equipments, which not only reduce energy for production but also enhance yield at the same time. But the darker side of such advancement includes consistent gathering of detrimental chemicals in the environment contaminating almost every component of biosphere. These chemicals have secured their apparent presence in several drugs, food stuffs, household products, drinking water, agrochemicals and so on. Organophosphates (OPs) are among such hazardous compounds that are being globally used on a

regular basis.

OPs are amides, esters, or thiol derivatives of phosphoric acid. These chemicals are extensively used in agriculture, horticulture, forestry, veterinary-medicine, domestic purpose and also for the control of vector-borne diseases. Certain OPs are being used to treat head-lice, scabies and crab-lice in humans (Idriss and Levitt, 2009). In agricultural sector, OPs are extensively applied to eradicate pests including locusts, aphids, leaf miners, fire ants, thrips and caterpillars. These pesticides augment both quantity and quality of agricultural products (Chang et al., 2017). OPs namely tris-(2-chloro, 1-methyl-ethyl) phosphate, tris-(2-chloroethyl) phosphate, tri-n-butyl phosphate, tri-iso-butyl phosphate, triphenylphosphate and tris-(butoxyethyl) phosphate are admired flame retardants and plasticisers at public places

E-mail addresses: prem.rjk@gmail.com (P. Rajak), gangulyabhratanu@gmail.com (A. Ganguly), saurabhsarkargm@gmail.com (S. Sarkar), mandimoutushi496@gmail.com (M. Mandi), dmoumita1988@gmail.com (M. Dutta), podder.sayan@gmail.com (S. Podder), skhatun14.14@gmail.com (S. Khatun), sumedha.roy@ugent.be (S. Roy).

^{*} Corresponding author.

suppressor of cytokine signaling-3 (SOCS3) which acts as negative regulator of cytokine signaling. Results from a cytokine/chemokine secretion analysis revealed the proinflammatory properties of Tris (1, 3-dichloropropan-2-yl) phosphate, Triphenyl phosphate and Tris (2-butoxyethyl) phosphate (Li et al., 2020). These compounds reduce the production of anti-inflammatory cytokines (IL-10 and IL-13) and trigger the release of proinflammatory cytokine (TNF- α). In another study, exposure to chlorpyrifos suppressed production of IFN- γ , TNF- α and IL-6 following LPS stimulation in mice (Singh et al., 2013). *In vitro* study by Zhao et al. (2020) has claimed that, malathion can suppress the synthesis of IL-2, IFN- γ , IL-4 and granzyme-B whereas chlorpyrifos is able to decrease the production of IL-6 in splenic lymphocytes.

4.6. Suppressed delayed-type hypersensitivity reaction

Delayed-type hypersensitivity (DTH) is a reflection of cell mediated immune response. Study conducted by Moon et al. (1986) revealed that, subchronic exposure of rodents to certain OP compounds viz. fenitrothion, fenthion and diazinon resulted in marked suppression of DTH and Arthus reaction. Malathion applied epicutaneously for 2 days or over 4 weeks failed to elicit DTH in female BALBc mice pointing towards impaired cell mediated immune response (Cushman and Street, 1983). Immunotoxicological investigation by Undeger et al. (2000) using footpad swelling assay revealed that, dimethoate at a dose of 28.2 mg/kg/day reduced DTH reaction in treated rats. A dose dependent decrease in DTH was also observed following exposure to phosphamidon. Ethephon, at a dose rate of 1995 ppm suppressed DTH response to SRBC as measured by thickness of edema in hind paw in mice (Abou-Zeid et al., 2018). Similar observation was recorded following exposure to diazinon at a dose of 10 mg/kg in male Wister rats (Ibrahim, 2014). In a recent study, acute intoxication of malathion (0.5 LD₅₀) resulted in reduced function of Th1 lymphocytes, DTH reaction and production of IFN-γ in random-bred albino rats. Monocrotophos suppresses DTH reaction, lymphocyte count and lymphocyte stimulation in sheep (Khurana and Chauhan, 2003). Low dose oral exposure to acephate can modulate humoral immune response and DTH response to SRBCs in rodents (Sankhala et al., 2012).

4.7. Autoimmune responses

There is small but evolving body of literature that advocates OP induced autoimmune responses leading to several chronic manifestations. Systemic autoimmunity is measured by anti-nuclear antibodies. OP insecticide diazinon has been positively associated with serum antinuclear antigens in occupationally exposed male farmers (Parks et al., 2019). In another finding, farmers having experience of long-term exposure to diazinon, fenitrothion, methidathion, malathion, chlorpyrifos, parathion and profenofos had elevated level of blood antinuclear antibody. Rheumatoid arthritis (RA) is a systemic autoimmune inflammatory disease. Its incidence of occurrence was higher in fonofos applicators (Meyer et al., 2017). Koureas et al. (2017) conducted a cross sectional study among pesticide sprayers dealing with chlorpyriphos, phosmet and dimethoate in Thessaly (Greece). Multinomial analysis revealed that, frequencies for RA and allergic rhinitis were significantly higher in OP pesticide sprayers compared to control group. Rheumatoid factor (RF) is the autoantibody that targets healthy tissues in the body. Rodgers (1997) has reported that, malathion administration at non-cholinergical doses can potentially increase serum RF and anti-dsDNA antibodies. Moreover, it can exacerbate progression of systemic lupus erythematosus which is an autoimmune disease with diverse clinical and immunological manifestations. Long-term exposure to dichlorvos can promote development of autoimmune hepatitis (Zhao et al., 2015). Thus, OP compounds have certain implications for autoimmunity and organ damage.

5. Mechanism of immunotoxicity: OPs versus SARS-CoV-2

People with under-performing immune system may be at high-risk of receiving SARS-CoV-2 infection. They may also remain infectious for a longer duration than others. Numerous studies have claimed that, OP induced disruption of immune system may intervene antiviral immune responses. OP compounds are the promoters of apoptosis in lymphoid organs. Studies have shown that, OP mediated cell death is triggered by increased levels of pro-apoptotic proteins (Bax and caspase 3) and reduced levels of anti-apoptotic proteins (p-Akt and Bcl2) (Venkatesan et al., 2017). Moreover, OP triggers activation of NF-κB via p53 signaling pathway that further escalates tissue damage (Lee et al., 2014) in lymphoid organs. Cellular demise in thymus, spleen and lymph nodes results in reduced titer of neutralizing antibodies against viral infection (Matter et al., 2011). Immunocytes like NK cell, LAK cell and CTL play crucial role in clearance of virally infected cells by releasing serine proteases (granzymes). OP inhibits activity of these serine proteases to impair cell mediated anti-viral functions. In addition, FasL/Fas pathway is targeted by OP compounds to hinder the activity of killer cells (Li, 2007). OPs injure dendrites of DCs more likely through inhibition of protein kinases such as Akt family or ERK which are essential for cell proliferation and survival (Schäfer et al., 2013). Pro-oxidative impact is exerted via Cytochrome P450 based ROS production. ROS can overwhelm the cellular antioxidant status to manifest OS - a major trigger to necroptosis, pyroptosis, and parthanatos in immunocytes (Robinson et al., 2019). Alongside, ROS mediated disruption of mitochondrial membrane exposes cardiolipin and mtDNA to cytosol thus provoking NLRP3 to compose inflammasome (Iyer et al., 2013). C-reactive proteins are elevated following OP exposure and higher level of this inflammatory marker can contribute to immunosuppression (Yoshida et al., 2020; Taghavian et al., 2016). IFN constitutes the first line of defense against viral infections (Ivashkiv and Donlin, 2014). Inability to mount an effective IFN-response results in systemic infection (Baskin et al., 2009). Efficiency of a virus to evade IFN-response is crucial for viral replication, transcription and onset of pathologies (Iyer et al., 2017). Virions unable to escape IFN-response, usually fail to replicate in host (Iyer et al., 2017). OP promotes IFN-depletion (Singh et al., 2013) and therefore can rupture the protective-shield against viral-attack.

Similar to OPs, SARS-CoV-2 can be detrimental to immune machinery and convergence of both can worsen the outcome of COVID-19. Virions utilize ACE-2 receptors to invade target cells. However, certain essential oils like geranium and lemon strongly reduces expression of ACE-2 in epithelial cells that can subvert viral invasion (Senthil Kumar et al., 2020). Molecular docking and molecular dynamics studies have revealed that, hesperidin can distort the bound structure of ACE-2 and spike protein fragment that could have potential anti-SARS-CoV-2 implication (Basu et al., 2020). However, many structural, non-structural and accessory proteins of SARS-CoV-2 adopt multiples strategies to modulate cytosolic interactome and subsequent immune function (Fig. 1). For instance, ORF8 down-regulates MHC-I to disrupt antigen presentation by macrophages and DCs (Park, 2020). Indeed a recent literature has demonstrated that, ORF-8 can directly bind to MHC-I molecule at endoplasmic reticulum to drive auto-lysosomal degradation (Zhang et al., 2020a,b). NSP5 interacts with epigenetic regulator histone deacetylase-2 to modulate MHC-II expression and cytokine production (Gordon et al., 2020). SARS-CoV-2 infection promotes subverted IFN-I synthesis in patients (Acharya et al., 2020). Such response is facilitated by coronavirus PLpro that disrupts IFN genes such as STING-TRAF3-TBK1 complex (Báez-Santos et al., 2015). In addition, other SARS-CoV-2 proteins like NSP13, NSP14, NSP15 and ORF6 have been suggested to antagonize IFN function by suppressing nuclear localization of IRF3 (Yuen et al., 2020). Notably, viral M protein interacts with RIG-1/MDA-5/MAVS signaling pathway to hinder IFN-I and IFN-III production (Zheng et al., 2020). Interestingly, certain essential oil components such as (E,E)-α-farnesene, (E,E)-farnesol and (E)-nerolidol have better binding affinity for SARS-CoV-2 proteins like Mpro

- Yavuz, T., Altuntas, I., Delibas, N., Yildirim, B., Candir, O., Corâ, A., Karahan, N., Ibrisim, E., Kutsal, A., 2004. Cardiotoxicity in rats induced by methidathion and ameliorating effect of vitamins E and C. Hum. Exp. Toxicol. 23, 323–329.
- Yoshida, T., Ichikawa, J., Giuroiu, I., Laino, A.S., Hao, Y., Krogsgaard, M., Vassallo, M., Woods, D.M., Stephen Hodi, F., Weber, J., 2020. C reactive protein impairs adaptive immunity in immune cells of patients with melanoma. J. Immunother. Cancer. 8, e000234
- Yuen, C.K., Lam, J.Y., Wong, W.M., Mak, L.F., Wang, X., Chu, H., Cai, J.P., Jin, D.Y., To, K.K., Chan, J.F., Yuen, K.Y., Kok, K.H., 2020. SARS-CoV-2 nsp13, nsp14, nsp15 and orf6 function as potent interferon antagonists. Emerg. Microb. Infect. 9, 1418–1428. https://doi.org/10.1080/22221751.2020.1780953.
- Zabrodskii, P.F., 2018. The effect of chronic intoxication by organophosphate insecticides on the parameters of innate and adaptive immunity and realization of the cholinergic anti-inflammatory pathway. Pharm. Pharmacol. Int. J. 6, 418–420.
- Zabrodskii, P.F., 2019. The types of dysfunction of Th1, Th2 lymphocytes after various toxic chemicals acute intoxication. Acta Scientific Microbiol 2, 162–165.
- Zafar, R., Munawar, K., Nasrullah, A., Haq, S., Ghazanfar, H., Sheikh, A.B., Khan, A.Y., 2017. Acute renal failure due to organophosphate poisoning: a case report. Cureus 9, e1523.
- Zafiropoulos, A., Tsarouhas, K., Tsitsimpikou, C., Fragkiadaki, P., Germanakis, I., Tsardi, M., Maravgakis, G., Goutzourelas, N., Vasilaki, F., Kouretas, D., Hayes, A., Tsatsakis, A., 2014. Cardiotoxicity in rabbits after a low-level exposure to diazinon, propoxur, and chlorpyrifos. Hum. Exp. Toxicol. 33, 1241–1252.
- Zaidi, S., Bhatnagar, V., Patel, A.B., Tripathi, S., Sinha, S., Choudhari, R., Shivgotra, V., 2015. Neurobehavioral, biochemical and immunological manifestations in workers exposed to organophosphate insecticides. Indian J. Biochem. Biophys. 52, 305–310.
- Zhang, L.X., Enarson, D.A., He, G.X., Li, B., Chan-Yeung, M., 2002. Occupational and environmental risk factors for respiratory symptoms in rural Beijing, China. Eur. Respir. J. 20, 1525–1531.

- Zhang, Y., Zhang, J., Chen, Y., Luo, B., Yuan, Y., Huang, F., Yang, T., Yu, F., Liu, J., Liu, B., Song, Z., Chen, J., Pan, T., Zhang, X., Li, Y., Li, R., Huang, W., Xiao, F., Zhang, H., 2020a. The ORF8 protein of SARS-CoV-2 mediates immune evasion through potently downregulating MHC-I. bioRxiv. https://doi.org/10.1101/2020.05.24.111823 [Preprint].
- Zhang, Y., Cao, W., Jiang, W., Xiao, M., Li, Y., Tang, N., 2020b. Profile of natural anticoagulant, coagulant factor and anti-phospholipid antibody in critically ill COVID-19 patients. J. Thromb. Thrombolysis 50, 580–586.
- Zhao, S.X., Zhang, Q.S., Kong, L., Zhang, Y.G., Wang, R.Q., Nan, Y.M., Kong, L.B., 2015. Dichlorvos induced autoimmune hepatitis: a case report and review of literature. Hepat. Mon. 15, e25469 https://doi.org/10.5812/hepatmon.25469.
- Zheng, Y., Zhuang, M.W., Han, L., Zhang, J., Nan, M.-L., Zhan, P., Kang, D., Liu, X., Gao, C., Wang, P.H., 2020. Severe acute respiratory syndrome coronavirus 2 (SARS-CoV-2) membrane (M) protein inhibits type I and III interferon production by targeting RIG-I/MDA-5 signaling. Signal Transduct. Target. Ther. 5 (299) [Preprint].
- Zhou, P., Yang, X.L., Wang, X.G., Hu, B., Zhang, L., Zhang, W., Si, H.R., Zhu, Y., Li, B., Huang, C.L., Chen, H.D., Chen, J., Luo, Y., Guo, H., Jiang, R.D., Liu, M.Q., Chen, Y., Shen, X.R., Wang, X., Zheng, X.S., Zhao, K., Chen, Q.J., Deng, F., Liu, L.L., Yan, B., Zhan, F.X., Wang, Y.Y., Xiao, G.F., Shi, Z.L., 2020a. A pneumonia outbreak associated with a new coronavirus of probable bat origin. Nature 579, 270–273. https://doi.org/10.1038/s41586-020-2012-7.
- Zhou, R., To, K.K., Wong, Y.C., Liu, L., Zhou, B., Li, X., Huang, H., Mo, Y., Luk, T.Y., Lau, T.T., Yeung, P., Chan, W.M., Wu, A.K., Lung, K.C., Tsang, O.T., Leung, W.S., Hung, I.F., Yuen, K.Y., Chen, Z., 2020b. Acute SARS-CoV-2 infection impairs dendritic cell and T cell responses. Immunity 53, 864–877. https://doi.org/10.1016/j.immuni.2020.07.026 e5.
- Zhou, Y., Fu, B., Zheng, X., Wang, D., Zhao, C., qi, Y., Sun, R., Tian, Z., Xu, X., Wei, H., 2020c. Pathogenic T cells and inflammatory monocytes incite inflammatory storm in severe COVID-19 patients. Natl. Sci. Rev. 7, 998–1002. https://doi.org/10.1093/psr/nwaa041 nwaa041.



Contents lists available at ScienceDirect

Ecological Informatics

journal homepage: www.elsevier.com/locate/ecolinf





Importance of benthic-pelagic coupling in food-web interactions of Kakinada Bay, India

Swagata Sinha ^a, Arnab Banerjee ^{a,b}, Nabyendu Rakshit ^{a,c}, Akkur V. Raman ^d, Punyasloke Bhadury ^e, Santanu Ray ^{a,*}

- ^a Systems Ecology &Ecological Modelling Laboratory, Department of Zoology, Visva-Bharati University, India
- Department of Mathematics, Jadavpur University, India
- ^c Department of Zoology, Guskara Mahavidyalaya, West Bengal, India
- ^d Marine Biology Laboratory, Department of Zoology, Andhra University, India
- e Integrative Taxonomy and Microbial Ecology Research Group, Department of Biological Sciences, Indian Institute of Science Education and Research Kolkata, Mohanpur, West Bengal, India

ARTICLE INFO

Keywords: Ecological network analysis Robustness Finn's cycling index Exergy Microphytobenthos Benthic food chain

ABSTRACT

Benthic components occupy the sediment layer of aquatic ecosystems and play a definitive role in overall system functioning and maintenance. The exchange of inorganic and organic materials between the sediment and water column through benthic-pelagic coupling plays a very important role especially in shallow water ecosystems. It is facilitated mainly by trophic interactions between the benthic and pelagic food webs, or specifically, between the coupling links i.e. the nodes that participate in coupling. Aquatic ecosystem models incorporating benthic food web in details have been few. In the present study, a food web model incorporating both benthic and pelagic food webs has been developed using EcoPath with EcoSim software, for Kakinada Bay ecosystem of Coastal Andhra Pradesh, India and has been analysed to get an idea about this system's functioning and integrity. Hypothetical perturbation scenarios (perturbation of biomass of two important benthic components - microphytobenthos and suspension feeding invertebrates) were applied to the model to study the effects of these two components on overall system robustness and integrity. The analysis of the base model revealed that while the bay system has not yet attained maturity, it also does not face much stress. While the system saw a decline in maturity with increase in microphytobenthos (MPB) biomass, increase in biomass of suspension feeding invertebrate (SFI) resulted in the exact opposite. Study of SFI biomass perturbation scenario also highlighted its role in coupling. Modelling studies incorporating benthic components as separate groups have been few. This work aims to provide a better insight into how benthic components may affect the whole system. Information regarding system health and resilience provided by such models can also be used as guidelines for fishery management and policy making.

1. Introduction

Benthic organisms, also called 'benthos', comprise of a community of organisms that occupy the sediment layers of intertidal coastal zones and open ocean or freshwater aquatic ecosystems. In shallow ecosystems where light reaches the sediment, i.e. in the euphotic zone, phytobenthos (photosynthetic bacteria and benthic algae) can flourish and photosynthesize (MacIntyre et al., 2004). Though, macrophytobenthos are also present, microphytobenthos (MPB)(consisting primarily of microscopic photosynthetic algae) has a much higher contribution to the

productivity of the benthic system (Daehnick et al., 1992). It has been estimated that MPB assemblages can contribute up to 50% of the total estuarine autochthonous primary production (Underwood and Kromkamp, 1999). Thus understanding roles played by different benthic components in a system is of paramount importance when delving into sustainable management practices.

The benthic food chain predominantly comprises of detritivores and scavengers as primary consumers. Filter feeders such as sponges and bivalves (seen to occupy hard sandy bottom layers) and deposit feeders such as polychaetes (present on softer bottom layers) are other

E-mail address: sray@visva-bharati.ac.in (S. Ray).

^{*} Corresponding author at: Systems Ecology & Ecological Modelling Laboratory, Department of Zoology, Visva-Bharati University, Santiniketan 731235, West Bengal, India.

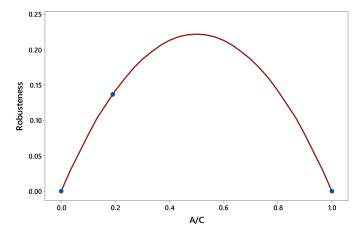


Fig. 3. Relation between degree of order and the corresponding robustness of the unperturbed system.

(Fig. 5c). Detritivory to herbivory ratio (*D/H*) however follows an opposite trend and decreases as MPB biomass increases (Fig. 5c).

System robustness value increased up to 5.91% of system base value with decrease in biomass and up to 4.67% of the same with increase in biomass (Fig. 5b & 6).

The exergy value followed an increase in the biomass of MPB and showed an increase of 15% from the system base value at the highest biomass of MPB (Fig. 7).

3.2.2. Suspension feeding invertebrates perturbation scenario

Both TST and FCI values show an increasing trend along with increase in biomass of SFIs (Fig. 8a). Unlike the MPB perturbation scenario, redundancy is directly proportional and A/C is indirectly proportional to biomass of the SFIs (Fig. 8b).

An increase in SFI biomass was accompanied by a decrease in *TPP/TR* and *TPP/TB* ratios and increase in *D/H* ratio (Fig. 8c).

System robustness was also indirectly proportional to SFI biomass and showed a range of -1.06% to 3.91% of system base value (Fig. 8b & 9).

Exergy value showed almost 18% increase at the highest biomass

value of SFI (+99%) (Fig. 7).

4. Discussion

4.1. Unperturbed scenario →

The average ecosystem trophic level for the Kakinada Bay is 2.67 which is quite similar to the same for Hooghly-Matla estuarine system, India (2.72; Rakshit et al., 2017) but a bit higher than the average trophic level of Kuosheng Bay, Taiwan (2.35; Lin et al., 2004). The difference in the trophic level between Kakinada bay and Kuosheng bay may be attributed to the fact that the Kakinada bay model has higher number of carnivorous fish groups.

The Kakinada Bay trophic model comprised of ten discrete trophic levels and the mean transfer efficiency of 12.94% was found to be comparable with Chiku Lagoon (12%; Lin et al., 1999) and Tongoy Bay (14%; Wolff, 1994). The transfer efficiency is however quite higher than that of Kuosheng Bay (6.5%; Lin et al., 2004); the difference is due to the comparatively lower D/H ratio of Kakinada Bay which indicates that the flow to detritus is higher in Kuosheng bay than in Kakinada bay. This correlation between D/H ratio and trophic transfer efficiencies is evident in other systems as well (Table 5). Most of the transfer efficiencies of this system (Table 1) were found to be within the range of 10%–20% commonly reported in literature Odum and Barrett (1971).

Both *TPP/TR* (1.29) and *TPP/TB* (3.36) indicate the system is yet to attain maturity since *TPP/TR* approaches unity and *TPP/TB* ratio declines as the system approaches maturity (Christensen et al., 2005).

The total system throughflow of Kakinada Bay (169.17 t km $^{-2}$ year $^{-1}$) is quite low when compared to the *TST* of other similar systems (Table 5) even though the total biomasses of the different systems were comparable. *TPP/TB* ratio of Kakinada Bay is much lower than that of the other systems cited which accounts for the low *TST* (Heymans et al., 2002). The low *TST* value in turn results in low *A/C* ratio.

This is evident from the robustness value of the system which lies outside of the 'windows of vitality' towards the left-hand side (Fig. 2) indicating that while the system is resilient to stress it does not utilise maximum potential (Ulanowicz et al., 2009). The system has more alternate pathways between different compartments (which results in increased resilience to stress) than is necessary for efficient performance. As the system is still not mature, an increase in efficiency of the

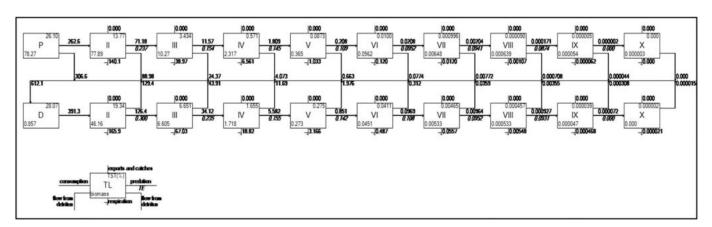


Fig. 4. Lindeman spine of Kakinada Bay; P represents producers and D represents detritus.

Table 4Transfer efficiencies for Kakinada Bay.

Source\Trophic level	II	III	IV	V	VI	VII	VIII	IX	Х	%values
Producer	23.71	15.44	14.54	10.95	9.519	9.407	8.742			13.19
Detritus	29.97	23.52	15.47	14.2	10.81	9.517	9.307			16.11
All flows	27.37	20.77	15.23	13.42	10.56	9.497	9.214	7.783	2.597	12.94

Vander Zanden, M.J., Vadeboncoeur, Y., 2002. Fishes as integrators of benthic and pelagic food webs in lakes. Ecology 83, 2152–2161.
Wolff, M., 1994. A trophic model for Tongoy Bay-a system exposed to suspended scallop culture (northern Chile). J. Exp. Mar. Biol. Ecol. 182, 149–168.

Zanden, M.J. Vander, Essington, T.E., Vadeboncoeur, Y., 2005. Is pelagic top-down control in lakes augmented by benthic energy pathways? Can. J. Fish. Aquat. Sci. 62, 1422–1431. https://doi.org/10.1139/f05-042.

ATOMIC PHYSICS





Exactly Solvable Model of Classical and Quantum Oscillators of Time Dependent Complex Frequencies: Squeezing Properties of Coherent Field

Swapan Mandal¹ • Monojit Kora¹ • Dolan Krishna Bayen¹ • Kartick Chandra Saha¹

Received: 30 November 2020 / Accepted: 13 April 2021 © Sociedade Brasileira de Física 2021

Abstract

The exact analytical solution for a classical oscillator with time-dependent frequency is explored. We establish that the closed form solution for such an oscillator is possible provided the frequency is complex and obeying some stringent conditions. The complex nature of the frequency very often occurs in several physical problems. Therefore, the present model calculations are of relevant in fundamental and in practical situations. The solution of the classical oscillator of time-dependent complex frequency is used to obtain the solution of its quantum mechanical counterpart. The possibilities of getting the squeezed states and the nonclassical properties of the initial coherent radiation field coupled to the oscillator are discussed.

Keywords Quantum oscillator with complex frequency \cdot Time-dependent frequency \cdot Squeezing of coherent light \cdot Wronskian

1 Introduction

The explanation of basic physics requires some simple models. The harmonic oscillator is perhaps the most useful one among them. A particle subject to a restoring force gives rise to the model of a harmonic oscillator. Interestingly, the model of a simple (one-dimensional) harmonic oscillator (SHO) with constant frequency and constant mass provides exact solutions both in classical and in quantum pictures. The situation becomes quite complicated if the parameters (mass and frequency) are time dependent. For example, the equations of motion corresponding to the classical harmonic oscillator with time-dependent complex frequency is given by:

$$\ddot{x} + \omega^2(t)x = 0. \tag{1}$$

Now, Eq. (1) does not have closed form analytical solution even when ω is a real function of time t. Of course, for real frequency $\omega(t)$, Eq. (1) could be reduced to the so-called Ermakov equation [1–3]. Unfortunately, the Ermakov equation does not

Published online: 20 April 2021

give closed form exact solution. In spite of these, the Ermakov equation is well studied in various contexts [1-3]. Recently, by using the Ermakov-Lewis invariant appearing in KvN mechanics, the oscillator with time-dependent frequency is investigated [4]. Note that the oscillator with time-dependent mass and/or frequency are well studied by large number of researchers [5, 6, 8–14]. In all these cases [1–6, 8–19], the solutions are approximate and are involving real $\omega(t)$. It is already mentioned that the presence of real $\omega(t)$ in Eq. (1) does not warrant the closed form solution since the differential equation is involving time-dependent coefficient. Of late, we obtain exact analytical solution for a quantum oscillator with time-dependent frequency $\omega(t) = \omega(0)\sqrt{1 + \frac{\beta_0 t}{T}}$, where β_0 and $\omega(0)$ are constant [19]. Of course the identical time-dependent frequency is investigated in the context of time-dependent harmonic oscillator in an electromagnetic field [20] and in the dynamics of Paul trap [5]. Interestingly, we also obtain the solution in terms of the elliptic function of second kind when the frequency $\omega(t) = \omega(0)\sqrt{1 + \beta_0 \cos \Omega t}$. Therefore, we are still in search for a closed form solution to Eq. (1) with few more functional dependence of $\omega(t)$. In this context, it is to be remembered that the real ω corresponds the unitary evolution [16]. Now, the nonunitary evolution for ω corresponds the presence of damping. The complex nature of the frequency $\omega(t)$ in Eq. (1) is certainly unexplored to date. On the other hand, in different contexts, we find investigation where the complex nature of the frequency is considered [21–23]. The



Swapan Mandal swapanvb@rediffmail.com

Department of Physics, Visva-Bharati University, Santiniketan 731235, India

quantization of the oscillator is ensured since the Wronskian is time invariant. Now, we express the position and momentum operators in terms of the usual annihilation and creation operators a(t) and $a^{\dagger}(t)$. Therefore, we have

$$\widehat{x}(t) = \frac{1}{\sqrt{2}} \left((a(t) + a^{\dagger}(t)), \tag{16} \right)$$

and

$$\hat{\dot{x}}(t) = -\frac{i}{\sqrt{2}} \left((a(t) - a^{\dagger}(t)) \right). \tag{17}$$

Therefore, the annihilation and creation operators are expressed in terms of the position and momentum operators. Hence, we have

$$a(t) = \frac{1}{\sqrt{2}} \left(\hat{x}(t) + i\hat{x}(t) \right),$$

$$a^{\dagger}(t) = \frac{1}{\sqrt{2}} \left(\hat{x}(t) - i\hat{x}(t) \right).$$
(18)

Now, it follows

$$[a(t), a^{\dagger}(t)] = 1,$$
 (19)

where Eq. (15) is used. Instead of defining annihilation and creation operators as function of time, it is also possible to define those operators as function of cavity length [27]. Now, we claim that the solution of the quantum mechanical oscillator of time-dependent frequency might be useful for investigating various quantum optical phenomena. These include squeezing, photon antibunching, higher ordered squeezing, and the nonclassical photon statistics. In order to substantiate the claim, we calculate the second-order variances involving the position and momentum operator available through Eqs. (13) and (14). Assuming the initial coherent radiation field coupled to the oscillator, we have

$$\overline{x} = <\alpha |\widehat{x}(t)\alpha> = \frac{A_1 - iA_2}{\sqrt{2}}\alpha + \frac{A_1 + iA_2}{\sqrt{2}}\alpha^*, \tag{20}$$

where $\alpha = |\alpha|e^{i\theta}$ is a complex eigenvalue of the annihilation operator corresponding to the coherent state. The parameters $|\alpha|^2$ and θ are the photon numbers and the phase angle respectively of the coherent radiation field. The average momentum can be obtained by differentiating Eq. (20). Now, the second-order variance of the position and momentum operator follow as:

$$(\Delta x)^{2} = \langle \alpha | \hat{x}^{2} | \alpha \rangle - \langle \alpha | \hat{x}^{2} | \alpha \rangle^{2} = \frac{1}{2} (A_{1}^{2} + A_{2}^{2}),$$

$$(\Delta \dot{x})^{2} = \langle \alpha | \dot{x}^{2} | \alpha \rangle - \langle \alpha | \dot{x}^{2} | \alpha \rangle^{2} = \frac{1}{2} (\dot{A}_{1}^{2} + \dot{A}_{2}^{2}).$$
(21)

Now, we obtain the Heisenberg uncertainty relation $(\triangle x)(\triangle \dot{x}) = \frac{1}{2}\sqrt{(A_1^2 + A_2^2)(\dot{A}_1^2 + \dot{A}_2^2)}$. For t = 0, $A_1(0) = 1$, $A_2(0) = 0$, $\dot{A}_1(0) = 0$, and $\dot{A}_2(0) = 1$. Hence, for t = 0, the minimum uncertainty condition $(\triangle x)(\triangle \dot{x}) = \frac{1}{2}$ is achieved. Now, the

squeezing in x-quadrature (\dot{x} - quadrature) is obtained at the cost of (x - quadrature) if ($\triangle x$) 2 < $\frac{1}{2}$ (($\triangle \dot{x}$) 2 = $\frac{1}{2}$). By knowing the functional form of the time-dependent frequency $\omega(t)$, it is possible to calculate A_1 , A_2 , \dot{A}_1 , and \dot{A}_2 and hence to investigate the squeezing. The solutions (16) and (17) can also be used to investigate other nonclassical properties of the radiation field coupled to the oscillator with time-dependent frequency.

4 Conclusion

The classical harmonic oscillator with time-dependent frequency is investigated. We establish that the exact analytical solutions of the oscillator with time-dependent frequency are possible if the frequency is complex. The complex frequency of the oscillator is expressed as the sum of real and imaginary parts with suitable parameter which is of dimension of frequency. The exact analytical solutions of the timedependent oscillator are obtained when the defined parameter is integrable with respect to time. In order to substantiate our claim, we give few examples for which the oscillator with time-dependent frequency is analytically solved in an exact manner. The solution of the classical oscillator with time-dependent complex frequency is exploited to obtain the solution of the quantum mechanical counterpart of the oscillator. The analytical solution of the quantum mechanical oscillator of time-dependent frequency is used to discuss the possibility of getting squeezed and other nonclassical phenomena of the input coherent radiation field coupled to the oscillator. We hope that the solutions of the oscillator with time-dependent complex frequency will be of use in wide range of applications.

References

- G.M. Fernandez, H. Moya-Cessa, Amplitude and phase representation of quantum invariants for the time-dependent harmonic oscillator. Phys. Rev. A 67, 063803 (2003)
- H. Moya-Cessa, G.M. Fernandez, Coherent states for the time dependent harmonic oscillator: The step function. Phys. Lett. A 311, 1–5 (2003)
- S.V. Lawande, A.K. Dhara, Ermakov systems and Feynman propagator. Phys. Lett. A 99, 353–355 (1983)
- I. Ramos-Prieto, A.R. Urzua-Pineda, F. Soto-Eguibar, H.M. Moya-Cessa, Scientic Reports 8, 8401 (2018)
- G.S. Agarwal, K.S. Arun, Exact quantum-statistical dynamics of an oscillator with time-dependent frequency and generation of nonclassical states. Phys. Rev. Letters 67, 3665–3668 (1991)
- S. Mandal, On the squeezing of coherent light coupled to a driven damped harmonic oscillator with time dependent mass and frequency. Physics Letters A, 321 308–318 (2004)



- A. D. Jannussis, V. Bratzis, Coherent states for the harmonic oscillator with time-dependent mass and frequency. Physics Letters A 129,263– 266 (1988)
- I.A. Pedrosa, Exact wave functions of a harmonic oscillator with time-dependent mass and frequency. Phys. Rev. A 55, 3219–3221 (1997)
- J.R. Choi, S. Zhang, Quantum and classical correspondence of damped-amplified oscillators. Phys. Scr. 66, 337–341 (2002)
- M. Rigo, G. Alber, F. Mota-Furtado, P. Mahony, F O', Quantumstate diffusion model and the driven damped nonlinear oscillator. Phys. Rev. A 55, 1665–1673 (1997)
- E. A. Akhundova, M.A. Mukhtarov, Smoothed Wigner function of a quantum damped oscillator. J. Phys. A 28, 5287-5289 (1995)
- V. Dodonov, V. I. Man'ko, Coherent states and the resonance of a quantum damped oscillator. Phys. Rev. A 20, 550–560 (1979)
- 13. C.I. Um, K.H. Yeon, T.F. George, The quantum damped harmonic oscillator. Phys. Rep. **362**, 63–192 (2002)
- R.K. Colegrave, M.S. Abdalla, Invariants for the time-dependent harmonic oscillator: I. J. Phys. A: Math. Gen. 16, 3805–3815 (1983)
- V. V. Dodonov, D.V. Zhivotchenko, V.I Man'ko, Squeezing an harmonic oscillator with a sawtooth pulse, J. Soviet Laser Res. 14,127-145 (1993)
- V. V. Dodonov, A.V. Dodonov, The Heisenberg-Langevin model of a quantum damped harmonic oscillator with time dependent frequency and damping coefficients, J. Soviet Laser Res. 27,379 388 (2006)
- C. I. Um, J. R. Choi, K. H. Yeon, T. F. George, Exact quantum theory of the harmonic oscillator with the classical solution in the form of Mathieu functions, J. KoreanPhys. Soc. 40, 969–973 (2002)

- D. G. Vergel, E.J. Villasenor, The time-dependent quantum harmonic oscillator revisited: Applications to Quantum Field Theory, Annals of Physics, 324 1360-1385 (2009)
- S. Mandal, Classical and quantum harmonic oscillators with time dependent mass and frequency: A new class of exactly solvable model. Opt. Commun. 386 37-42 (2017)
- H. Bo-Wen, W. Jing-Shan, G. Zhi-Yu, Q. Shang-Wu, Variable frequency harmonic oscillator in an electromagnetic field, Commun. Theor. Phys. (Beijing, China) 41, 45–47 (2004)
- N.N. Rosanov, Complex resonance and complex frequency spectroscopy. JETP Lett. 90, 473–477 (2009)
- S. Baskoutas, A. Jannnssisis R. Mignani V. Papatheou, Tunnelling process for non-Hermitian systems: the complex frequency inverted oscillator, J. Phys. A 26, L819-L824 (1993)
- A. Janussis, E. Skouras, Harmonic oscillator with complex frequency. Il Nuovo Cimento 94B, 29–36 (1986)
- C.M. Bender S. Boettcher, Real spectra in non-Hermitian Hamiltonians having PT symmetry, Phys. Rev. Letters 80, 5243–47 (1998)
- C.M. Znojil, PT symmetric harmonic oscillators, Physics Letters A 259, 220-223 (1999)
- C. Yuce, Time-dependent PT symmetric problems, Physics Letters A 336,290-294 (2005)
- C.K. Law, Interaction between a moving mirror and radiation pressure: a Hamiltonian formulation. Phys. Rev. A. 51, 2537–2541 (1995)

Publisher's Note Springer Nature remains neutral with regard to jurisdictional claims in published maps and institutional affiliations.





Contents lists available at ScienceDirect

Linear Algebra and its Applications

www.elsevier.com/locate/laa



Orthogonality of bilinear forms and application to matrices $^{\,\,\!\!\!\!/}$



Saikat Roy^a, Tanusri Senapati^b, Debmalya Sain^{c,*}

- ^a Department of Mathematics, National Institute of Technology Durgapur, Durgapur 713209, West Bengal, India
- ^b Department of Mathematics, Gushkara Mahavidyalaya, West Bengal, India
- ^c Department of Mathematics, Indian Institute of Science, Bengaluru 560012, Karnataka. India

ARTICLE INFO

Article history: Received 7 September 2020 Accepted 31 December 2020 Available online 7 January 2021 Submitted by P. Semrl

MSC: primary 46A32 secondary 15A63

Keywords:
Birkhoff-James orthogonality
Bilinear forms
Bhatia-Šemrl Theorem

ABSTRACT

We characterize Birkhoff-James orthogonality of continuous vector-valued functions on a compact topological space. As an application of our investigation, Birkhoff-James orthogonality of real bilinear forms are studied. This allows us to present an elementary proof of the well-known Bhatia-Šemrl Theorem in the real case.

© 2021 Elsevier Inc. All rights reserved.

[☆] Dr. Debmalya Sain feels elated to acknowledge the heartening friendship Mr. Sujoy Koner. The research of Mr. Saikat Roy is supported by CSIR MHRD in the form of Junior Research Fellowship under the supervision of Prof. Satya Bagchi.

^{*} Corresponding author.

E-mail addresses: saikatroy.cu@gmail.com (S. Roy), senapati.tanusri@gmail.com (T. Senapati), saindebmalya@gmail.com (D. Sain).

 $v \in C_1$. Similarly, assuming $\mu > 0$, it can be shown that $v \in C_2$. Therefore, $C_1 \cup C_2 = \mathcal{M}_f$, as desired.

Next, we claim that both C_1, C_2 are non-empty. Indeed, following the same arguments used in the proof of Theorem 2.1, one can easily verify that $C_1, C_2 \neq \emptyset$. Finally, we claim that C_1, C_2 form a separation of \mathcal{M}_f . To establish our claim, we observe that $\bar{C}_1 \cap C_2 = \emptyset$ and $C_1 \cap \bar{C}_2 = \emptyset$, as otherwise we can find $u_0 \in \mathcal{M}_f$ such that $f(u_0) \perp_B g(u_0)$. However, this is a contradiction to the fact that \mathcal{M}_f is connected. This completes the proof of the theorem. \square

The above theorem may not be true if \mathcal{M}_f is not connected. We furnish the following example in support of this fact.

Example 2.2.1. Let $\mathcal{U} = [0,2] \subset \mathbb{R}$ and $\mathbb{X} = \mathbb{R}$. We define $f,g \in \mathcal{C}(\mathcal{U},\mathbb{X})$ by $f(u) = \sin \pi u$ and g(u) = 1 for all $u \in [0,2]$. Clearly, $\mathcal{M}_f = \{\frac{1}{2}, \frac{3}{2}\}$. Now, $f(\frac{1}{2})g(\frac{1}{2}) > 0$, i.e., $g(\frac{1}{2}) \in f(\frac{1}{2})^+$ and $f(\frac{3}{2})g(\frac{3}{2}) < 0$, i.e., $g(\frac{3}{2}) \in f(\frac{3}{2})^-$. Then from Theorem 2.1, it follows that $f \perp_B g$, however, $g(v) \neq 0$ for any $v \in \mathcal{M}_f$, i.e., $f(v) \not\perp_B g(v)$ for any $v \in \mathcal{M}_f$.

Our next theorem, in some sense, assimilates the above two theorems. This turns out to be an important tool in our further developments. We omit the proof as it is trivial in view of Theorem 2.1 and Theorem 2.2.

Theorem 2.3. Let \mathcal{U} be a compact topological space and let \mathbb{X} be a normed linear space. Let $f, g \in \mathcal{C}(\mathcal{U}, \mathbb{X})$ be non-zero. Let $\mathcal{D}_f \subseteq \mathcal{M}_f$ be such that \mathcal{D}_f is connected. Then the following conditions are equivalent:

- (i) There exist $u_1, u_2 \in \mathcal{D}_f$ such that $g(u_1) \in f(u_1)^+$ and $g(u_2) \in f(u_2)^-$.
- (ii) There exists $u_0 \in \mathcal{D}_f$ such that $f(u_0) \perp_B g(u_0)$.

As mentioned in the introduction, we obtain some of the earlier results on the Birkhoff-James orthogonality of linear operators as simple corollaries to Theorem 2.1 and Theorem 2.2.

Corollary 2.3.1. [7, Theorem 2.2] Let X be a finite-dimensional real Banach space. Let $T, A \in \mathbb{L}(X)$. Then $T \perp_B A$ if and only if there exist $x, y \in M_T$ such that $Ax \in Tx^+$ and $Ay \in Ty^-$.

Proof. The proof of the sufficient part is trivial. To prove the necessary part, we first observe that

$$||T + \lambda A||_{S_{\mathbb{X}}} = ||T + \lambda A|| \ge ||T|| = ||T||_{S_{\mathbb{X}}},$$

for all $\lambda \in \mathbb{R}$. In other words, $T, A \in \mathcal{C}(S_{\mathbb{X}}, \mathbb{X})$ (by considering the respective restriction operators on $S_{\mathbb{X}}$) with $T \perp_B A$. Therefore, it follows from Theorem 2.1 that there exist

- [2] T. Bhattacharyya, P. Grover, Characterization of Birkhoff-James orthogonality, J. Math. Anal. Appl. 407 (2013) 350–358.
- [3] R. Bhatia, P. Šemrl, Orthogonality of matrices and distance problems, Linear Algebra Appl. 287 (1999) 77–85.
- [4] R.C. James, Inner product in normed linear spaces, Bull. Am. Math. Soc. 53 (1947) 559–566.
- [5] R.C. James, Orthogonality and linear functionals in normed linear spaces, Trans. Am. Math. Soc. 61 (1947) 265–292.
- [6] D.J. Kečkić, Gateaux derivative of B(H) norm, Proc. Am. Math. Soc. 133 (2005) 2061–2067.
- [7] D. Sain, Birkhoff-James orthogonality of linear operators on finite dimensional Banach spaces, J. Math. Anal. Appl. 447 (2017) 860–866.
- [8] D. Sain, K. Paul, Operator norm attainment and inner product spaces, Linear Algebra Appl. 439 (2013) 2448–2452.
- [9] A. Turnšek, A remark on orthogonality and symmetry of operators in B(H), Linear Algebra Appl. 535 (2017) 141–150.



Atomic-Ordering-Induced Modulated Properties of Zigzag ZnTe Nanotubes

Monoj Das, Somnath Chowdhury, and Bikash C. Gupta*

In this work, zigzag ZnTe nanotubes of various diameters are constructed from a ZnTe sheet and are optimized geometrically through density functional theory based energy minimization calculations. The energetically optimized nanotubes are then used to examine their electronic properties. It is found that the band gap of a nanotube may be adjusted over a wide range from 0.5 to 2.3 eV and the work function of a nanotube may be adjusted in the range from 4.7 to 5.8 eV by choosing a nanotube of appropriate diameter. Thus, zigzag ZnTe nanotube may serve as an important band gap material for technological purposes.

1. Introduction

Basic investigation of the electrical, magnetic, optical, and catalytic properties of materials with the variation of their shapes, sizes, and compositions has become a predominant area of research to meet contemporary technological demands. For instance, nanostructures of diverse shapes such as quantum dots, nanorods, nanocones, and nanotubes have proven to exhibit interesting properties. However, 1D nanostructures, namely, nanowires and nanotubes, are expected to take a leading role in practical applications due to their unique structural features. In fact, the synthesis of carbon nanotubes^[1] triggered enormous research activity in the domain of 1D nanomaterials. Intriguing features of carbon nanotubes encouraged further investigation of the formation of nanotubes composed of various other elements. Accordingly, a large number of experiments were performed and nanotubes of several binary compounds, such as BN, SiC, ZnO, ZnS, CdSe, CdS, GaN, and HgSe were successfully synthesized.[2-9]

Among noncarbon materials, ZnTe, a group II–VI semiconductor, exhibits some remarkable features such as relatively small resistance, bandgap of 2.2–2.3 eV and a very high photoabsorption coefficient of $\approx \! \! 3 \times 10^4 \text{cm}^{-1}$ under 540 nm. $^{[10-13]}$ Because of these intriguing features, ZnTe nanostructures were

Dr. M. Das
Department of Physics
Gushkara Mahavidyalaya
Purba Bardhaman 713128, India
S. Chowdhury, Prof. B. C. Gupta
Department of Physics
Visva-Bharati
Santiniketan 731235, India

E-mail: bikashc.gupta@visva-bharati.ac.in

The ORCID identification number(s) for the author(s) of this article can be found under https://doi.org/10.1002/pssb.202100115.

DOI: 10.1002/pssb.202100115

shown to be useful in solar cells, green LEDs, photovoltaic devices, thermoelectric devices, and photodetectors. [14–18] ZnTe nanostructures were also used in nonlinear optics, generation and detection of terahertz signals. [19–22] In another study, Minegishi et al. observed superior incident-photon-to-current conversion efficiency using ZnTe-based photocathodes and obtained hydrogen from water using sunlight by the process of photoelectrochemical water splitting. [23] Such a possibility of wide range of applications led to

several experiments for the synthesis of various ZnTe nano-structures such as quantumdots, nanoplates, thin films, nanowires, nanoribbons, and nanotubes.^[24–32] For example, Zarei et al.^[33] synthesized ZnTe thin films by glancing angle technique and observed that they were useful in optoelectronic devices. In a study, Das et al.^[34] synthesized various ZnTe nanoparticles and reported their size-dependent structural, optical, and vibrational properties. Again, ZnTe nanomaterials may be doped easily and therefore, their properties could be tuned to the desirable level.^[35,36] For instance, transition-metal-doped ZnTe nanostructures have shown appealing magnetic and fluorescent properties.^[37–42] From this discussions, it is clear that various ZnTe nanostructures are important for practical applications due to the emergence of important properties.

As the tubular structures of different materials are known to exhibit useful properties, it is inspiring to explore the features of ZnTe nanotubes. It is also known that the properties of the nanotubes are sensitive to the chirality of the nanotubes; i.e., the zigzag nanotubes may show distinct properties from armchair nanotubes. In a previous work, we extracted the properties of ZnTe nanotubes in the armchair configuration. [43] However, the properties of ZnTe nanotubes with zigzag configuration are yet to be examined. Apart from chirality, atomic positioning also plays a distinct role in directing the characteristics of a nanotube. [44,45] In this article, we probe the properties of zigzag ZnTe nanotubes by changing the atomic configurations. We assume two classes of zigzag ZnTe nanotubes on the basis of the atomic ordering, namely, class-1 and class-2. In the class-1 pattern, every Zn atom is directly connected by three Te atoms and in class-2, each Zn atom is directly connected by two Te atoms and one Zn atom. In the next section, we narrate the procedures along with the essential parameters. The outcomes are discussed in Section 3 and finally we abridge our findings in Section 4.



www.advancedsciencenews.com



wrinkled-surface structure emerged as a result of the radially outward displacement of the Te atoms (more electronegative) and radially inward displacement of the Zn atoms (less electronegative). More electronegative atoms possess extra electronic charges and therefore, they try to move far off the tube axis to minimize the electron-electron repulsion. In any molecular structure, it is observed that the less electronegative atom occupies the central position to minimize the electron-electron repulsion. An analogous wavy surface was also noted in CdS, ZnS, and CdSe nanotubes.[50-52] Because of the relative displacements of the Zn and Te atoms, such a relaxed nanotube resembles a coaxial cylindrical structure: The external one is built up with Te atoms, while the internal one is made up of Zn atoms. We may approximate the diameter of a tube by calculating the average of the external and internal diameters. We may further evaluate the wall width of the tube by subtracting the internal radius from the external radius. We have computed the diameter and wall width of the nanotubes and display the results in Table 1 and 2. It is perceived that in the class-1 pattern, the deviation in diameters of the nanotubes due to energy optimization ranges from 2.04% to 2.51% and in the class-2 pattern, deviation ranges from 3.04% to 4.35%. We have shown the variation of wall width with respect to diameter in Figure 4. This figure conveys that the wall becomes thinner with an enlarging diameter of the nanotube.

For understanding the energetic stability of the nanotubes, we have estimated their cohesive energy per atom.

Table 1. Estimated structural parameters of class-1 nanotubes. Here, D, d, N, and $E_{\rm c}$ represent the diameter, wall width, atom number in the supercell, and cohesive energy per atom, respectively.

System	D [Å]	d [Å]	N	E _c [eV]
ZnTe (8,0)	11.571	0.550	32	2.292
ZnTe (9,0)	13.015	0.510	36	2.298
ZnTe (10,0)	14.454	0.475	40	2.304
ZnTe (11,0)	15.876	0.442	44	2.310
ZnTe (12,0)	17.315	0.418	48	2.315
ZnTe (13,0)	18.742	0.397	52	2.318
ZnTe (14,0)	20.171	0.380	56	2.321
ZnTe (15,0)	21.613	0.365	60	2.323

Table 2. Various structural parameters of class-2 nanotubes. Here, D, d, N, and E_c denote the diameter, wall width, atom number in the supercell, and cohesive energy per atom, respectively.

System	D [Å]	d [Å]	N	$E_{\rm c}$ [eV]
ZnTe (8,0)	11.782	0.761	32	1.951
ZnTe (9,0)	13.234	0.708	36	1.958
ZnTe (10,0)	14.642	0.663	40	1.964
ZnTe (11,0)	16.085	0.629	44	1.970
ZnTe (12,0)	17.521	0.604	48	1.974
ZnTe (13,0)	18.924	0.583	52	1.978
ZnTe (14,0)	20.352	0.564	56	1.981
ZnTe (15,0)	21.824	0.548	60	1.983

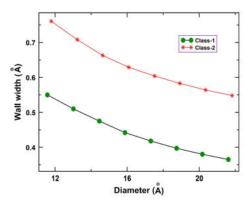


Figure 4. Dependence of the wall width on diameters of the both classes of zigzag ZnTe nanotubes.

Cohesive energy per atom, E_c , can be calculated by utilizing the expression

$$E_{\rm c} = -\frac{E(\mathrm{Zn}_{x}\mathrm{Te}_{y}) - xE(\mathrm{Zn}) - yE(\mathrm{Te})}{(x+y)} \tag{2}$$

where $E(Zn_xTe_y)$ is the energy of the relaxed system made up of x numbers of Zn atoms and y numbers of Te atoms. E(Zn)and E(Te) represent the energy of isolated Zn and Te atoms, respectively. We realize that the cohesive energies of class-1 and class-2 sheets are 2.334 and 1.991 eV, respectively. However, for a class-1 nanotube the cohesive energy ranges from 2.292 to 2.323 eV (refer to Table 1). In case of class-2, the cohesive energy rises from 1.951 to 1.983 eV (see Table 2). We have plotted the cohesive energies with respect to the diameter in Figure 5. This figure exhibits that for both classes of nanotubes the cohesive energies increase with diameter and approach the values of the corresponding two dimensional sheets. It is recognized that the cohesive energies of class-1 nanotubes are slightly higher than those of the class-2 nanotubes; i.e., class-1 nanotubes are more favorable over class-2 nanotubes. We obtain a similar trend in case of armchair ZnTe nanotubes.[43]

The knowledge of bandgap and its variation with respect to tuneable parameters is important for designing new nanoscale devices with desired applications. To judge the significance of ZnTe nanostructures in various technological applications, we have determined the bandgaps of various ZnTe nanosheets

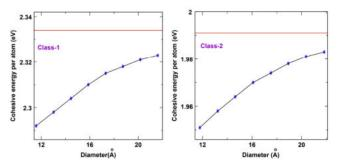


Figure 5. The cohesive energy per atom versus diameter plot for different zigzag ZnTe nanotubes. The red straight lines denote the cohesive energies of the ZnTe sheets.



www.advancedsciencenews.com



Data Availability Statement

Research data are not shared.

Keywords

nanotubes, band gap, density functional theory, work function

Received: March 21, 2021 Revised: May 9, 2021 Published online: June 1, 2021

- [1] S. lijima, Nature 1991, 354, 56.
- [2] N. G. Chopra, R. J. Luyken, K. Cherry, V. H. Crespi, M. L. Cohen, S. G. Louei, A. Zettl, *Science* 1995, 269, 966.
- [3] X. H. Sun, C. P. Li, W. K. Wong, J. Am. Chem. Soc. 2002, 124, 14464.
- [4] B. Liu, H. C. Zeng, Nano Research 2009, 2, 201.
- [5] M. Guo, M. Song, S. Li, Z. Yin, X. Song, Y. Bu, CrystEngComm 2017, 19, 2380.
- [6] X. Huang, V. K. Parashar, M. A. M. Gijs, ACS Cent. Sci. 2019, 5, 1017.
- [7] L. Zhang, Y. Zhang, Y. Guo, Y. Wang, R. Liu, B. Chen, Nanoscale 2019, 11, 5325.
- [8] J. Y. Li, X. L. Chen, Z. Y. Qiao, J. Mater. Sci. Lett. 2001, 20, 1987.
- [9] A. R. Rao, V. Dutta, V. N. Singh, Adv. Mater. 2008, 20, 1945.
- [10] M. Jain (Ed.), II-VI Semiconductor Compounds, World Scientific, Singapore 1993.
- [11] W. M. Haynes, Chemistry and Physics (92nd ed.), CRC Press, Boca Raton, FL 2011, p. 12.85.
- [12] P. K. Kalita, B. K. Sarma, H. L. Das, Appl. Phys. 1999, 37, 885.
- [13] B. Langen, H. Leiderer, W. Limmer, W. Gebhardt, M. Ruff, U. Rossler, J. Cryst. Growth 1990, 101, 718.
- [14] T. Tanaka, K. M. Yu, P. R. Stone, J. W. Beeman, O. D. Dubon, L. A. Reichertz, V. M. Kao, M. Nishio, W. Walukiewicz, J. Appl. Phys. 2010, 108, 024502.
- [15] K. Sato, T. Asahi, M. Hanafusa, A. Noda, A. Arakawa, M. Uchida, O. Oda, Y. Yamada, T. Taguchi, Phys. Status Solidi A 2000, 180, 267.
- [16] A. S. Arico, D. Silvestro, P. L. Antonucci, Adv. Perform. Mater. 1997, 4,
- [17] K. Ahn, H. Shin, J. Im, S. Hyun Park, I. Chung, ACS Appl. Mater. Interfaces 2017, 9, 3766.
- [18] A. Bhaskar, Y. H. Pai, W. M. Wu, C. L. Chang, Ceram. Int. 2016, 42, 1070.
- [19] A. Nahata, S. A. Weling, F. T. Heinz, Appl. Phys. Lett. 1996, 69, 2321.
- [20] Y. P. Han, C. X. Zhang, Meas. Sci. Technol. 2001, 12, 1747.
- [21] X. Chen, S. He, Z. Shen, F. L. Zhao, K. Y. Xu, G. Wang, R. Wang, N. Dai, J. Appl. Phys. 2009, 105, 023106.
- [22] O. Hatem, J. Nonlin. Opt. Phys. Mater. 2018, 27, 1850043.
- [23] T. Minegishi, A. Ohnishi, Y. Pihosh, K. Hatagami, T. Higashi, M. Katayama, K. Domen, M. Sugiyama, APL Mater. 2020, 8, 041101.
- [24] S. K. Patra, B. Bhushanb, A. Priyam, Dalton Trans. 2016, 45, 3918.
- [25] F. Wang, M. Zhang, W. Chen, S. Javaid, H. Yang, S. Wang, X. Yang, L. C. Zhang, M. A. Buntine, C. Li, G. Jia, Nanoscale Adv. 2020, 2, 3316.
- [26] I. A. Younus, A. M. Ezzat, M. M. Uonis, Nanocomposites 2020, 6, 165.

- [27] J. Zhang, S. Jin, H. C. Fry, S. Peng, E. Shevchenko, G. P. Wiederrecht, T. Rajh, J. Am. Chem. Soc. 2011, 133, 15324.
- [28] M. A. Kamran, J. Sci.: Adv. Mater. Devices 2018, 3, 226.
- [29] M. I. B. Utama, M. D. I. Mata, Q. Zhang, C. Magen, J. Arbiol, Q. Xiong, Cryst. Growth Des. 2013, 13, 2590.
- [30] J. Zheng, M. Xu, J. Liu, X. Cheng, J. Liu, H. Rong, J. Zhang, Chemistry -Eur. J. 2018, 24, 12.
- [31] G. Reut, E. Oksenberg, R. P. Biro, K. Rechav, E. Joselevich, J. Phys. Chem. C 2016, 120, 17087.
- [32] P. Ilanchezhiyan, G. M. Kumar, F. Xiao, S. Poongothai, A. M. Kumar, C. Siva, S. U. Suldashev, D. J. Lee, Y. H. Kwon, T. W. Kang, *Ultrason. Sonochem.* 2017, 39, 414.
- [33] R. Zarei, M. H. Ehsani, H. R. Dizaji, Mater. Res. Express 2020, 7, 026419.
- [34] S. Das, M. S. Sheikh, R. Mukherjee, A. Dutta, T. P. Sinha, Int. J. Nanoscience 2020, 19, 1950038.
- [35] T. A. Gessert, A. R. Mason, P. Sheldon, A. B. Swartzlander, D. Niles, T. J. Coutts, J. Vac. Sci. Technol. A 1996, 14, 806.
- [36] W. A. Syed, S. Ahmed, M. S. Saleem, N. A. Shah, Chalcogenide Lett. 2015, 12, 215.
- [37] M. Guo, G. Gao, Y. Hu, J. Magn. Magn. Mater. 2011, 323, 122.
- [38] H. Saito, V. Zayets, S. Yamagata, Phys. Rev. Lett. 2003, 90, 207202
- [39] D. R. Reddy, B. K. Reddy, Appl. Phys. Lett. 2002, 81, 460.
- [40] J. Cheng, D. Li, T. Cheng, B. Ren, G. Wang, J. Alloys Compd. 2014, 589, 539.
- [41] Y. T. Liu, L. P. Hou, S. Y. Zou, L. Zhang, B. B. Liang, Y. C. Guo, A. Bukhtiar, M. U. Farooq, B. S. Zou, Chin. Phys. Lett. 2018, 35, 037801.
- [42] L. Baruah, B. I. Sharma, S. S. Nath, Int. J. Nanotechnol. Appl. 2017, 11, 247.
- [43] M. Das, B. C. Gupta, Comput. Mater. Sci. 2016, 112, 1.
- [44] M. Menon, E. Richter, A. Mavrandonakis, G. Froudakis, A. N. Andriotis, Phys. Rev. B 2004, 69, 115322.
- [45] X. Liu, D. Cheng, D. Cao, Nanotechnology 2009, 20, 315705.
- [46] G. Kresse, J. Hafner, Phys. Rev. B 1993, 47, 558.
- [47] G. Kresse, J. Furthmüller, Phys. Rev. B 1996, 54, 11169.
- [48] H. J. Monkhorst, J. D. Pack, Phys. Rev. B 1976, 13, 5188.
- [49] J. P. Perdew, K. Burke, M. Ernzerhof, Phys. Rev. Lett. 1996, 77, 3865.
- [50] M. Das, B. C. Gupta, J. Appl. Phys. 2014, 115, 214307.
- [51] N. Krainara, J. Limtrakul, F. Illas, S. T. Bromley, Phys. Rev. B 2011, 83, 233305.
- [52] F. Mercuri, S. Leoni, J. C. Green, M. Wilson, Phys. Rev. B 2010, 82, 155429.
- [53] G. B. Pinhal, N. L. Marana, G. S. L. Fabris, et al., Theor. Chem. Acc. 2019, 138, 31.
- [54] A. Srivastava, J. Mol. Model. 2014, 20, 2171.
- [55] P. Mukherjee, B. C. Gupta, P. Jena, J. Phys.: Condens. Matter 2013, 25, 266003.
- [56] H. J. Xiang, J. Yang, J. G. Hou, Q. Zhu, Appl. Phys. Lett. 2006, 89, 223111.
- [57] C. G. Vayenas, S. Bebelis, S. Ladas, Nature 1990, 343, 625.
- [58] M. Zimmer, M. Burgmair, K. Scharnagl, A. Karthigeyan, T. Doll, I. Eisele, Sens. Actuators B 2001, 80, 174.
- [59] S. Shao, M. A. Loi, Adv. Mater. Interfaces 2020, 7, 1901469.



International Journal of Humanities & Social Science Studies (IJHSSS)

A Peer-Reviewed Bi-monthly Bi-lingual Research Journal

ISSN: 2349-6959 (Online), ISSN: 2349-6711 (Print)

ISJN: A4372-3142 (Online) ISJN: A4372-3143 (Print)

Volume-VII, Issue-III, May 2021, Page No. 43-49

Published by Scholar Publications, Karimganj, Assam, India, 788711

Website: <u>http://www.ijhsss.com</u>

DOI: 10.29032/ijhsss.v7.i3.2021.43-49

অতিমারী কোভিড ও ভারতীয়-দর্শন প্রসঙ্গ মণিমালা মণ্ডল

সহকারী অধ্যাপক, সংস্কৃত বিভাগ, গুসকরা মহাবিদ্যালয়, পশ্চিমবঙ্গ, ভারত

Abstract:

The human world faces its greatest threat of disaster in the form of the COVID-19 pandemic. Infected by the virulent coronavirus the daily life of humans is under severe risk. The continuity and severity of this asymmetric warfare against the virus has tested the limits of human resilience. However, the extended struggle has been further prolonged asking for more struggles from us. Economic, psychological, physical and more such difficulties have not able to stop our fight against this disaster. We have presented a largely unflinching face to this adversity. Texts and traditions of the various societies, facing the danger as it is, have played an essential part in the building of the character of the people. The same is the case for India's populace. Indian philosophical traditions have provided the people here with clues to keep themselves both mentally and physically robust. Analysis of the well-accepted traditions such as that of Sāṃkhya, Yoga, Vedānta show that their deep interpretations assist us in the path of achieving physical and mental equilibrium.

Keywords: Pandemic, philosophy, Upanişads, Śāṃkhya, Yoga, Vedānta, disaster

যখন কোন সংক্রামক ব্যাধির সংক্রমণ সীমিত পরিসর অতিক্রম করে বৃহৎ পরিসরে বিস্তারলাভ করে অর্থাৎ ক্ষুদ্র অঞ্চলে সীমাবদ্ধ না থেকে ক্রমবর্ধমান সেই ব্যাধি ভৌগোলিক সীমা ছাড়িয়ে অন্যত্র দেশ দেশান্তরে ছড়িয়ে পড়ে তখন সাধারণভাবে তাকে অতিমারী রূপে চিহ্নিত করা হয়। বাবে কোন প্রাকৃতিক বিপর্যয়ের ন্যায় জনজীবনে এটাও একপ্রকার ভয়ানক বিপর্যয়, তবে অন্যান্য প্রাকৃতিক বিপর্যয়ের সঙ্গে এর মূল পার্থক্য হল এর স্থায়ীত্বকাল তুলনামূলকভাবে অনেক বেশি তাই এর সঙ্গে মোকাবিলা করাটাও স্বাভাবিকভাবেই অনেক বেশি কঠিন হয়ে থাকে। বর্তমান সময়ে সমগ্র বিশ্ব তেমনই এক ভয়ানক বিপর্যয়ের সম্মুখীন। 'কোরোনা' নামক ভাইরাস ঘটিত ব্যাধি যা 'কোভিড-১৯' নামে পরিচিত, এখন তার প্রথম আবির্ভাব স্থলের সীমা লঙ্খন করে বিভিন্ন দেশে অনুপ্রবেশ করেছে। সমগ্র বিশ্বের অনূন্য ২০০টি দেশের প্রায় প্রতিটি দেশই এই মারণ ব্যাধির দ্বারা আক্রান্ত। তদুপরি অতি সংক্রামক আগন্তুক এই রোগের নিরাময়যোগ্য প্রতিষেধক মানুষের কাছে নেই বললেই চলে, স্বল্প পরিমানে যা আছে তাও প্রায় দুর্লভ হয়ে উঠেছে। মানুষ একপ্রকার বিনা অস্ত্রেই কোভিডের বিপক্ষে যুদ্ধে অবতীর্ণ হয়েছে। বিশেষ করে তৃতীয় বিশ্বের দেশ ভারতবর্ষের অবস্থা সেই প্রকারই বলা চলে। মানুষ আজ বড় অসহায়। একরাশ আতঙ্ক, শঙ্কা আর অনিশ্বয়তা নিয়ে দিনযাপন করছে যা মৃত্যুরই নামান্তর। অপ্রতিরোধ্য এই রোগের প্রকোপে কেবলমাত্র বিশ্বস্বাস্থ্যই ভেঙে পড়েনি তার

সঙ্গে তীব্র ধাক্কা খেয়েছে রাষ্ট্রব্যবস্থা, অর্থনীতি, কর্মজীবন। স্বাভাবিক জীবনধারার গতি প্রায় রুদ্ধ হয়ে গেছে। সর্বোপরি মানুষের মানসিক স্বাস্থ্যের অবস্থা তথৈবচ। এইভাবে জীবনধারণের মূল স্তম্ভগুলি দুর্বল হয়ে পড়ায় মানুষ আজ দীশাহীন। তবুও এই তীব্র প্রতিকুল পরিস্থিতিতে সর্বশেষ জীবনিশক্তিটুকু নিয়ে বেঁচে থাকার আপ্রাণ চেষ্টা চালিয়ে যাচ্ছে। বহু বিষয়ই আছে যা প্রত্যক্ষভাবে তাদেরকে বিগত এক বছরের অধিক সময় ধরে নিরবিচ্ছিন্ন এই লড়াইয়ের শক্তি যোগান দিচ্ছে। তবে তাদের মধ্যে ভারতীয় দর্শনের ভাবনা-প্রসূত জীবনাদর্শ সেক্ষেত্রে পরোক্ষভাবে হলেও অনেকখানি পুষ্টিবর্ধকের ভূমিকা পালন করে চলেছে বলে আমার মনে হয়।

যে কোন যুদ্ধ জয়ের অমোঘ অস্ত্রগুলি হল নিজের প্রতি আস্থা, নির্ভিকতা এবং অবশ্যই ধৈর্য্য। আমাদের কারো অজানা নয় যে ভারতের স্বাধীনতা আন্দোলনের যোদ্ধারা তাদের আন্তরশক্তিকে অটুট ও মজবুত রাখতে বার বার শরণ নিয়েছে গীতা, উপনিষদের। এখানে বলে নেওয়া দরকার যে, গীতা, উপনিষদ প্রভৃতি বেদান্ত-দর্শনের অন্তর্গত। বেদান্তের লক্ষণে বলা হয়েছে – 'বেদান্তো নাম উপনিষৎ-প্রমাণং তদুপকারীণি শারীরক-সূত্রাদীনি চ'। বস্তুজগতের কোন উপকরণ তাদের সেই বলবৃদ্ধিতে সহায়ক হতে পারেনি। এই মুহুর্তে বিশ্বের প্রতিটি মানুষ তদপেক্ষা ভীষণ এক যুদ্ধে সামিল হয়েছে টিকে থেকে জয়লাভের লক্ষ্যে। আর সেই লক্ষ্যে পৌছে দেওয়ার চালিকাশক্তিরূপে এই পরিস্থিতিতে ভূমিকা পালন করছে অন্তরের গভীরে প্রচ্ছেম থাকা দর্শনভাবনা। এই বিষয়টিকে কেন্দ্র করেই আমার বর্তমান প্রবন্ধের আলোচনা। এখানে উল্লেখ্য যে ভারতীয়-দর্শনের কথা বললেও বাহুল্য বর্জন করতে কতিপয় দর্শনের প্রাসঙ্গিকতা আলোচনা করা হয়েছে।

বিগত একশো বছর ধরে মানুষের মহামারী এবং অতিমারী সম্পর্কে অর্জিত যা কিছু জ্ঞান তা সবই প্রায় ইতিহাস, উপন্যাস বা গল্প নির্ভর। বাস্তব অভিজ্ঞতা লাভের তেমন কোন সুযোগ প্রায় আসেনি বললেই চলে। কিন্তু একবিংশ শতকের এই দ্বিতীয় থেকে তৃতীয় দশকের সন্ধিক্ষণে গ্রন্থ নিহিত সেই সকল গল্প-কাহিনী যেন কোন দুর্দৈবের করস্পর্শে এক লহমায় জীবন্ত হয়ে উঠেছে। এই মুহুর্তে রক্তমাংসের মানুষ বাস্তবের মাটিতে অত্যন্ত নগ্নভাবে তাকে প্রত্যক্ষ করছে। কোন প্রকার পূর্বাভাস ছাড়া অতিমারীর আকস্মিক আগমনের এই ধাক্কা বিশ্বের জীবনধারার স্বাভাবিক সরল গতির ছন্দকে সম্পূর্ণভাবে বিনষ্ট করে দিয়েছে। এই রোগ অতি সংক্রামক, অন্যদিকে একে প্রতিরোধ করার মত ঔষধিব্যবস্থা চিকিৎসাশাস্ত্রে প্রায় নেই বললেই চলে। তাই মানুষের জীবনরক্ষার একমাত্র উপায় হল সাবধানতা অবলম্বনের মাধ্যমে সংক্রমণের গতিকে যথাসম্ভব স্তিমিত করা ও অবরুদ্ধ করা। সেই উদ্দেশ্যকে সফল করার জন্য বিশ্ব স্বাস্থ্য সংস্থার স্বাস্থ্যবিধি মেনে মানুষকে হতে হয়েছে গৃহবন্দী। বন্ধ হয়েছে যানবাহন, দোকানপাট, অফিস আদালত সহ সরকারি-বেসরকারি সকল কর্মক্ষেত্র। এমনকি পারস্পরিক সাক্ষাৎকারটুকুও বন্ধ রাখতে হয়েছে। এর ফলে তৈরী হয়েছে অর্থসংকট, কর্মহীনতা, খাদ্যাভাব, নিসঙ্গতা, একাকীত্ব। ধনী থেকে দরিদ্র সর্বস্তরের মানুষ কমবেশি এই সমস্যাগুলির দ্বারা অহরহ পিড়ীত হয়ে চলেছে। এককথায় বলা যায় মানুষের স্বাভাবিক জীবনধারা আজ বিপরীত মুখে বহমান। তবুও এহেন প্রতিকুল স্রোতের বিরুদ্ধে মানুষ সর্বশক্তি প্রয়োগ করে নিজেকে টেনে নিয়ে চলেছে বাঁচার লক্ষ্যে। লড়াইটা অসম লড়াই। সব যুদ্ধে প্রতিপক্ষের প্রতি প্রবল বিরুদ্ধ শক্তি প্রয়োগ করাটাই জয়লাভের একমাত্র উপায় নয়। কখনো কখনো শত্রুর সামনে টিকে থাকাটাও যুদ্ধজয়ের কৌশল হয়ে থাকে। আজ মানুষ সেই কৌশলই অবলম্বন করেছে। শতকষ্ট সহ্য করে সমস্ত রকম পরিবর্তিত পরিস্থিতির সঙ্গে নিজেকে মানিয়ে নেওয়ার চেষ্টা করে চলেছে। এই যে তার হারতে হারতে হার

পরামৃষ্ট গ্রন্থপঞ্জী

সংস্কৃত:

- ১। ঈশাদিদশোপনিষদঃ (শংকরভাষ্য সহ)। দিল্লী: মোতিলাল বনারসিদাস, ১৯৯২।
- ≈ Sastri, Polakam Sri Rama & Sastri, S. R. Krishnamurthi (Ed. & Intro.), *Patnjala-Yogasūtra-Bhāsya Vivaranam of Śaṅkara-Bhagavatpada*. Madras: Government Oriental Manuscripts Library, 1952.

বাংলা:

- ১। অযাচক (সম্পা.), কৃষ্ণযজুর্বেদীয় শ্বেতাশ্বতর উপনিষৎ, কলিকাতা: যোগেন্দু প্রকাশণ, ১৯৯৩।
- ২। গোস্বামী, নারায়ণ চন্দ্র, সাংখ্যতত্ত্বকৌমুদী। কলিকাতা: সংস্কৃত পুস্তক ভাগুর, ১৪০৬।
- ৩। পাল, বিপদভঞ্জন (অনু. ও ব্যাখ্যা), বেদান্তসারঃ। কলকাতা: সংস্কৃত পুস্তক ভাগার, ১৪২০।
- ৪। স্বাহানন্দ, স্বামী, বিবেকানন্দ-ভাবনা। কলকাতা: উদ্বোধন কার্যালয়, ২০১১।

² বেদান্তসার, পূ. ১৯

³ শ্বেতাশ্বতরোপনিষদ, ২.৫, পৃ. ৬৩

⁴ ঈশোপনিষদ - ১

⁵ ছান্দোগ্যোপনিষদ, ৩.১৪.১, পৃ. ৪২৮

⁶ ছান্দোগ্যোপনিষদ, ৬.৮.৭, পৃ. ৫২৭

⁷ বেদান্তসার, পৃ. ৯৭

⁸ স্বামী স্বাহানন্দ (২০০৭), পৃ. ১৫৩

⁹ তত্ত্বকৌমুদী, সাংখ্যকারিকা - ১০, পৃ. ১১৬

¹⁰ যোগসূত্র ১.২, পৃ. ৯

¹¹ যোগসূত্র ২.৪৯, পৃ. ২২৭

¹² যোগসূত্র ৩.১, পৃ. ২৩৩

¹³ যোগসূত্র ১.৩৩, পৃ. ৯১

¹⁴ যোগসূত্র ১.৩৪, পৃ. ৯২



Ilkogretim Online - Elementary Education Online, 2021; Vol 20 (Issue 6): pp. 3716-3725 http://ilkogretim-online.org doi: 10.17051/ilkonline.2021.06.351

Assessment Of The Novels With Special Reference To Chetan Bhagat

Rishin Mitra¹, Dr. Priti Banerjee²

- ¹ Research Scholar, Department of English, Dr. A.P.J Abdul Kalam University, Indore, M.P.
- ² Professor, Department of English, Dr. A. P. J. Abdul Kalam University, Indore, M.P.

ABSTRACT:

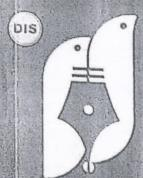
The basic historical perspective of Indian English literature attempts to contextualize the genre's development and rise from its inception to its current popularity. British colonialism in India coincided with the rise of Indian English literature and history. Although academics agree that the first good Indian English work dates from the early 1800s, opinions differ. The adoption of English literature and language by the Indian upper-response class, as well as educational reform by the British administration and missionary efforts, all contributed to its rise. This article highlights about the assessment of the novels with special reference to Chetan Bhagat.

Keywords: Chetan Bhagat, Novels, Assessment.

GOVT. OF INDIA RNI NO.: UPBIL/2015/62096

UGC Approved Care Listed Journal

ISSN 2229-3620



SHODH SANCHAR Bulletin

An International
Multidisciplinary
Quarterly Bilingual
Peer Reviewed
Refereed
Research Journal

Vol. 11

Issue 41


January to March 2021

Dr. Vinay Kumar Sharma
D. Litt. - Gold Medalist



all		(0)	
12	ESTIMATION OF SOIL EROSION POTENTIALITY IN A DRAINAGE BAS WITH USLE MODEL: A STUDY ON WITH USLE MODEL: A STUDY OR RAYENG RIVER BASIN, DARJEELING HIMALAYA, INDIA	J	
13.	DESEARCH PAPER ON AUDICING F	Dr. Shikha Bahri	
14.	EFFICACY OF PERFORMANCE METHOD OVER LECTURE METHOD; METHOD SHAKESPEARE AND TEACHING SHAKESPEARE AND MAHESH DATTANI IN RURAL INDIAN CLASSROOM		
15.	A STUDY OF SERVICE QUALITY OF AIR INDIA AND VISTARA AIRLINES	Priyank Kumar Singh	
16.	IMPACT OF EMOTIONAL BRANDING AND PRODUCT ATTRIBUTES ON PURCHASE INTENTION OF SMARTPHONES	Anshuman Singh Dr. Akhilesh Chandra Pande	
17.	A COMPARATIVE ANALYSIS OF CORPORATE SOCIAL RESPONSIBILITY IN THE IT AND FMCG SECTOR	Dr. Astha Dewan Ms. Srijana Singh	
18.	CAREER EXPECTATIONS OF GEN Z IN MAHARASHTRA	Bindiya Rangwani Meera Nair	
19.	A STUDY ON ASSOCIATION BETWEEN OCCUPATION OF RESPONDENTS WITH OBJECTIVES AND SOURCES OF PURCHASING LIFE INSURANCE POLICY	Ghanshyam H. Bhomachiya Dr. Kumudini Thakor	
20.	MEASURING THE IMPACT OF FAIR VALUE MEASUREMENT ON THE FINANCIAL PERFORMANCE OF ITC COMPANY: A SELECTIVE RATIO ANALYSIS APPROACH	Dr. Anil Verma Harsha Vanidani	
21.	OVERVIEW OF SELECTED WORK-LIFE BALANCE VARIABLES IN THE CONTEXT OF HIGHER EDUCATION SECTOR: AN APPROACH	Neyha Malik Prof. A.K. Saxena	

USC CARE LISTED JOURNAL



Vot 15 Server 41

AN INTERNATIONAL BIS INCIDIAL PERS REVIEWED REFEREED RESEARCH JOURN

METROD: TEACHING SHAKESPEARE AND MAHESH DATTAND RURAL INDIAN CLASSROOM

ABSTRACT

The proposed paper aims to compare and contrast the learning autcomes of rea tens of dramation and 10 syllabus of Honores (BU University), in an attempt to examine have far preformance mechanic can be successfully adapted in rural Indian classroom to teach Shakespeare and simultaneous relevance of this adaption so far as teaching Indian writing in English (Mahesh Dattan), is been a survey the author has reached some interesting findings that on the one hand account experiments method of teaching over lecture method but on the other hand doesn't wholly overlapted of lecture method particularly when teaching Indian literature in English is considered. More findings of those aspects where even performance method fails to address the limitations of process.

Keywords: Performance method, Lecture method, Shakespearian drama, Mahesh Daham.
Variation index

The English Honours syllabus of UG level (CBCS) is a multidimensional one. The problems of learning and teaching English literature at rural colleges are so multi-faceted that it is really puzzling to decide what should be the beginning point of this discussion. Putting aside the question of so called 'completing' [a very vague terminology] the due portion of the syllabus within a fixed period (here a semester), the problems can be categorized likewise -(i) orientation of a rural Indian student (ii)confused goal of learning English(iii) confused aims of traditional evaluation system (iv) non-availability of trained teachers in a changed scenario and their regarding the aims relevant confusion methodology of teaching. Low language proficiency levels, lack of reading, writing and speaking skills, low motivation level, poor self-confidence and cultural prejudices can be assigned to the first-category. About

ninety percent of the students students have not studied English as for land school levels. As second language, En them learning a set of rules, When a college level, still then they to an pronunciation, spelling and gramma not have the idea of proper (Bhandari, 2009). Besides, the between the students for whom the and the decoded subject matters of bethe syllabus, as rightly pointed Sarkar(www.cje.ids.czest.), is and Secondly, there is confusion and supposed goal of learning English of the students, it seems to be, many As Bhandari puts it, "the sole of and the learner remain to clear in never realize the importance of a

^{*}Assistant Professor in English - Gushkara Mahavidyalaya (Affiliated to the University of Burdwan) Gushkara Bengal

2021-22

Pratidhwani the Echo

A Peer-Reviewed International Journal of Humanities & Social Science

ISSN: 2278-5264 (Online) 2321-9319 (Print)

Impact Factor: 6.28 (Index Copernicus International)

Volume-IX, Issue-IV, July 2021, Page No.124-132

Published by Dept. of Bengali, Karimganj College, Karimganj, Assam, India

Website: http://www.thecho.in

মহাভারত ও সাংখ্যকারিকার নিরিখে প্রকৃতি – একটি সমীক্ষা

মণিমালা মণ্ডল

সহকারী অধ্যাপক, সংস্কৃত বিভাগ, গুসকরা মহাবিদ্যালয়, পশ্চিমবঙ্গ, ভারত Abstract:

The Mahābhārata is one of those Smṛti texts that have a lot of material on Indian sāstras along with which is morals and teachings associated with the Indian schools of philosophy. Throughout the vast expanse of the text Vedānta and other schools of philosophy are represented but arguably the most importance has been accorded to the Sāṃkhya system. Of the 25 Sāṃkhya tattvas the prakṛtitattva has featured prominently in the Mahābhārata and has gotten treatment which is unique to the grand epic. The prakṛtitattva has received its proper and elaborate treatment in Īsvarakṛṣṇa's Sāṃkhyakārika and this opens the arena for a comparative analysis of the tattva in terms of their treatment in the Mahābhārata and the Sāṃkhyakārika. What emerges is that the principle has been handled almost similarly except for the introduction of the concept of Īsvara in the Mahābhārata which sits atop prakṛti and controls its actions, while in the Sāṃkhyakārika it is completely independent.

Keywords: Mahābhārata, Sāṃkhyakārika, prakṛti, avyakta, guṇa

মহাভারত ভারত-ইতিহাসের পুর্ণাঙ্গ দলিল। মহাভারতের সমগ্র সাহিত্য কাঠামোয় প্রলিপ্ত হয়ে আছে ভারত সভ্যতার সর্বাঙ্গীন ইতিহাস। আলংকারিক বিচারে মহাভারত মহাকাব্যের সংজ্ঞায় বিভূষিত হলেও মূলত এটি একটি সংকলন গ্রন্থ। ভারতীয় বিদ্যার এমন কোন ক্ষেত্র নেই যা মহাভারতের দ্বারা স্পৃষ্ট হয়নি। তাই মহাভারতের মহাত্ম্য কীর্তন করতে গিয়ে নির্দিদ্ধায় উচ্চারিত হয় – যম্মেহাস্তি ন তৎ কুচিৎ। অর্থাৎ যা নাই ভারতে তা নাই ভারতে। মহাভারতকে আমরা যেভাবেই অম্বেষণ করি সে সেইভাবেই ধরা দেয়। একথা বললে অত্যুক্তি হবে না যে মহাভারত হল একই আধারে ভারতীয় সভ্যতা সংস্কৃতির সর্বাঙ্গীন ইতিহাস, সম্পূর্ণ সাহিত্য, সামগ্রিক সমাজবিদ্যা ও পরিপূর্ণ নীতিবিদ্যা ও পূর্ণ দর্শন।

আঠারোটি পর্বের সমন্বয়ে গঠিত বিপুলাকার শরীরে মহাভারত অন্যান্য বিবিধ বিষয়ের ন্যায় ভারতীয় দর্শন চিন্তাকেও ধারণ করেছে ও তাকে বহন করে নিয়ে চলেছে। মহাভারতের সমগ্র আয়তনের বিভিন্ন অংশে যে দর্শনভাবনাগুলি প্রস্ফুটিত হয়েছে তাদের পুঙ্খানুপুঙ্খ বিশ্লেষণ করলে সুস্পষ্টভাবে বোঝা যায় যে এগুলি সবই ছয়টি আস্তিক দর্শনের কোন না কোন নীতির চিন্তাপ্রসূত। অর্থাৎ মহাভারতের সমগ্র দর্শনিচন্তা প্রকৃতপক্ষে ভারতীয় ষড়দর্শনেরই চিন্তা। এই ছয়টি দর্শনের মধ্যে আবার বিশেষ মাত্রায় প্রাধান্য পেয়েছে

সাত্ত্বিকভাবের কার্য, যা নিজের দুঃখযুক্ত ও অপ্রীতিকর হয় তা রজোগুণের কার্য এবং যা দেহ ও মনকে মোহমুক্ত করে এবং তাতে অনির্বচনীয় ও অজ্ঞেয় ভাব সঞ্জাত করে তা তমোগুণের কার্য –

> অত্র যৎ প্রীতিসংযুক্তং কায়ে মনসি বা ভবেৎ। বর্ত্তবে সাত্ত্বিকো ভাব ইত্যুপেক্ষেত তত্তথা।। অথ যদ্দুঃখসংযুক্তমপ্রীতিকরমাত্মনঃ। প্রবৃত্তং রজ ইত্যেব তদসংরভ্য চিন্তয়েৎ।। অথ যন্মোহসংযুক্তং কায়ে মনসি বা ভবেৎ। অপ্রতর্ক্যমবিজ্ঞেয়ং তমস্তদুপধারয়েৎ।।¹⁹

গুণসমূহের কার্য বিষয়ে নীলকণ্ঠের ভারতভাবদীপ টীকার বক্তব্যটিও বিশেষভাবে লক্ষ্যণীয়। সেখানে বলা হয়েছে সত্ত্বগুণ হতে দয়া প্রভৃতি, রজো থেকে আসক্তি বা কাম প্রভৃতি এবং তমো গুণ থেকে মোহ প্রভৃতি ধর্ম উৎপন্ন হয়ে থাকে – 'সত্ত্বস্য গুণাম্ ধর্মাদীন্ রজসঃ প্রবৃত্যাদীন্ তমসোহপ্রবৃত্যাদীন্…'।²⁰

কোনো কার্য সাধনের ক্ষেত্রে সত্ত্বাদি গুণত্রয় যেরূপ ভূমিকা পালন করে থাকে তার উপর ভিত্তি করে সাংখ্যশাস্ত্রে গুণগুলির চরিত্র নিরূপণ করা হয়েছে। এবিষয়ে ঈশ্বরকৃষ্ণ সাংখ্যকারিকায় বলেছেন সত্ত্বগুণ হল লঘু ও প্রকাশক, রজোগুণ প্রবৃত্তিশীল ও চঞ্চল অর্থাৎ ক্রিয়াশীল এবং তমোগুণ গুরু ও আবরণক –

> সত্ত্বং লঘু প্রকাশকমিষ্টমুপষ্টম্ভকং চলং চ রজঃ। গুরু বরণকমেবতমঃ ...।।²¹

সাংখ্যকারিকার এই বক্তব্যের সমর্থন মেলে নীলকণ্ঠের টীকায় – 'তামসান্ ক্রোধাদীন্, রাজসান্ প্রবৃত্ত্যাদীন্, সাত্ত্বিকান্ প্রকাশাদীন্'²²। তাছাড়াও নীলকণ্ঠ ভারতভাবদীপে সত্ত্ব, রজো ও তমো গুণের শুক্র, লোহিত ও কৃষ্ণবর্ণ ধারণের হেতুরূপে স্বচ্ছত্ব, রঞ্জকত্ব ও মলিনত্বকে উল্লেখ করেছেন যা পক্ষান্তরে সত্ত্বাদি গুণের যথাক্রমে প্রকাশত্ব, ক্রীয়াশীলত্ব ও আবরকত্ব ধর্মকেই নির্দেশ করে – 'ক্রমেণ স্বচ্ছত্বাদ্রঞ্জকত্বাম্মলিন্ত্বাচ্চ সত্ত্বাদীনি শুক্রলোহিতকৃষ্ণানি…'²³। অতএব উপরোক্ত আলোচনার ভিত্তিতে বলা যায় যে গুণের স্বরূপ, ধর্ম ও কার্য বিষয়ক বক্তব্যে মহাভারত ও সাংখ্যকারিকার মধ্যে কোন বৈসাদৃশ্য নেই।

ত্রিগুণাত্মিকা এই প্রকৃতি তত্ত্বই যে অব্যক্ত তত্ত্ব একথা প্রকৃতির পর্যায়শব্দ আলোচনার প্রসঙ্গে পূর্বেই বলা হয়েছে। ব্যক্ত তত্ত্ব হল প্রকৃতি ও পুরুষ ব্যতীত মহদাদি তেইশটি বিকারযুক্ত পদার্থ – 'তত্র ব্যক্তলক্ষণমাহ প্রোক্তমিতি। তচ্চ মহদাদি বিকারান্তং ত্রয়োবিংশকম্'²⁴। মহাভারতে বলা হয়েছে অব্যক্ততত্ত্বের স্বরূপ অবগত হওয়ার পূর্বে ব্যক্ততত্ত্বকে জানা প্রয়োজন কারণ তাতে অব্যক্ত সহজবোধ্য হয়ে ওঠে –

'তত্রাব্যক্তময়ী বিদ্যাং শৃণু তৃং বিস্তরেণ মে। তথা ব্যক্তময়ঞ্চৈব সাংখ্যে পূর্ব্বং নিবোধ মে।।²⁵

ব্যক্তের যা ধর্ম অব্যক্ত তার বিপরীত ধর্মবিশিষ্ট। ব্যক্তের ধর্ম নির্দেশ করে মহাভারতে বলা হয়েছে ব্যক্ত হল জন্ম, বৃদ্ধি, জরা ও মরণ এই চারটি লক্ষণযুক্ত –

প্রোক্তং তদব্যক্তমিত্যেব জায়তে বর্দ্ধতে চ যৎ। জীর্য্যতে ম্রিয়তে চৈব চতুর্ভিলক্ষণৈর্যুতম্।।²⁶

পরামৃষ্ট গ্রন্থপঞ্জী:

বাংলা:

- ১। অযাচক (সম্পা.), কৃষ্ণযজুর্বেদীয় শ্বেতাশ্বতর উপনিষৎ, কলিকাতা: যোগেন্দু প্রকাশণ, ১৯৯৩।
- ২। গোস্বামী, নারায়ণ চন্দ্র, সাংখ্যতত্ত্বকৌমুদী। কলিকাতা: সংস্কৃত পুস্তক ভাণ্ডার, ১৪০৬।
- ৩। ঘোষ, জগদীকন্দ্র (সম্পা.), শ্রীমদ্ভগবদ্দীতা। কলকাতা: প্রেসিডেন্সী লাইব্রেরী, ২০০৮
- ৪। বন্দোপাধ্যায়, অশোককুমার, সাংখ্যকারিকা (গৌড়পদভাষ্য সহ)। কলকাতা: সদেশ, ১৪১৪।
- ৫। বন্দ্যোপাধ্যায়, অশোককুমার (সম্পা.), সাংখ্য-সারঃ। কলকাতা: সদেশ, ১৪১৩।
- ৬। সিদ্ধান্তবাগীশ, হরিদাস (সম্পা. ও অনু.), মহাভারত খণ্ড ৩৫। কলিকাতা: বিশ্ববাণী প্রকাশনী, ১৪০০।
- ৭। সিদ্ধান্তবাগীশ, হরিদাস (সম্পা. ও অনু.), মহাভারত খণ্ড ৩৬। কলিকাতা: বিশ্ববাণী প্রকাশনী, ১৪০০।
- ৮। সিদ্ধান্তবাগীশ, হরিদাস (সম্পা. ও অনু.), মহাভারত খণ্ড ৩৭। কলিকাতা: বিশ্ববাণী প্রকাশনী, ১৪০০।

সংস্কৃত:

- 31 Belvalkar, S. K. (Ed.), *Mahābhārata, Śāntiparvana, Mokṣadharma Sub-section [Part A]*. Poona: Bhandarkar Oriental Research Institute, 1951.
- ₹ | Belvalkar, S. K. (Ed.), *Mahābhārata, Śāntiparvana, Mokşadharma Sub-section [Part B]*. Poona: Bhandarkar Oriental Research Institute, 1954.
- ৩। ভট্টাচার্য, রামশঙ্কর (সম্পা.), সাংখ্যসূত্রম্ (বিজ্ঞানভিক্ষুর ভাষ্য সহ)। বারাণসী: ভারতীয় বিদ্যা প্রকাশন, ২০২২ (বি. স.)

²⁹ সাংখ্যকারিকা - ১০, পু ১১৭

³⁰ তত্ত্বকৌমুদী, সাংখ্যকারিকা - ১১, পৃ. ১২৭

³¹ মহাভারত, ১২.৩০২.১২, পৃ. ১৬৭২ (পুণা সংস্করণ)

³² মহাভারত ১২.৩০২.১৩, পৃ. ১৬৭২ (পুণা সংস্করণ)

³³ গৌড়পাদভাষ্য, সাংখ্যকারিকা - ১০, পৃ. ৪৯-৫০

³⁴ মহাভারত, ১২.২৯৪.৩৩, পৃ. ১৬৩৫ (পুণা সংস্করণ)

³⁵ সাংখ্যকারিকা - ২১, পৃ. ১৯৭

³⁶ ভগবদ্গীতা ১৩.২৬, পৃ. ৪২৩

³⁷ ভগবদ্গীতা ৯.৭-৮, পৃ. ৩১৪

³⁸ ভারতকৌমুদী, মহাভারত, ১২.২৯৯.২২, পৃ. ৩১৬৯



A JOURNAL OF THE HISTORY OF IDEAS AND CULTURE

CERTIFICATE OF PUBLICATION

This is to certified that the article entitled

ASCERTAINING THE MEANING OF SAMKHYA

Authored By

Monimala Mondal

Assistant Professor, Department of Sanskrit, Gushkara Mahavidyalaya

Published in Vol. 38, No.04: 2021

Jijnasa with ISSN: 0337-743X

UGC Care Group 1 Journal



Head, Department, History & Indian Culture Modern History

University Grants Commission Approved Journal



JIJÑĀSĀ

A Journal of the History of Ideas and Culture

Vol. 38 No. 4 2021-2022

A Peer-reviewed/Refereed National Journal ISSN: 0337-743X

Editor

Dr. Pramila Poonia
Head, Department of History & Indian Culture
University of Rajasthan

Associate Editors

Dr. Sangeeta Sharma

Dr. Neekee Chaturvedi

Associate Professors

Assistant Editors
Dr. Anil Aaniket
Dr. Ritu Punia
Ms. Vandana Agarwal
Assistant Professors

- 9

Managing Editors

Dr. Nirmala Kumari Meena
Mr. Tamegh Panwar

Assistant Professors



Department of History and Indian Culture University of Rajasthan

Content

21	ASCERTAINING THE MEANING OF SĀMKHYA Monimala Mondal	145-153
22	GENESIS OF TRANQUEBAR MISSION IN EUROPEAN CONTEXT Dr. D. Julius Vijayakumar, Mrs.R.Sangeetha	154-158
23	DISPERSAL INDEX OF RURAL SETTLEMENT IN RAIGAD DISTRICT:	A
	STATISTICAL APPROACH Pranita Gajendra Bhale	159-164
24	AN EFFICIENT MATHEMATICAL ANALYSIS FOR OPTIMIZING BASI STATION SERVICE TIME IN MAINTENANCE OF STATIONERY NODI	E ES
	IN NETWORKS Bholanath Mukhopadhyay, Raju Dutta, Dr. Hiranmoy Mondal, Dr. Rajesh Bose Dr. Sandip Roy	
25	QUAD: DILEMMA & PROSPECTS IN INDIA'S DIPLOMATIC CAPITAL Dr. Vijay Kumar Verma	172-176
26	ROLE OF CELL BONDING OF TRIFLUOROACETIC ACID Vikas Kumar	177-181
27	CHANGING PARADIGM IN ONLINE EDUCATION TO SUCCEED POS	T
	PANDEMIC: METAMORPHOSIS, THREATS AND OPPORTUNITIES Floropia Brigida, Dr. Prakash Barve, Dr. Vijay Borges	182-188
28	RELIGIOUS AND CULTURAL HISTORY OF ANCIENT ASSAM Rahul Miah	189-194
29	TRACING ALTERNATIVE MODERNITY: A CRITICAL STUDY OF RAMAIAH'S MANEGARA Poonam Jain	195-206
30	EFFECT OF EDUCATIONAL PROGRAMME UNDER RASHTRIYA MADHYAMIK SHIKSHA ABHIYAN (RMSA) IN INDORE DISTRICT O MADHYA PRADESH ON THE BASIS OF RESPONSES OF GOVERNM	OF IENT
	SCHOOL STUDENTS OF INDORE DISTRICT Mrs. Sangeeta Ranadive, Dr. Surendra Kumar Tiwari	207-214

Jijnasa

ISSN: 0337-743X

ASCERTAINING THE MEANING OF SĀMKHYA

Monimala Mondal

Assistant Professor, Department of Sanskrit, Gushkara Mahavidyalaya

Abstract

Naming of any idea or material is extremely important as it provides one with a general introduction and basic or initial conception of the idea under discussion. Amongst the \$\int_{a}a\dadar\siana\$, except for the case of \$\sample\$a\mathrm{m}khya\$, a very definite connection to a particular root-word and their nomenclature can be established. For example, the term 'ved\vec{a}nta'\$ refers to the end or termination point or the ultimate philosophical maxims of the Veda as encapsulated in the phrases brahmavidy\vec{a}\$ or \vec{a}tmaj\vec{n}\vec{a}na\$. Therefore, there is no confusion regarding the naming of the Ved\vec{a}nta school of philosophy. Etymologically \$s\vec{a}mkhya\$ means \$samyaka j\vec{n}\vec{a}na\$ or complete knowledge. But, at different times and in different texts such as the \$Mah\vec{a}bh\vec{a}rata\$ and \$Artha\vec{s}\vec{a}stra\$ terms such as \$anv\vec{k}\vec{s}\vec{a}\$, \$parisamkhy\vec{a}na\$ provides it with differing interpretations. Therefore, the emergence and the naming of \$\sample{s}\vec{m}khya\$ as a philosophy that expounds the \$tattvas\$ related to the interplay of \$prakrti-puru\vec{s}a\$ gives rise to a host of questions. And these can only be answered by complete explanation of the term \$\sampamkhya\$.

Key Words: Sāṃkhya, saṃkhyā, parisaṃkhyāna, samyaka jňāna, anvīkṣā, Mahābhārata, Arthasāstra

Of the six systems of Indian philosophy Sāṃkhya is one which is very well-known, acclaimed as being ancient and has been well-analysed. Studies of its antiquity were very common in the 19th century and were noted as such even by the German scholar Garbe. Larson quoting him says that, 'there can be no doubt.... that Sāṃkhya is one of the oldest philosophies of the Indian tradition.' In the Śāntiparva of the Mahābhārata the importance and depth is enthusiastically proclaimed by the authors when they record the following – nāsti sāṃkhyasamaṃ jňānaṃ. Similarly, the Śvetāṡvatara Upaniṣad states – 'tatkāraṇaṃ sāṃkhya-yogādhigamyam'iii – meaning that the Universal Cause can only be accessed by Sāṃkhya-yoga. In many of the Smṛtis the term 'sāṃkhya' was used various times as a synonym for jňāna. For example, in the Bhagavata Gītā jňāna-yoga is referred to as jňānayogena sāṃkhyanāmiv or as 'yat sāṃkhyaih prāpyate sthānam'v Sāṃkhya is also affirmed as 'kṛtānta', – sāṃkhye kṛtānte proktāni siddhaye sarbakarmaṇām'i – its acclamation as the pathway to inference of the ātman. The above-mentioned laudatory examples from an eminent text such as the Bhagavata Gītā show the high prestige it had amongst the brāhmaṇas. The adulation provided by the Gītā shows the importance that was accorded to the Sāṃkhya system of knowledge,

It would be prudent at this moment in this paper to define the meaning of the term $s\bar{a}mkhya$, a very difficult task when put in contrast to defining the other members of the Şaḍadarṡana such as Vedānta, Mīmāṃsā, Nyāya etc. These terms come with their meaning laden in them, not something that can be said for $s\bar{a}mkhya$. The definition provided by the dictionaries for the latter does not indicate any specific system or school of philosophy and therefore the basics of the philosophy that the appellation indicates are not found easily. And hence the need for explicating the term becomes essential. In this paper my attempt would be to explain the definition(s) of Sāṃkhya, specific to the contexts, to find the reasons for the establishment of the term as a system of philosophy that originated in the works of *Maharŝi* Kapila.

The affixation of 'sam' with the 'khyā' root gives the word 'saṃkhyā'. 'Saṃkhyā' in common parlance translates as numbers, 1, 2, 3, etc. vii. It is from this word the term Sāṃkhya emerges. Hence the

Volume : 38, No. 4, 2021 Page | 145

Jijnasa

ISSN: 0337-743X

complete vision which can be understood as complete philosophy which results in the complete knowledge or *satya jňāna*. The knowledge that helps in the discernment of perpetual, predictable and therefore inanimate and passive matter or *jaḍaprapaňca* from *puruṣa* who is continually changing and animation itself is *satya jňāna*. This has moreover, been termed as *vyaktāvyakta-vijňāna*, *vivekakhyāti*, *viveka-jňāna* etc. *Saṃkhyā samyagvivekenātmakathanamityarthah* – this quotation by Vijňānabhikṣu in *Sāṃkhyapravacana-bhāṣya* makes it crystal clear that the word *saṃkhyā* here is used in its epistemological sense. And, moreover, he had no intention of using the word in its numerological denotation.

sāṃkhyadarṡanametāvatparisaṃkhyānadarṡanam sāṃkhyam prakurute caiba prakṛtim ca pracakṣate^{xviii} tattvāni ca caturviṃṡat parisaṃkhāya tattvatah sāṃkhyāh saha prakṛtyā tu nistattvah paňcaviṁṡakah^{xix}

A different reading of the last referred *sloka* of the Mahābhārata can be found in *Pravacana- bhāṣya* by Vijňānabhikşu where he writes –

saṃkhyām prakurvate caiba prakṛtim ca pracakṣate tattvāni ca caturviṃṣat tena sāṃkhyām prakīrtitā^{xx}

The word 'saṃkhyā' is used here as referring to the acquirement and analysis of self by way of complete viveka. Hence, there can be no doubt regarding its use and understanding by Vijňānabhikşu. The mere numerological connotation of the term is not acceptable to him as exemplified here.

Several other scholars have followed Vijňānabhikşu's interpretation of the term samkhyā as given in the Mahābhārata. They are also of the opinion that the use of term in Mahābhārata is primarily epistemological. This is based on the idea that the Mahābhārata talks of paramapuruşa's aim of achieving mokşa or kaivalya as being attained by knowledge about the vivekajňāna of prakrti and puruşa. Since the Sāmkhya philosophy as elucidated here is based completely on the idea of vivekajňāna and its achievement it would foolish to suggest any other usage or utilisation than epistemological. Even the synonymical samkhyān is used in the sense of theory of knowledge. For example, the Bhagavadagītā says – procyante guņasaņkhyāne^{xxi}. Similar application can be viewed in the Bhāgavata Mahāpurāņa when it states 'namo bhagavate mahāpuruşāya sarvaguņasamkhyānāyānantāyāvyaktāya nama iti'. xxii This is made manifest in Śrīdhara's commentary when he notes - sarveṣāṃ guṇānāṃ saṃkhyānāṃ prakaso yasmāt.xxiii He is explicit of the root of 'samkhyā' being 'sāmkhya', the latter meaning comprehensive knowledge or samyaka jňāna, and Sāmkhya Sāstra is the repository wherein it resides. xxiv Even the Mahābhārata supports this when it says - sāṃkhyajňānam pravakṣyāmi parisaṃkhyānadarṣanam.xxv

However, it should be mentioned that though the epistemological interpretation of the term $samkhy\bar{a}$ as explained by the attainment of comprehensive knowledge of viveka by understanding the nature of the relation between prakrti-purusa has been given primacy the numerological explanation of it should not be ignored at all. Many scholars, both from, Orient and Occident have given special attention to such an explanation.

Volume : 38, No. 4, 2021 Page | 147

Jijnasa

ISSN: 0337-743X

Darŝana with the Commentaries of Śankara Miŝra and Jayanarayana Tarka Panchānana. Calcutta, Asiatic Society of Bengal

• Tripathi, Dinanath (Ed.). (1990). Mānameyodaya, Vol. I, Prameyaprakaraṇam, Kolkata:

Volume: 38, No. 4, 2021 Page | 153



Literary Voice

A Peer Reviewed Journal of English Studies

U.G.C. Care Group II Journal

ISSN 2277-4521

Indexed with Web of Science ESCI, Cosmos, ESJI, I2OR, CiteFactor, InfoBase

Number 13

Volume 2

September 2021





Editor: T.S. Anand

visit us @ www.literaryvoice.in

LITERARY VOICE

A Peer Reviewed Journal of English Studies

U.G.C. Care Group II Journal *ISSN 2277-4521*

Indexed with Web of Science ESCI, Cosmos, ESJI, I2OR, CiteFactor, InfoBase



EDITOR

Dr. T.S. Anand

ASSOCIATE EDITORS

Dr. Geeta Bhandari Dr. Charu Sharma Dr. Sumedha Bhandari Dr. Harbir Singh Randhawa

EDITORIAL ADVISORY BOARD

Prof. Fakrul Alam (Bangladesh)
Prof. John C. Hawley (U.S.A.)
Prof. Harish C. Narang (New Delhi)
Prof. K.B. Razdan (Jammu)
Prof. Tejinder Kaur (Mandi Gobindgarh)
Prof. Pashupati Jha (New Delhi)
Prof. Somdatta Mandal (Santiniketan)
Prof. Swaraj Raj (Fatehgarh Sahib)
Prof. Ashis Sengupta (Siliguri)
Prof. Satnam K. Raina (Jammu)
Prof. Himadri Lahiri (Kolkata)

REVIEWERS

Prof. Alpna Saini (Bathinda)
Dr. Bhagyashree S. Varma (Mumbai)
Prof. (Dr.) Annie John (Solapur)
Dr. Roghayeh Farsi (Iran)
Dr. Goksen Aras (Turkey)
Dr. Alka Kumar (Canada)
Dr. K.S. Purushothaman (Vellore)
Dr. R.G. Kulkarni (Sangli)
Prof. (Dr.) Rupinder Kaur (Patiala)
Dr. Sushila Shekhawat (Pilani)
Dr. Balazs Kantas (Hungary)

Indexed with













Literary Voice

A Peer Reviewed Journal of English Studies
U.G.C. Care Group II Journal
ISSN 2277-4521
Indexed with Web of Science ESCI, Cosmos, ESJI, I2OR, Cite Factor, InfoBase Index

Number 13 Volume 2 September 2021

RESEARCH PAPERS

BRITISH & AMERICAN LITERATURE

Concepts of Love, Marriage and Sex in Shakespeare's *Romeo and Juliet* **Balaswamy Chatta/9**

Reflections of an Angry Playwright: David Storey's *Cromwell* **Dr. Zeynep Rana Turgut/18**

Word as a Site of Conflict in Jane Austen's *Lady Susan*Ankita Sundriyal/24

Understanding the Text: An Intertextual Reading of Muriel Spark's *The Prime of Miss Jean Brodie*

Ms. Muskan Solanki Dr. Naveen K. Mehta/29

Putting 'Presence into Absence': Re-visiting Black Diasporic History through Bernardine Evaristo's *Soul Tourists*Sonali Singha/36

Ecocriticism and William Wordsworth: A Study of Selected Poems

Dr. Rakesh Sharma

Dr. Mosmi Raina/43

'After Nature' in William Wordsworth's 'Speech at the Laying of the Foundation Stone.'

Shouvik N. Hore/49

The Contemporary Relevance of Leslie Fiedler **Dr. Prem Kumari Srivastava/55**

From Homo Sapiens to Homo Sapiens technologicus: A Transhumanist Reading of Daniel H. Wilson's Special Automatic

Dr. Ravinder Singh/61

The Portayal of Masculinity in *Women* by Henry Charles Bukowski Riddhi Agrawal

Dr. Sucharita Sharma/67

Death of the American Dream and Birth of the New Woman: A Case Study of Anne Tyler's *Dinner at the Homesick Restaurant*Nikita Gandotra
Dr. Shuchi Agrawal/75

AUTOBIOGRAPHIES & MEMOIRS

Ruth Klüger's *Still Alive* as a Counter-Monument in Timescapes of Memory: A Critique

Angeline Sorna

Dr. Laura Dameris Chellajothi/83

Bodies at Risk: Reading Afflicted Subjectivities in Brian Fies's *Mom's Cancer* and Teva Harrison's *In Between Days*Bonjyotshna Saikia/88

Disability as a Positive Identity: A Study of Shivani Gupta's *No Looking Back* **Dr. Sadaf Shah Pooja Kumari/94**

Mary Kom Redefining the Culture of Peace through Manipur's 'Visibility' **Dr. Jasmine Anand/101**

COMPARATIVE LITERATURE

Totalitarian Excesses and Gross Infringement on Individual Liberties: A Study of Contemporary Literary Texts by Jung Chang, Julia Alvarez, Svetlana Alexievich and Shirin Ebadi

Divine Dalfino

Dr. Sharada Allamneni/108

Pangs of Lacanian Desire, Pleasure & Guilt in the Protagonists of *Wuthering Heights* and *The Guide*: A Comparative Reading

Dr. Khursheed Ahmad Qazi/117

The Mother Archetype: A Reflection of Nurturing Mother Figures in the Fiction of Toni Morrison and Bhabani Bhattacharya

Dr. Mohit Kumar/125

DIASPORIC WRITING

Tracing the Nexus of Gender with Transnational Migration in Select South
Asian Fiction: A Study
Shweta Sur/131

Chitra Banerjee Divakaruni's *The Forest of Enchantments* - A Reading of Wild and Domestic Nature

Ms. Privanka Saha/137

Competing Spatial Imaginaries and Emergent Realities in Adiga's *Last Man in Tower*Dr. Rakesh Nambiar/143

Class Conflict and Individual Success: Two Indias in Arvind Adiga's *The White Tiger* **Dr. Sourav Paul/150**

Migrant Identity: Analysing Trauma in Deepak Unnikrishnan's *Temporary People*Pheba K. Paul

Dr. Ann Thomas/156

Stagnant Development in Indian Child Widow Narratives: A Psychoanalytical Approach to Bapsi Sidhwa's *Water: A Novel*Sneha Choudhary

Dr. Priyanka Chaudhary/162

Landays: Women's Secrets – At Home and In Exile
Pauline Lalthlamuanpuii
Dr. Shuchi/171

INDIAN ENGLISH WRITING

Navigating Utopian Consciousness and Dystopian Paradox in Rokeya Hossain's *Sultana's Dream* and Manjula Padmanabhan's *Escape*Dr. Vandana Sharma/181

The Pathology of Partition: Analyzing the Trauma of Partition and its Psychological Disorders in the select Short Fiction of Bhisham Sahni Mir Ahammad Ali/189

History and Polemics: Contesting Historiography in Githa Hariharan's *In Times of Siege* **Devina Kumari/203**

A Postmodern Reading of Amrita Mahale's *Milk Teeth* **Karunya U/197**

Violence for Self-respect: Quintessential Shillong in Dhruba Hazarika's *A Bowstring Winter* **Rohit Jahari/209**

Ecofeminism in the English Poetry by Women of North East India:
A Critique of Nitoo Das's Poems

Dr. Sabreen Ahmed/215

"The Inept Archaeologist of Memories": Reading Memory and Return in Siddhartha Deb's *The Point of Return*Jayashree Borah/221

Holocaust Consciousness.in V.S.Naipaul's *In a Free State* - A Different Perspective **Dr. Tamali Neogi/231**

Skirting Boundaries of Folk and Popular: Role of Intermediality in Shaping Mirabai as a Folk Cultural Icon

Nimeshika Venkatesan/240

"Forbidden Text": Adivasi Women, Exploitation and Agency **Dr. Mohan Dharavath/247**

Myths and Indian English Drama: A Critical Appraisal of Girish Karnad's *Tale-Danda* **Dr. Lokesh Kumar/256**

Poetry of Dissent and Defiance: A Study of Selected Poems of Pash

Dr. Ritu Sharma/261

Social activism in Ambai's work: A Study **Dr. Premila Swamy/270**

Amina Wadud and the Islamic Feminist Interpretation of the *Qur'an* Chapter 4, Verse 34.

Nadeem Jahangir Bhat/277

AFRICAN LITERATURE

Of Land and the Anthropocene: A Postcolonial Ecocritical Approach to Chimamanda Ngozi Adichie's *Purple Hibiscus* and *Half of a Yellow Sun* **Dr. Sumedha Bhandari/285**

New Woman in Africa: A Reading of Buchi Emecheta's *Destination Biafra*Dr. Shashi Sharma

Dr. Bhushan Sharma/291

THEATRE AND MEDIA STUDIES

Representation and Construction of Femininities: An Analysis of Images of Women in Indian Theatre and Cinema

Sohela Mukherjee/298

The Art of Adaptation: Shakespeare's *Macbeth* and Vishal Bhardwaj's *Maqbool* **Ripudaman Singh Dr. Nancy Devinder Kaur/305**

"One World One People": Post-Truth Politics and Rebellion in Marvel's

The Falcon and The Winter Soldier

Smita Dhantal

Rajat Sebastian/320

AN INTERVIEW WITH POET-SCHOLAR, PROF. KUL BUSHAN RAZDAN Dr. Ravinder Singh/328

FROM PROF. SWARAJ RAJ'S BOOKSHELF/331

Sherry Turkle's "Evocative Objects: Things We Think With"

BOOK REVIEWS

Of Prayers and Poster Poems - Reviewing Lalit Mohan Sharma's *Eyes of Silence*. **Prof. Harish Narang/333**

Manottama: Narrative of a Sorrowful Wife; Anonymous: Hindukula Kamini Pranito, (A Woman belonging to Hindu Lineage); Translated and Introduced by Somdatta Mandal.

Dr. Purabi Panwar/337

Hiraeth: Partition Stories from 1947 by Dr. Shivani Salil. Priyanka Bisht/339

POEMS

Tapeshwar Prasad/341

To fill the crypt
Gravity of my Heart
Remembrance
An array of soft light
Pause

Alapati. Purnachandra Rao/343

Triumph Life Sans Art Beloved's Realm

Ariful Islam Laskar/345

Drawn to Hope The Tale of a Wound

Surbhi Sharma/347

1984 through Images



Holocaust Consciousness in V.S. Naipaul's In a Free State - A Different Perspective

Tamali Neogi, Ph.D.,

Assistant Professor in English Guskara Mahavidyalaya Guskara, Purba Burdwan West Bengal (India) Email: tamalineogi13@gmail.com

Abstract

The paper attempts to show why in the postcolonial world the term 'Holocaust' can never be considered as a specific historical phenomenon; rather it must be used in its wider implication as the world we inhabit is full of human suffering in view of the painful plights of displaced communities worldwide. Besides bringing out V.S.Naipaul's Holocaust consciousness manifested in his portrayal of unhappy lives of displaced people, lives pathetically 'free' from any sense of belongingness, their challenges and predicaments in the context of In a Free State, the author tries to justify the use of 'comic' in Holocaust comedies keeping in view Naipaul's unique use of 'comic'. Moreover by finding parallelisms from Holocaust film comedies Naipaul's use of 'comic' is considered. The paper tries to theorize the need of taking resort to 'comedy' in order to survive in a world full of threats and challenges.

Keywords: Displacement, Holocaust, comic, Parallelisms

"It's amazing. The race that has suffered the most is obviously the Jews in the Holocaust, and the Jewish humour is very much a part of suffering."

Walcott and Baer 1996, 171

"I took refuge in humour – comedy, funniness, the satirical reflex, in writing as in life, so often a covering up for confusion".

The Enigma of Arrival 1987, 167

Introduction

Comedy for ages has remained a matter of controversy in literature. The arguments traditionally placed against comedy are: "Addressing motifs of ridicule, comedy is itself ridiculous and can, thus not be taken seriously. It cannot prove a source of insight as tragedy can" (Dadlez and Luthi 2018:81). Tragedy is viewed as the highest kind of literary form whilst comedy is held inferior to it. As says Stolnitz, comedy is "lower than tragedy not only because of the lesser intensity, complexity and subtlety of our response...but also because it lacks the compactness and vividness of structure which, as tragedy unfolds in time, creates a tightly-knit, climactic and integrated experience in the spectator" (Stolintz 1955:60). However, the similarities between tragedy and comedy have been underlined by a number of

and Linda to get from their lives in the land of their self-chosen exile. Bobby is tortured at the barrack room by the army and it sends an echo back to the persecution of man in the regime of Nazi Germany. In the "Epilogue" we are once more disturbed when Naipaul shows how the whipping of the Egyptian beggar boys can be entertaining to the travelers and the book ends with reference to the "ragged waiters" (Naipaul, 246), "agitated peasant crowds" and "defeated soldiers" who are to know total defeat in the desert" (Naipaul, 247). Thus, throughout the book Naipaul's focus is on helplessness, suffering and victimization of poor mankind. Holocaust never needs to be mentioned. But its absence never lets one forget the "presence" of it as the torture and persecution of mankind and the resultant pain and suffering of poor human folk is as present as ever. Only the machinery of torture gets changed in ages. However, not only thematically but also in his use of 'comic' Naipaul's novella has resemblances with that of a Holocaust film comedy.

A Holocaust comedy does not end happily. Similarly, here neither of the stories has happy ending. The marriages that take place in the first two stories are not indicative of better future. Naipaul uses humour mostly to show the wrongness of the situations. For instance, sometimes we are tempted to view Santosh as a comic character. At times his situations appear to us funny. But beneath that what is apparently amusing, there lies the central sadness of his position. The very first day Santosh comes to Washington, he starts feeling completely "enclosed" Santosh's discomfort at the sound of air-conditioner or the sense of enclosure of a man who has never been in an aeroplane before or has never used an elevator is comic. But the suggestions of an incremental enclosure serve to underline the systematic reduction of freedom attending the life of a migrant. It seems that in Holocaust comedy when no more laughter is possible, the hero tends to achieve a tragic dignity; he becomes almost a heroic figure. It applies to Naipaul's second story which is almost devoid of the comic touches. One major function of humour is that it helps one to go through the trauma of living. But in this story the narrator is to suffer so terribly, that he fails to retain his sense of humour. It further causes a severe nervous breakdown and though he recovers from it, he ultimately becomes a pathetic figure. But he is still heroic in the sense that he is not a completely defeated character. He thinks of sending a message of death to his home but he does not commit suicide even in the face of utter hopelessness. In the final story Linda is allowed to employ her sense of humour to go through her sense of trauma. But finally it is the horrible situation all around her that makes her sense of humour stop working. In the final story once again there are some sources that give rise to comic pleasure as the characters here attempt to have comic escape. It is true that the situation is so horrible that they are not allowed such escapes but their attempts to take resort to humour to go through the trauma of living almost symbolizes Naipaul's attempt to represent the horror of living comically. However, it is to be noted that the principal feature of a Holocaust film comedy is to present horror comically. The task is a difficult one as at the same time it should not appear as a comic entertainment. Though Naipaul uses 'comic', the novella cannot be called a comedy. The book is even not a tragedy as no great tragedy befalls any of these characters. Zizek (Zizek 2000:26-29) discusses the failure of tragedy and comedy genres to represent the Holocaust. Naipaul writes here from the deepest ironic vision, in the words of Friedlander the "tragic-ironic" vision (Friedlander 1988:289), the same that permeates a Holocaust comedy.

Oz, Amos. The Hill of Evil Counsel. Mariner Books, 1991.

Ozick, Cynthia. Bloodshed and Three Novellas. Syracuse University Press,1995.Mercenary. Amer Audio Prose Library INC,1987.

Palmer, D.J.(Ed). Comedy: Developments in Criticism. London: Macmillan, 1984.

Philips, Caryl. Higher Grounds: A Novel in three Parts. Vintage, 2006.

Stolnitz, Jerome. "Notes on Comedy and Tragedy". *Philosophy and Phenomenological Research*, vol. 16(1), 1955, pp.45-60.

Stott, Andrew. Comedy. New York and London: Routledge, 2005, 1.

Walcott and Baer, eds. *Conversations with Derek Walcott*. Jackson:University Press of Mississippi, 1996, p.171.

Walsh, William . V.S. Naipaul: A Manifold Voice. London: Chatto and Windus, 1970, p.10. Zizek, Slavoj. "Camp Comedy". Sight and Sound (April): 2000, pp.26-29.

(The CAR by The

বিংলাভাষা, সাহিত্য ও গবেষণাধর্মী মাসিক পত্রিকা

मान्य विकास

of anglein

ক্লে, প্রকাশন গ্রোন্ডিয়াচক, প্রদিনীপুর, প.বঙ্গ।

বাংলার নবজাগরণের প্রাণপুরুষ রাজা রামমোহন রায় ও বর্তমান সমাজ সরোজ কুমার সরকার

সার সংক্ষেপ:

আগামী বছর ২০২২ সাল রাজা রামমোহন রায়ের ২৫০ তম জন্মবার্ষিকী। ভারতের প্রধানমন্ত্রী শ্রী নরেন্দ্র মোদী ঘোষণা করেছেন ২৫০তম জন্মজয়ন্ত্রী সারা ভারতে পালন করা হবে, রামমোহনের ভাবনা ও কর্মধারার মূল্যায়ণে। তাঁর মৃত্যুর প্রায় দ্বিশত বৎসর পরেও তিনি আমাদের সামাজিক, রাজনৈতিক অর্থনৈতিক জীবনে, চিন্তা চেতনা ও মানবিকতার ক্ষেত্রে কতটা প্রাসঙ্গিক তা এই প্রবন্ধে ব্যক্ত করার ক্ষুদ্র প্রয়াস মাত্র। তিনি বাংলার নবজাগরণের প্রাণপুরুষ। মহৎ সমাজ সংস্কার, বহু ভাষাবিদ, শিক্ষাবিদ, ভারতের প্রথম নারীবাদী ও একজন মানবতাবাদী।

প্রতিপাদ্যবিষয়:

রাজা রামমোহন রায় বাংলার নবজাগরণের পথিকৃৎ। ইউরোপের নবজাগরণের ক্ষেত্রে সেই দেশের শিষ্ণ, সাহিত্য, ধর্ম দর্শন, বিজ্ঞান, যুক্তিনিষ্ঠা ভাবনা, ব্যক্তিস্বাতন্ত্র্যবাদী জীবন পদ্ধতি, প্রকৃতিবাদ ও মানবতাবাদী ভাবনার বিকাশ লক্ষ্য করা যায়। রামমোহন রায়ের ভাবনা ও কর্মে ইউরোপের নবজাগরণের প্রায় সকল বৈশিষ্ট্য লক্ষ করা যায়। ধর্মকে কেন্দ্র করেই আমাদের নবজাগরণের আন্দোলন প্রথম আত্মপ্রকাশ করেছিল। ধর্ম কেন্দ্রীক ভারতবর্ষে এটা স্বাভাবিক। কিন্তু ধর্মান্দলোনের মূল উদ্দেশ্য হল একটি সুস্থ জীবনাদর্শ প্রতিষ্ঠা, এই সত্য ভূলে ধর্মের বহিরঙ্গ আলোচনায় এবং বিভিন্ন ধর্মের তাত্ত্বিক বিচার বিশ্লেষণে মত্ত ছিল মধ্যযুগীয় ধর্ম বেত্ত্বাগণ। পুরোহিত তন্ত্বের প্রাধান্য ও তাদের বেদ ও শাস্ত্রের অপব্যাখ্যা, নানা আচার বিচার, কুসংস্কার জনগণের উপর চাপিয়ে দিয়ে অন্ধকারে নিমজ্জিত রাখা ছিল একমাত্র লক্ষ্য। ১৮২৮ সালে তিনি ব্রাহ্মসভা প্রতিষ্ঠা করেন, পরে তা ব্রাহ্মসমাজ নামে পরিচিত হয়। তিনি বিভিন্ন ধর্মগ্রন্থ অধ্যায়ণ করে উপলব্ধি করেন 'একেশ্বরবাদী' ধারণা। তিনি ইসলাম, খ্রীষ্টানধর্মের সঙ্গে বেদান্তের মিলন ঘটিয়েছেন। তিনি বহুধাবিভক্ত হিন্দুধর্মের সংস্কার করে বেদান্ত ধর্মকে জাতিয় ধর্ম হিসাবে প্রতিষ্ঠা করতে চেয়েছিলেন। তাঁর ধর্ম চিন্তার মূল কথা হলঃ এক ঈশ্বরের অস্তিত্বে বিশ্বাস, মানবপ্রীতি প্রকৃত আধ্যাত্মিকতার অঙ্গ, আত্মার সঙ্গে পরমাত্মার সম্পর্ক এবং অলৌকিক বা অতিপ্রাকৃত বিষসমূহের অসারতা এবং নিরাকার ঈশ্বরকে পৌত্তলিকতা ও অর্থহীন আচারে আবদ্ধ না করা। তিনি তাঁর ব্রাহ্মসভাকে সকল ধর্মের মানুষের জন্য উন্মুক্ত করে দেন।



Contents lists available at ScienceDirect

Current Research in Toxicology

journal homepage: www.elsevier.com/locate/crtox



In silico study reveals binding potential of rotenone at multiple sites of pulmonary surfactant proteins: A matter of concern



Prem Rajak ^{a,*}, Sumedha Roy ^b, Achintya Kumar Pal ^c, Manas Paramanik ^a, Moumita Dutta ^d, Sayanti Podder ^e, Saurabh Sarkar ^f, Abhratanu Ganguly ^c, Moutushi Mandi ^g, Anik Dutta ^h, Kanchana Das ^g, Siddhartha Ghanty ^a, Salma Khatun ⁱ

- ^a Department of Animal Science, Kazi Nazrul University, Asansol, West Bengal, India
- ^b Department of Biomolecular Medicine, Faculty of Medicine and Health Sciences, Ghent University, Belgium
- ^c Post Graduate Department of Zoology, A. B. N. Seal College, Cooch Behar, West Bengal, India
- d Departments of Environmental and Occupational Health Sciences, University of Washington, Seattle, WA, USA
- ^ePost Graduate Department of Zoology, Modern College of Arts, Science and Commerce, Ganeshkhind, Pune, Maharashtra, India
- ^f Department of Zoology, Gushkara Mahavidyalaya, Gushkara, Purba Bardhaman, West Bengal, India
- g Department of Zoology, The University of Burdwan, Purba Bardhaman, West Bengal, India
- ^h Post Graduate Department of Zoology, Darjeeling Govt. College, Darjeeling, West Bengal, India
- ¹Department of Zoology, Krishna Chandra College, Hetampur, West Bengal, India

ARTICLE INFO

Handling Editor: Thomas Knudsen

Keywords:
Rotenone
Surfactant protein
Lungs
Carbohydrate recognition domain
Molecular docking

ABSTRACT

Rotenone is a broad-spectrum pesticide employed in various agricultural practices all over the world. Human beings are exposed to this chemical through oral, nasal, and dermal routes. Inhalation of rotenone exposes biomolecular components of lungs to this chemical. Biophysical activity of lungs is precisely regulated by pulmonary surfactant to facilitate gaseous exchange. Surfactant proteins (SPs) are the fundamental components of pulmonary surfactant. SPs like SP-A and SP-D have antimicrobial activities providing a crucial first line of defense against infections in lungs whereas SP-B and SP-C are mainly involved in respiratory cycle and reduction of surface tension at air—water interface. In this study, molecular docking analysis using AutoDock Vin has been conducted to investigate binding potential of rotenone with the four SPs. Results indicate that, rotenone can bind with carbohydrate recognition domain (CRD) of SP-A, N-, and C- terminal peptide of SP-B, SP-C, and CRD of SP-D at multiples sites via several interaction mediators such as H bonds, C-H bonds, alkyl bonds, pi-pi stacked, Van der Waals interaction, and other. Such interactions of rotenone with SPs can disrupt biophysical and anti-microbial functions of SPs in lungs that may invite respiratory ailments and pathogenic infections.

1. Introduction

Pesticide pollution is a major global health concern. Indiscriminate application of pesticides has contaminated almost every component of the biosphere. Till date, numerous pesticides have been formulated. According to the target organism, pesticides are classified as herbicides, fungicides, insecticides, rodenticides, nematicides, and molluscicides. These chemicals target specific metabolic pathways in pests to control their population. However, they may interrupt various biomolecules in organisms other than pests to elicit toxic responses. Numerous studies have reported pesticide-induced oxidative stress,

cytotoxicity, and organotoxicity on human and model organisms (Mandi et al., 2020; Khatun et al., 2018; Rajak et al., 2018; Sarkar et al., 2018; Nicolopoulou-Stamati et al., 2016; Podder and Roy, 2015; Rajak et al., 2015). Additionally, pesticide exposure can disrupt protein homeostasis and augment pathogenicity of infectious as well as fatal diseases (Rajak et al., 2021; Rajak and Roy, 2018).

Rotenone is a colorless, odorless and crystalline heteropentacyclic broad-spectrum insecticide derived from the roots and stems of *Lonchocarpus* and *Derris* species. It is lipophilic in nature and therefore can easily cross lipid bilayer of cells in several tissues. Rotenone is an established inhibitor of complex I of the mitochondrial electron

Abbreviations: ALA, Alanine; ARG, Arginine; ASN, Asparagine; ASP, Aspartic acid; CYS, Cysteine; GLN, Glutamine; GLU, Glutamic acid; GLY, Glycine; HIS, Histidine; ILE, Isoleucine; LEU, Leucine; LYS, Lysine; MET, Methionine; PHE, Phenylalanine; PRO, Proline; SER, Serine; THR, Threonine; TRP, Tryptophan; TYR, Tyrosine; VAL, Valine.

E-mail address: prem.rjk@gmail.com (P. Rajak).

https://doi.org/10.1016/j.crtox.2021.11.003

Received 5 September 2021; Revised 20 November 2021; Accepted 30 November 2021

^{*} Corresponding author.

3.2. Rotenone ~ SP-B interaction

Rotenone interacted with binding site 1 of N-terminal peptide of SP-B with affinity of $-6.8\ kcal/mol.$ ARG12 formed two conventional H-bonds of 2.099 Å and 2.208 Å length with rotenone. Other covalent interactions were also evident between rotenone and several amino acid residues.

Rotenone interacted with N-terminal peptide (binding site 2) of SP-B with affinity of -5.6 kcal/mol. Two H-bonds between ligand and ARG17 were noticed with bond length of 2.382 Å and 2.421 Å. ILE15 established Van der Waals interaction with the ligand. Further, Pi interactions were also recorded between rotenone and PHE1, LEU14, ILE18, and MET21 of SP-B.

Rotenone binds with C-terminal peptide of SP-B with various bonds and interactions. Amino acids such as MET3 and LEU4 formed H-bonds with rotenone. Bond lengths were measured as 2.567 Å for MET3 and 3.01 Å for LEU4. Pi interaction was established between ligand and ARG10 & LEU13 of SP-B. Affinity for C-terminal peptide of SP-B was recorded as -5.6 kcal/mol (Fig. 4).

3.3. Rotenone ~ SP-C interaction

Rotenone interacted with binding site 1 of SP-C with affinity of $-5.8~\rm kcal/mol$. Three H-bonds were established between rotenone and ARG10 with bond length of 2.339 Å, 2.402 Å, and 2.434 Å. Alkyl and Pi-alkyl interactions were contributed by PRO9 and ARG12. Ligand established Van der Waals interaction and C–H bonds with SER1 and PRO3 respectively.

Interaction between binding site 2 of SP-C and rotenone was stabilized by conventional H-bond (bond length: 2.155 Å) shared by LYS23. Other interactions involved Pi interaction (ILE15, PRO19, VAL20, LEU22, LEU26) and Van der Waals interaction (PHE17). Affinity for binding site 3 was recorded as -5.5 kcal/mol.

Rotenone interacted with binding site 3 of SP-C using conventional H bond between ligand and ALA8 (bond length: 2.420 Å and 2.438 Å). C–H bond was shared between ligand and ALA7. Van der Waals interaction was stabilized by amino acid residues viz. PRO9, ARG10, and PRO16. ILE15 and PHE17 established other non-covalent interactions with the rotenone. Affinity for binding site 3 was recorded as -5.3 kcal/mol (Fig. 5).

3.4. Rotenone \sim SP-D interaction

Interaction between rotenone and binding site 1 (CRD) of SP-D was stabilized by three conventional H bonds shared by ASN288, ALA290, and ARG343. Other interactions included Van der Waals (GLU289, THR336, ARG349) and Pi interaction (GLU333, PHE335). Affinity was measured as -6.3 kcal/mol.

Rotenone can bind CRD (binding site 2) through conventional H bond (GLN258; bond length: 2.047 Å) and C–H bonds (SER294, SER298). Van der Waals interaction was stabilized between ligand and amino acids such as PHE254, MET295, THR296, TYR306, PRO307, THR305, and GLY309. Rotenone interacted with binding site 2 of SP-D with affinity of -6.3 kcal/mol.

Rotenone binds at neck region (binding site 3) of SP-D with two conversional H bonds shared between the ligand and amino acid ARG272 (bond length: 2.745 Å) and SER273 (bond length: 2.047 Å). Other interactions included Van der Waals (GLY241, GLU242, GLU354, PHE355) and Pi-interactions (GLU276, VAL240, LYS243, ALA275). Affinity for binding site 3 was recorded as -6.2 kcal/mol (Fig. 6).

Binding between rotenone and CRD domain (binding site 4) of SPD was stabilized by one H-bond (ARG343), several Van der Waals interactions (GLU289, THR336, ARG349, GLU321, GLU329, ASN323, ASP325, ASN341), Pi-Pi interaction (PHE335) and other

non-covalent interactions (GLU333, ALA-290). Affinity was measured as -6.0 kcal/mol.

Interaction of rotenone with CRD of SP-D at binding site 5 was mediated by two conventional H bonds. Amino acids ARG-272 and SER-273 participated in convensional H bond formation between SP-D and rotenone. GLY241, GLU242, and GLU354 were involved in Van der Waals interaction between protein and ligand. Binding of ligand was further stabilized by Pi-interactions stabilized by VAL240 and ALA275. Other non-covalent interactions were established by LYS243 and GLU276. Affinity for binding site 5 was recorded as $-5.9 \, \text{kcal/mol}$ (Fig. 7). Table 1 represents hydrogen and hydrophobic interactions between SPs and ligand.

3.5. Affinity of rotenone and other pesticides for SPs

Molecular docking analyses have shown that rotenone has higher affinity for SPs compared to other pesticides (Table 2; Fig. 8). Rotenone showed 2–2.19 fold higher affinity than the dichlorvos, acephate, and ethion for SP-A. Affinity of rotenone for SP-B was 1.94–2.06 fold higher than the other three pesticides. Rotenone had 1.70, 1.81, and 1.87 fold greater affinity for SP-C when compared to dichlorvos, acephate, and ethion respectively. Rotenone showed higher affinity (1.70–1.96 fold) than dichlorvos, acephate, and ethion for SP-D.

4. Discussion

The present in silico study has revealed potential of rotenone to bind pulmonary surfactant proteins at multiple sites.

Rotenone was detected to interact with multiples sites of CRD of monomeric SP-A. Interactions were stabilized by conventional H bonds, C-H bonds, alkyl/pi-alkyl contacts and Van der Waals interaction between the ligand and the several amino acid residues of SP-A. CRD is critical to most SP-A mediated biophysical functions and is needed for maintenance of proper respiratory cycle. In addition, globular domain of CRD interacts with carbohydrate or other ligands of microbial pathogens in lungs and blocks further infection. For instance, CRD of SP-A binds with surface glycoprotein of Pneumocystis carinii, a common cause of life-threatening pneumonia and enhances adherence to alveolar macrophages (McCormack et al., 1997). It helps in neutralization, agglutination, and clearance of Pneumocystis carinii. SP-A acts as an important modulator of alveolar macrophage function that is required for enhanced capacity of phagocytosis of Mycobacterium tuberculosis (Gaynor et al, 1995). Respiratory syncytial virus (RSV) is the leading cause of bronchiolitis in developing world. Trimeric units of SP-A effectively neutralize RSV in human bronchial epithelial cells and reduce the level of infection (Watson et al., 2017). Moreover, SP-A via its Sialic acid residues functions as an opsonin in the phagocytosis of influenza A virus (H1N1 and H3N2) by alveolar macrophages (Benne et al., 1997; Benne et al., 1995). Aspergillus fumigates is an opportunistic fungal pathogen that causes allergic bronchopulmonary aspergillosis. Studies have clearly indicated that, SP-A interacts with the glycosylated antigens and allergens of Aspergillus fumigates and thereafter lowers risk of allergic reactions like high levels of IgG, IgE, blood eosinophilia, and extensive infiltration of lymphocytes (Madan et al., 2001). In another study, SP-A null mice was observed to be more susceptible to pulmonary fungal infection with Histoplasma capsulatum than age-matched wild-type control mice (McCormack et al., 2003). The increased susceptibility was associated with reduced number of CD8+ cells in lungs of SP-A null mice. Carboxyl-terminal domain of SP-A containing C-type lectin CRD has antioxidant property. It directly protects surfactant phospholipids and macrophages from lipid peroxidation and oxidative cellular injury (Bridges et al., 2000). Thus, binding of rotenone to CRD at multiple sites can disrupt the interaction between SP-A and several microbial pathogens that can further result in exacerbated infection in alveoli

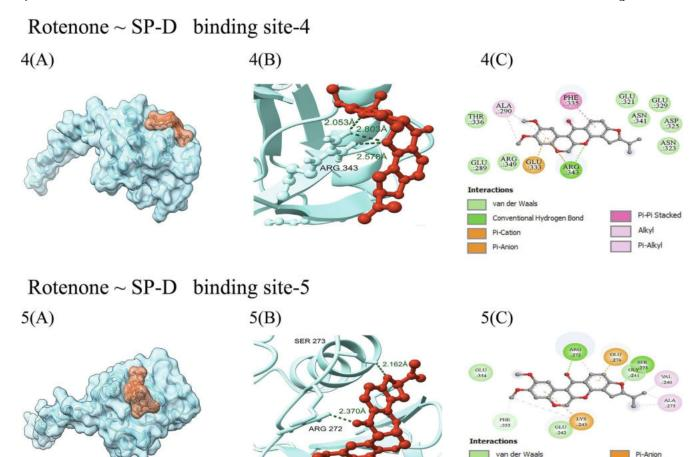


Fig. 7. The figure demonstrates binding of rotenone at binding site 4 and 5 of SP-D. Figure in first column (A) provides information regarding the binding of rotenone at a particular site of the protein. Column (B) represents H-bonds with bond length between the amino acid residues of protein and ligand. Column (C) represents all the polar and non-polar interactions between various amino acid residues of protein and ligand.

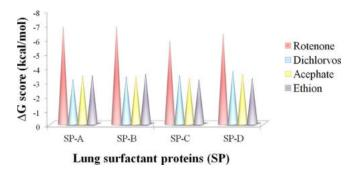


Fig. 8. Clustered cone diagram showing binding affinity of pesticides such as rotenone, dichlorvos, acephate, and ethion for surfactant proteins (SP-A, SP-B, SP-C, and SP-D). Cones indicate greater binding affinity (lower ΔG scores) of rotenone for SPs where as other pesticides show comparatively lower binding affinity (higher ΔG scores) for SPs.

cytokine release and subsequent lung tissue injury through different signaling pathways such as TLR4 (Arroyo and Kingma, 2021). SP-D inactivity in severe asthma is involved in disease persistence. SP-D enhances binding and internalization of allergen-containing subpollen particles with primary bronchial epithelial cells and facilitates

their clearance (Schleh et al., 2010). Therefore, lack of functional SP-D may result in allergen-mediated breathing ailments. Importantly, phagocytosis and pulmonary clearance of RSV in airways are enhanced by SP-D as CRD recognizes RSV glycoproteins in a Calcium-dependent fashion (LeVine et al., 2004). Influenza virus is also targeted and opsonized by SP-D (White et al., 2008). Interestingly, recombinant fragment of human SP-D has been shown to interact with spike protein of SARS-CoV-2: the causative agent of ongoing pandemic disease coronavirus disease-19 (COVID-19) (Madan et al., 2021). In this study, recombinant fragment of human SP-D inhibited SARS-CoV-2 replication more efficiently than antiviral drug, Remdesivir. In another study, SP-D showed a dose-responsive binding to receptor binding domain and acted as entry inhibitor of SARS-CoV-2 pseudo-typed viral particles (Hsieh et al., 2021). These findings have suggested that, depletion in functional SP-D might result in increased susceptibility to COVID-19. SP-D also inhibits bacterial LPS-triggered inflammatory cell response (Atochina-Vasserman et al., 2010). Various ligands such as 1,3-β-D-glucan, 1,6-β-D-glucan, galactosaminogalactan galactomannan, glucuronoxylomannan, and mannoprotein 1 of pathogenic fungi are recognized by CRD that aids to fungicidal activity of SP-D (Madan and Kishore, 2020). It agglutinates Aspergillus fumigatus conidia and escalates uptake of opsonized conidia by alveolar macrophages and neutrophils (Madan et al., 1997). SP-D also binds with acapsular

Conventional Hydrogen Bo Carbon Hydrogen Bond

- Schleh, C., Erpenbeck, V.J., Winkler, C., Lauenstein, H.D., Nassimi, M., Braun, A., Krug, N., Hohlfeld, J.M., 2010. Allergen particle binding by human primary bronchial epithelial cells is modulated by surfactant protein D. Respir Res. 11, 83.
- Sherer, T.B., Kim, J.H., Betarbet, R., Greenamyre, J.T., 2003. Subcutaneous rotenone exposure causes highly selective dopaminergic degeneration and alpha-synuclein aggregation. Exp. Neurol. 179, 9–16.
- Shrivastava, R., Yasir, M., Tripathi, M., Singh, P., 2016. In silico interaction of methyl isocyanate with immune protein responsible for Mycobacterium tuberculosis infection using molecular docking. Toxicol. Ind. Health. 32, 162–167.Siddiqui, M.A., Ahmad, J., Farshori, N.N., Saquib, Q., Jahan, S., Kashyap, M.P., Ahamed,
- Siddiqui, M.A., Ahmad, J., Farshori, N.N., Saquib, Q., Jahan, S., Kashyap, M.P., Ahamed, M., Musarrat, J., Al-Khedhairy, A.A., 2013. Rotenone-induced oxidative stress and apoptosis in human liver HepG2 cells. Mol. Cell Biochem. 384, 59–69.
- Simonato, M., Baritussio, A., Ori, C., Vedovelli, L., Rossi, S., Dalla Massara, L., Rizzi, S., Carnielli, V.P., Cogo, P.E., 2011. Disaturated-phosphatidylcholine and surfactant protein-B turnover in human acute lung injury and in control patients. Respir. Res. 12, 36.
- Spragg, R.G., Lewis, J.F., Wurst, W., Häfner, D., Baughman, R.P., Wewers, M.D., Marsh, J.J., 2003. Treatment of acute respiratory distress syndrome with recombinant surfactant protein C surfactant. Am. J. Respir. Crit. Care Med. 167, 1562–1566.
- Ten Brinke, A., Lambert, M.G., van Golde, L.G., Batenburg, J.J., 2002. Palmitoylation and processing of the lipopeptide surfactant protein C. Biochim. Biophys. Acta 1583, 253–265.
- Thakur, G., Sathe, G., Kundu, I., Biswas, B., Gautam, P., Alkahtani, S., Idicula-Thomas, S., Sirdeshmukh, R., Kishore, U., Madan, T., 2021. Membrane interactome of a recombinant fragment of human surfactant protein D reveals GRP78 as a novel binding partner in PC3, a metastatic prostate cancer cell line. Front. Immunol. 11, 600660.
- Thompson, M.W., 2001. Surfactant protein B deficiency: insights into surfactant function through clinical surfactant protein deficiency. Am. J. Med. Sci. 321, 26–32.
- Tokieda, K., Ikegami, M., Wert, S.E., Baatz, J.E., Zou, Y., Whitsett, J.A., 1999. Surfactant protein B corrects oxygen-induced pulmonary dysfunction in heterozygous surfactant protein B-deficient mice. Pediatr. Res. 46, 708–714.
- Tripathi, M.K., Yasir, M., Singh, P., Tayubi, I.A., Gupta, R., Shrivastava, R., 2016. Toxic effect of chemicals dumped in premises of UCIL, Bhopal leading to environmental pollution: An in silico approach. Asian Pac. J. Trop. Dis. 6 (4), 284–290. https://doi.org/10.1016/s2222-1808(15)61032-5.

- Tripathi, M.K., Yasir, M., Gurjar, V.S., et al, 2015. Insights from the molecular docking of hydrolytic products of methyl isocyanate (MIC) to inhibition of human immune proteins. Interdiscip. Sci. Comput. Life Sci. 7, 287–294. https://doi.org/10.1007/ s12539-015-0012-3.
- Tripathi, M.K., Yasir, M., Singh, P., Shrivastava, R., 2020. A comparative study to explore the effect of different compounds in immune proteins of human beings against tuberculosis: an in-silico approach. Curr. Bioinform. 15. https://doi.org/ 10.2174/1574893614666190226153553.
- Trott, O., Olson, A.J., 2010. AutoDock Vina: improving the speed and accuracy of docking with a new scoring function, efficient optimization, and multithreading. J. Comput. Chem. 31, 455–461.
- van de Wetering, J.K., Coenjaerts, F.E., Vaandrager, A.B., van Golde, L.M., Batenburg, J. J., 2004. Aggregation of *Cryptococcus Neoformans* by surfactant protein D is inhibited by its capsular component glucuronoxylomannan. Infect. Immun. 72, 145-153
- Voss, T., Melchers, K., Scheirle, G., Schafer, K.P., 1991. Structural comparison of recombinant pulmonary surfactant protein SP-A derived from two human coding sequences. implications for the chain composition ofnatural human SP-A. Am. J. Respir. Cell Mol. Biol. 4, 88–94.
- Vuk-Pavlovic, Z., Standing, J.E., Crouch, E.C., Limper, A.H., 2001. Carbohydrate recognition domain of surfactant protein D mediates interactions with Pneumocystis carinii glycoprotein A. Am. J. Respir. Cell Mol Biol. 24, 475–484.
- Watson, A., Kronqvist, N., Spalluto, C.M., Griffiths, M., Staples, K.J., Wilkinson, T.,
 Holmskov, U., Sorensen, G.L., Rising, A., Johansson, J., Madsen, J., Clark, H., 2017.
 Novel expression of a functional trimeric fragment of human SP-A with efficacy in neutralisation of RSV. Immunobiology. 222, 111–118.
- Weaver, T.E., Conkright, J.J., 2001. Functions of Surfactant Proteins B and C. Annu Rev Physiol. 63, 555–578.
- Weaver, T.E., Whitsett, J.A., 1991. Function and regulation of expression of pulmonary surfactant-associated proteins. Biochem. J. 273, 249–264.
- White, M., Kingma, P., Tecle, T., Kacak, N., Linders, B., Heuser, J., Crouch, E., Hartshorn, K., 2008. Multimerization of surfactant protein D, but not its collagen domain, is required for antiviral and opsonic activities related to influenza virus. J. Immunol. 181, 7936–7943.
- Wood, D.M., Alsahaf, H., Streete, P., Dargan, P.I., Jones, A.L., 2005. Fatality after deliberate ingestion of the pesticide rotenone: a case report. Crit. Care. 9, R280–R284.



$(\boldsymbol{\psi}, \boldsymbol{\phi})$ -Wardowski contraction pairs and some applications

Ankush Chanda^{1,2} · Hiranmoy Garai^{1,3} · Lakshmi Kanta Dey¹ · Vladimir Rakočević⁴ · Tanusri Senapati⁵

Received: 22 May 2021 / Revised: 25 September 2021 / Accepted: 2 October 2021 © SBMAC - Sociedade Brasileira de Matemática Aplicada e Computacional 2021

Abstract

In this paper, we propose the notion of (ψ, ϕ) -Wardowski contraction pairs and achieve a common fixed point theorem consistent with such kind of contractions in complete metric spaces. One of the main motivations of this article is to define a contractive condition which does not compel the mappings to be continuous at their common fixed points, an interesting question posed by Rhoades (Contemporary Math 72:233–245, 1988). Besides, we provide some applications of our obtained results in certain type of operator equations, fractional differential equation boundary value problems, functional equations arising in dynamic programmings, and a particular type of non-linear quadratic integral equations which are relevant to events arising in physics, economics, engineering, operations research, and many other relevant disciplines.

Keywords Common fixed points \cdot (ψ , ϕ)-Wardowski contraction \cdot Fractional differential equation \cdot Dynamic programming \cdot Quadratic integral equations

Communicated by José Tenreiro.

✓ Vladimir Rakočević vrakoc@sbb.rs

Ankush Chanda ankushchanda 8@gmail.com

Hiranmoy Garai hiran.garai24@gmail.com

Lakshmi Kanta Dey lakshmikdey@yahoo.co.in

Tanusri Senapati senapati.tanusri@gmail.com

Published online: 06 November 2021

- Department of Mathematics, National Institute of Technology, Durgapur, India
- ² Department of Mathematics, Vellore Institute of Technology, Vellore, India
- Department of Science and Humanities, Siliguri Government Polytechnic, Siliguri, India
- Department of Mathematics, Faculty of Sciences and Mathematics, University of Niš, Niš 18000, Serbia
- Department of Mathematics, Gushkara Mahavidyalaya, Gushkara, West Bengal, India



294 Page 10 of 22 A. Chanda et al.

which is impossible. This implies that

$$d(Tu, w) = 0 \Rightarrow Tu = w = Su,$$

and u is a coincidence point of S and T. Therefore, in all cases, u is a coincidence point of S and T.

To prove that u is the unique point of coincidence of S and T, let $v \neq u$ be another point of coincidence. Then, Tu = Su and Tv = Sv. We have d(u, v) = d(Tu, Tv) > 0. Considering Definition 2.5, we have

$$\phi(d(Tu, Tv)) < \psi(\phi(M_{T,S}(u, v))), \tag{2.6}$$

where

$$M_{T,S}(u, v) = \max \left\{ d(Su, Sv), d(Su, Tu), d(Sv, Tv), \frac{1}{2} [d(Su, Tv) + d(Tu, Sv)] \right\}$$

$$= \max \{ d(Su, Sv), 0, 0, \frac{1}{2} [d(Su, Sv) + d(Su, Sv)] \}$$

$$= d(Su, Sv)$$

$$= d(u, v).$$

Now, from (2.6), we obtain

$$\phi(d(u, v)) = \phi(d(Tu, Tv))$$

$$\leq \psi(\phi(d(u, v)))$$

$$< \phi(d(u, v)),$$

and we arrive at a contradiction. Hence, T and S have a coincidence point in \mathcal{X} .

The subsequent example affirms our obtained result.

Example 2.7 Let $\mathcal{X} = \mathbb{R}$ be equipped with the metric d(z, w) = |z - w|. We define two mappings T and S by

$$Tz = \begin{cases} 0, & \text{when } z = 0; \\ z + 1, & \text{when } z \neq 0, \end{cases}$$

and

$$Sz = \begin{cases} 0, & \text{when } z = 0; \\ 3z + 1, & \text{when } z \neq 0. \end{cases}$$

Here, one can easily check that $T(\mathcal{X}) \subseteq S(\mathcal{X})$ and $S(\mathcal{X})$ is complete. Also, we take $\phi(t) = t$ and $\psi(t) = \alpha t$, where $\frac{1}{3} < \alpha < 1$. Now, we have two possible cases as follows:

Case-I: when w = 0, z > 0; then, d(Tz, Tw) = d(Tz, T0) = d(z + 1, 0) = z + 1, $\phi(z + 1) = z + 1$.

We have

$$M_{T,S}(z,0) = \max \left\{ d(Sz, S0), d(Sz, Tz), d(S0, T0), \frac{1}{2} \left[d(Sz, T0) + d(Tz, S0) \right] \right\}$$

$$= \max \left\{ d(3z+1, 0), d(3z+1, z+1), d(0, 0), \frac{1}{2} \left[d(3z+1, 0) + d(z+1, 0) \right] \right\}$$



294 Page 16 of 22 A. Chanda et al.

Now, we deliver the ensuing result concerning the existence and uniqueness of solution to the boundary value problem.

Theorem 4.3 Let us consider the boundary value problem (4.1), (4.2) and assume that any one of the following conditions hold:

(F1) there exists a real number β with $0 \le \beta < 1$, such that

$$|f(\zeta, u(\zeta)) - f(\zeta, v(\zeta))| \le \beta |f(\zeta, u(\zeta))| - \beta \sup_{0 \le \tau \le 1} |u(\tau)|$$

for all real-valued continuous functions $u(\zeta)$, $v(\zeta)$ defined on [0, 1], and $\lambda K_1 \ge 1$; (F2) there exists a real number β with $0 \le \beta < 1$, such that

$$|f(\zeta, u(\zeta)) - f(\zeta, v(\zeta))| \le \beta |u(\zeta) - v(\zeta)|$$

for all real-valued continuous functions $u(\zeta)$, $v(\zeta)$ defined on [0, 1], and $\lambda K_0 \leq 1$.

Then, the problem has a unique solution in C[0, 1].

Proof Let us consider the complete metric space (C[0, 1], d), where d is the sup metric. We define a self-map T on C[0, 1] by

$$(Tu)(\tau) = \lambda \int_0^1 G(\tau, \zeta) f(\zeta, u(\zeta)) d\zeta$$

for all $u \in C[0, 1]$ and $\tau \in [0, 1]$. Then, the fixed point(s) of T is the solution(s) of the boundary value problem (4.1), (4.2). First, we assume that condition (F1) holds. Then, we have

$$\lambda G(\tau,\zeta)|f(\zeta,u(\zeta)) - f(\zeta,v(\zeta))| \le \beta \lambda G(\tau,\zeta)|f(\zeta,u(\zeta))| - \beta \lambda G(\tau,\zeta) \sup_{0 \le \tau \le 1} |u(\tau)|.$$

Hence

$$\int_{0}^{1} \lambda G(\tau, \zeta) |f(\zeta, u(\zeta)) - f(\zeta, v(\zeta))| d\zeta$$

$$\leq \int_{0}^{1} \beta \lambda G(\tau, \zeta) |f(\zeta, u(\zeta))| d\zeta - \int_{0}^{1} \beta \lambda G(\tau, \zeta) \sup_{0 \leq \tau \leq 1} |u(\tau)| d\zeta$$

and

$$\int_{0}^{1} |\lambda G(\tau, \zeta) f(\zeta, u(\zeta)) - \lambda G(\tau, \zeta) f(\zeta, v(\zeta))| d\zeta$$

$$\leq \int_{0}^{1} |\beta \lambda G(\tau, \zeta)| f(\zeta, u(\zeta))| d\zeta$$

$$- \int_{0}^{1} |\beta \lambda K_{1}| \sup_{0 \leq \tau \leq 1} |u(\tau)| d\zeta$$

$$\leq \int_{0}^{1} |\beta \lambda G(\tau, \zeta)| f(\zeta, u(\zeta))| d\zeta - \beta \lambda K_{1}|u(\tau)|$$

$$\leq \int_{0}^{1} |\beta \lambda G(\tau, \zeta)| f(\zeta, u(\zeta))| d\zeta - \beta |u(\tau)|$$

$$\leq \beta \left| \int_{0}^{1} |\lambda G(\tau, \zeta)| f(\zeta, u(\zeta))| d\zeta - u(\tau)| \right|.$$
(4.3)



294 Page 22 of 22 A. Chanda et al.

Cosentino M, Vetro P (2014) Fixed point results for *F*-contractive mappings of Hardy- Rogers-type. Filomat 28(4):715–722

Case KM, Zweifel PF (1967) Linear transport theory. Addison-Wesley, Reading

Cabada A, Wang G (2012) Positive solutions of nonlinear fractional differential equations with integral boundary value conditions. J Math Anal Appl 389(1):403–411

Dehghani R, Ghanbari K (2007) Triple positive solutions for boundary value problem of a nonlinear fractional differential equation. Bull Iran Math Soc 33(2):1–14

Dabiri A, Moghaddam BP, Machado JAT (2018) Optimal variable-order fractional PID controllers for dynamical systems. J Comput Appl Math 339:40–48

Garai H, Dey LK, Cho YJ (2020) On contractive mappings and discontinuity at fixed points. Appl Anal Discrete Math 14(1):33–54

Hu S, Khavanin M, Zhuang W (1989) Integral equations arising in the kinetic theory of gases. Appl Anal 34(3-4):261-266

Jungck G (1976) Commuting mappings and fixed points. Am Math Mon 83(4):261–263

Jesus IS, Machado JAT (2012) Application of integer and fractional models in electrochemical systems. Math Probl Eng 2012:248175

Jleli M, Samet B (2015) A generalized metric space and related fixed point theorems. Fixed Point Theory Appl 2015:61

Jleli M, Samet B (2014) A new generalization of the Banach contraction principle. J Inequal Appl 2014:38

Khantwal D, Gairola UC (2019) An extension of Matkowskiś and Wardowskiś fixed point theorems with applications to functional equations. Aequat Math 93(2):433–443

Karmakar S, Garai H, Dey LK, Chanda A (2021) Existence of solutions to non-linear quadratic integral equations via measure of non-compactness (to appear in Filomat)

Liu X, Chang S, Xiao Y, Zhao L (2016) Some fixed point theorems concerning (ψ , ϕ)- contraction in complete metric spaces. J Nonlinear Sci Appl 9(6):4127–4136

Machado JAT, Babaei A, Moghaddam BP (2016) Highly accurate scheme for the Cauchy problem of the generalized Burgers-Huxley equation. Acta Polytech Hungar 13(6):183–195

Moghaddam BP, Dabiri A, Machado JAT (2019) Application of variable-order fractional calculus in solid mechanics. Appl Eng Life Soc Sci Part A 2019:7

Moghaddam BP, Machado JAT (2017) Time analysis of forced variable-order fractional Van der Pol oscillator. Eur Phys J Spec Top 226(16–18):3803–3810

Mostaghim ZS, Moghaddam BP, Haghgozar HS (2018) Computational technique for simulating variable-order fractional Heston model with application in US stock market. Math Sci (Springer) 12(4):277–283

Malkowsky E, Rakočević V (2019) Advanced functional analysis. CRC Press, Taylor & Francis Group, Boca Raton

Pant RP (1999) Discontinuity and fixed points. J Math Anal Appl 240(1):284–289

Rhoades BE (1977) A comparison of various definitions of contractive mappings. Trans Am Math Soc 226:257–290

Rhoades BE (1988) Contractive definitions and continuity. Contemporary Math 72:233–245

Rus IA, Petruşel A, Petruşel G (2008) Fixed point theory. Cluj University Press, Cluj-Napoca

Sawangsup K, Sintunavarat W, Cho YJ (2020) Fixed point theorems for orthogonal *F*-contraction mappings on *O*-complete metric spaces. J Fixed Point Theory Appl 22(1):10

Wardowski D (2012) Fixed points of new type of contractive mappings in complete metric spaces. Fixed Point Theory Appl 2012:94

Xu X, Jiang D, Yuan C (2009) Multiple positive solutions for the boundary value problem of a nonlinear fractional differential equation. Nonlinear Anal 71(10):4676–4688

Yang X, Baleanu D and Srivastava HM (2021) Advanced analysis of local fractional calculus applied to the Rice theory in fractal fracture mechanics. In: Methods of mathematical modelling and computation for complex systems, pp 105-133. Springer Nature, Switzerland

Publisher's Note Springer Nature remains neutral with regard to jurisdictional claims in published maps and institutional affiliations.



International Journal of Sanskrit Research

Holocli

International Journal of Sanskrit Research

Peer Reviewed Journal, Refereed Journal, Indexed Journal

ISSN: 2394-7519, Impact Factor (RJIF): 5 12

Publication Certificate

This certificate confirms that "समीरणः रायः" has published manuscript unled नियुक्त करणान्त्र श्रीकृष्णः".

Details of Published Article as follow:

Volume :

Issue : 1

Year : 2022

Page Number : 219-223

Certificate No.: 8-1-63 Date: 01-01-2022

Yours Sincerely,

Akhil Gupta Publisher

International Journal of Sanskrit Research

www.anantaajournal.com Tel: +91-9711224068

Akhil Gupta



International Journal of Sanskrit Research

30001

ISSN: 2394-7519 IJSR 2022; 8(1): 219-223 © 2022 IJSR www.anantaajournal.com Received: 24-11-2021 Accepted: 26-12-2021

समीरणः रावः सहकारी अध्यापकः संस्कृतविभागः, गुसकरा महाविद्यालयः पूर्ववर्धमानः, पश्चिमबङ्गः, भारत

मधुसूदनसरस्वतीप्रणीते कृष्णकुतूहलनाटके श्रीकृष्णः

समीरणः रायः

शोधसार

गौडीयवैष्णवसाहित्ये मधुमूदनसरस्वत्या एकं विशिष्टमवदानं वर्तते। प्रख्यातपण्डितो दार्शनिकः परमभक्तः सन्न्यासी श्रीमधुमूदनसरस्वती बांलादेशे फरिदपुरजिलान्तर्गते कोटालिपाडापरगणास्थिते ऊनिशया इति ग्रामे अजायत। ईशवीयः षोडश-सप्तदशशतकः तस्य समयकालः। सर्वतन्त्रपारङ्गमस्य तस्य मातुर्नाम अरुन्धतीदेवी पिता च प्रमोदन-पुरन्दराचार्य-नारायणः। सन्न्यासग्रहणात्पूर्वं तस्य नाम आसीत् कमलनयनः। अद्वैतवेदान्ती मधुमूदनसरस्वती अद्वैतिसिद्धः, अद्वैतरत्नरक्षणम्, भित्तरसायनम् इत्यादीनि ग्रन्थानि रचित्वा वैष्णवसाहित्यं तथा संस्कृतमाहित्यं समृद्धमकरोत्। परं कृष्णकुतूहलिमिति नाटकं तस्य कीर्तिकेतुं वहित। नाटकस्यास्य राधाकृष्णयोरपार्थिवलीलास्वादनेन आह्लादिता भवन्ति सहृदयाः।

कृष्णकुतुहलं सप्ताङ्कविशिष्टमेकं नाटकम्। राधाकृष्णयोः चन्द्रावली-कृष्णयोर्गोपिकासु च कृष्णस्य लीलावर्णनेन भक्तिरसस्य प्रतिपादनमेव नाट्यकारस्य मुख्याशयः। नाटकेऽस्मिन् नायकः श्रीकृष्णः, नायिका श्रीराधाः प्रतिनायिका च श्रीचन्द्रावली। श्रीमद्भागवत्-पद्मपुराणात्मके अस्मिन्नाटके न केवलं कृष्णस्य कैशोर-यौवनविषयकस्य वर्तमानचरितस्य, अपि तु कंसवधरूपस्य भाविचरितस्य वर्णनमस्ति। एवंविधस्य कृष्णकुतूहलनाटकस्य मधुसूदनसरस्वतीचित्रितस्य श्रीकृष्णचरित्रस्य समीक्षात्मकमध्ययनं शोधप्रबन्धेऽस्मिन् विधीयते।

कूटशब्दाः - कृष्णकुतूहलम्, श्रीकृष्णः, मधुसूदनसरस्वती।

प्रस्तावना

गौडीयवैष्णवसाहित्ये मधुसूदनसरस्वत्या एकं विशिष्टमवदानं वर्तते। प्रख्यातपण्डितो दार्शनिकः परमभक्तः सन्न्यासी श्रीमधुसूदनसरस्वती बांलादेशे फरिदपुरजिलान्तर्गते कोटालिपाडापरगणास्थिते ऊनिशया इति ग्रामे अजायत। परन्तु तस्य कर्मभूमिरासीत् मुक्तिनगरी वाराणसी। ईशवीयः षोडश-सप्तदशशतकः तस्य समयकालः। सर्वतन्त्रपारङ्गमस्य तस्य मातुर्नाम अरुन्धतीदेवी पिता च प्रमोदन-पुरन्दराचार्य-नारायणः। सन्न्यासग्रहणात्पूर्वं तस्य नाम आसीत् कमलनयनः। अद्वैतवेदान्ती मधुसूदनसरस्वती अद्वैतिसिद्धः, परमहंसप्रियाख्यागीताव्याख्या, सिद्धान्तविन्दुः, वेदान्तकल्पलिका,

Corresponding Author: समीरणः रावः सहकारी अध्यापकः संस्कृतविभागः, गुसकरा महाविद्यालयः पूर्ववर्धमानः, पश्चिमवङ्गः, भारत न्तरदप्रणीतं गर्भनाटकं दृष्ट्वा प्रीत्वा च नाटकस्य क्रिशीलवानां नाट्यकारनारदस्य च अभीष्टं प्रदत्तवान्। अक्रिष्णानुग्रहे एव गन्धर्वसुदर्शनः शापात् मुक्तिं लब्धवान्। अक्रिष्णः सुदक्षः मल्लयोद्धापि, मल्लयुद्धेनैव चाणूरं हन्ति। सुमधुरसुरसृष्टौ तस्य दक्षता प्रश्नातीता। तस्य मुरलाध्वनेः माहात्म्यं वर्णयन्ति राधासख्यः –

पीयूषं विषयन् विषं च सुधयन् निर्जीवितं जीवयन् सञ्जातः कुलजायशोद्रिकुलिशः कोऽप्येष वंशीस्वनः॥"9

एषा वंशीध्विनः कर्णपथमाध्यमेन हृदयं प्रविष्ट्वा गोपरमणीः आकुलीकरोति, तेऽिप कुलं, मानं, यशं, पितप्रेमानं सर्वं तुच्छं कृत्वा उपस्थिताः जाताः कृष्णसम्मुखे। एतानि सर्वाणि चारित्रिकवैशिष्ट्यानि अतिक्रमं करोति कृष्णस्य प्रेमिकस्वरूपः। द्वितीयाङ्कं वृन्दावनशोभादर्शनावसरे अनङ्गसेना-कमलमाला-चम्पककलिका-कामाङ्कुराप्रमुखाः गोपवालाः प्रति आसक्तः सस्पृहः कृष्णः तेषां नामानाम् अन्वयार्थौ विचारपूर्वकं वर्णयति –

"यत्पत्युपचितलक्ष्मीरथगजलीलातुरङ्गसम्पत्तिः।

तथा च कमलमालायाः अपि वर्णनं कृतं तेन –

"चरणौ कमले कमले च करौ युगलं कुचयोरिप तन्मुकुले। वदनं कमलं नयने कमले सुतनोः कमलान्यखिलैव तनुः॥"

गोपीगणापि कृष्णप्रेमिन उन्मत्ताः। श्रीकृष्णं पतित्वेन प्राप्तुं ते कात्यायणीपूजां कुर्वन्ति। कृष्णदर्शनमपि येषां समीपे परमसौभाग्यं ताः गोपविनताः कृष्णकृपालाभे न विश्वताः। मुरलीध्वन्या आह्वानं कृत्वा रासलीलायां ताः परमानन्दं ददाति, कालेऽस्मिन् वाधास्वरूपं भद्रमुखं गृहे प्रेरणेऽपि श्रीकृष्णः अकुण्ठितः। चन्द्रं तिरस्कर्तुं समर्था यस्याः वदनचन्द्रिका तां चन्द्रावलीं दृष्टा श्रीकृष्णः तां प्रति आकृष्टं भवति अपि च एतावत् पर्यन्तं तस्याः अदर्शनाय आक्षेपयति

"व्यामोहयति भुजङ्गानङ्गीकुरुते महत्तमं ज्योतिः। अतनुविषज्वरहरणी रमणी किमियं महामणिश्रेणी॥"¹¹

श्रीकृष्णदर्शनमात्रे चन्द्रावली अपि मोहिता जाता। अनङ्गसेनादीनां गोपीनामपेक्षया चन्द्रावलीं प्रति श्रीकृष्णस्य प्रेमासीत् समधिकमेव। सः चन्द्रावलीकुञ्जे चन्द्रावल्या सह सहास्यपरिहासं वर्षासुषमां पश्यति। चन्द्रावल्याः कोपप्रशमनाय स्वं दासरूपेण उल्लिखितम्, तस्याः पदाघातं प्रार्थितं तथा निःसङ्कोचेन चन्द्रावलीचरणतले पतितम्। अपि च कन्दर्पहर्पस्वरूपां श्रीराधां दृष्ट्वा तामपि वर्णितं तेन श्रीकृष्णेन –

"कराङ्घिमुखलोचनं नयनरञ्जनं नीरजैर्वपुः प्रकृतिसुन्दरं कनकचम्पकैः कल्पितम्। स्तनद्वयमनुत्तमं स्तवकसम्पदा स्वस्तरोर्धनं कुसुमधन्वनस्तादिह राधिकैवाधिकम्॥^{*12}

कृष्णहृदयः व्याकुलं भवति राधाहृदयसंवादनिमित्ताय। हृदयाद् आरभ्य अपरहृदये यद् समाप्तं भवति तदेव प्रेम। हृदयानन्दप्रदायिन्याः राधिकायाः विरहवशात् श्रीकृष्णः प्राणधारणे अक्षमः। प्रियतमायाः मनोभावं ज्ञात्वा आश्वस्तः जातः सः। क्षणमात्रविरहोऽपि परस्परयोः समीपे असहनीया प्रतिभाता। रासलीलायां श्रीकृष्णः प्राणधिकप्रियां देदाति सर्वाधिकसौभाग्यम्। अतः एकाधिके प्रियायां आसक्तः सन् अपि माधवः एकान्ततः राधायाः, श्रीराधिकायां निवेदितः। राधाकृष्णयोर्मधुरलीला यद्यपि संस्कृतसाहित्ये भारतीयजनमानसे तथापि सुप्रसिद्धा मधुसूदनसरस्वती तस्य अपूर्ववस्तुनिर्माणक्षमाप्रतिभया तामभिनवरूपेणैव उपस्थापितवान्, यः न्यूनमाकर्षयति परमहंसपरिव्राजकाचार्यः सहृदयचित्तम्। सन्न्यासी परमभक्तः सन् अपि स्वनाटके अपार्थिवां कृष्णलीलां ग्रथयित्वा सहृदयहृदये स्फुटयति कृष्णप्रेम। कृष्णकुतूहलनाटके श्रीकृष्णः मूलतः नाट्यकारस्य स्वस्य कवित्वशक्तिना निर्मितः।

ग्रन्थपञ्जी

 कृष्णकुतूहलम् – लेखकः मधुसूदनसरस्वती, सम्पादकः हरिशङ्करओझा, सम्पूर्णानन्दसंस्कृतविश्वविद्यालयः, वाराणसी, प्रथमसंस्करणम्, १९९०।

मधुसूदनसरस्वती. कृष्णकुतूहलम्. प्रथमसंस्करणम्, सम्पूर्णानन्दसंस्कृतविश्वविद्यालयः, वाराणसी, १९९०, ३.३७

मधुसूदनसरस्वती. कृष्णकुतूहलम्. प्रथमसंस्करणम्, सम्पूर्णानन्दसंस्कृतविश्वविद्यालयः, वाराणसी, १९९०, २.११

मधुसूदनसरस्वती. कृष्णकुतूहलम्. प्रथमसंस्करणम्, सम्पूर्णानन्दसंस्कृतविश्वविद्यालयः, वाराणसी, १९९०, २.२५

मधुसूदनसरस्वती. कृष्णकुतूहलम्. प्रथमसंस्करणम्, सम्पूर्णानन्दसंस्कृतविश्वविद्यालयः, वाराणसी, १९९०, २.२८

- उज्ज्वलनीलमणिः लेखकः रूपगोस्वामी, सम्पादकः रामनारायण विद्यारत्न, कलकाता, पुनर्मुद्रणम्, २०१४।
- साहित्यदर्पणम् लेखकः विश्वनायकविराजः, सम्पादक विभलाकान्त मुखोपाध्याय, संस्कृतपुस्तकभाण्डार, कलकाता, २०१३।
- साहित्यदर्पणम् लेखकः विश्वनायकविराजः, सम्पादकः शेषराजशर्मा रेग्मी, कृष्णदास अकादेमी, वाराणसी, दशमसंस्करणम्, २००२।
- रस ओ भाव लेखकः अशोकनाथ शास्त्री, संस्कृतपुस्तकभाण्डार, कलकाता, प्रथम प्रकाश, १४०५ बङ्गाब्द।
- श्रीमद्भागवत्महापुराणम् गीताप्रेस, गोरखपुर, द्वितीयसंस्करणम्, १९९९ सम्बत्।
- 7. पद्मपुराणम्(द्वितीयभागः) सम्पादकः विश्वनाथनारायणः, प्रकाशकः महादेव चिमणाजी आपटे, पुणा, १८९४।
- बांला विश्वकोश लेखकः नगेन्द्रनाथ वसु, कलकाता, १३६५।



Contents lists available at ScienceDirect

Reproductive Biology

journal homepage: www.elsevier.com/locate/repbio



Understanding the cross-talk between mediators of infertility and COVID-19



Prem Rajak^{a,*}, Sumedha Roy^b, Moumita Dutta^c, Sayanti Podder^d, Saurabh Sarkar^e, Abhratanu Ganguly^f, Moutushi Mandi^g, Salma Khatun^h

- ^a Department of Animal Science, Kazi Nazrul University, Asansol, West Bengal, India
- ^b Department of Biomolecular Medicine, Faculty of Medicine and Health Sciences, Ghent University, Belgium
- ^c Department of Environmental and Occupational Health Sciences, University of Washington, Seattle, WA, USA
- d Post Graduate Department of Zoology, Modern College of Arts, Science and Commerce, Ganeshkhind, Pune, Maharashtra, India
- ^e Department of Zoology, Gushkara Mahavidyalaya, Gushkara, Purba Bardhaman, West Bengal, India
- ^f Post Graduate Department of Zoology, A.B.N. Seal College, Cooch Behar, West Bengal, India
- g Toxicology Research Unit, Department of Zoology, The University of Burdwan, Purba Bardhaman, West Bengal, India
- ^h Department of Zoology, Krishna Chandra College, Hetampur, West Bengal, India

ARTICLE INFO

Article history: Received 8 February 2021 Received in revised form 27 August 2021 Accepted 29 August 2021 Available online 1 September 2021

Keywords: COVID-19 Reproductive health Renin Angiotensin System Cytokine storm Oxidative stress

ABSTRACT

COVID-19 is the ongoing health emergency affecting individuals of all ages around the globe. Initially, the infection was reported to affect pulmonary structures. However, recent studies have delineated the impacts of COVID-19 on the reproductive system of both men and women. Hence, the present review aims to shed light on the distribution of SARS-CoV-2 entry factors in various reproductive organs. In addition, impacts of COVID-19 mediators like disrupted renin angiotensin system, oxidative stress, cytokine storm, fever, and the mental stress on reproductive physiology have also been discussed. For the present study, various keywords were used to search literature on PubMed, ScienceDirect, and Google Scholar databases. Articles were screened for relevancy and were studied in detail for qualitative synthesis of the review. Through our literature review, we found a multitude of effects of COVID-19 mediators on reproductive systems. Studies reported expression of receptors like ACE-2, TMPRSS2, and CD147 in the testes, epididymis, prostrate, seminal vesicles, and ovarian follicles. These proteins are known to serve as major SARS-CoV-2 entry factors. The expression of lysosomal cathepsins (CTSB/CTSL) and/ neuropilin-1 (NRP-1) are also evident in the testes, epididymis, seminal vesicles, fallopian tube, cervix, and endometrium. The binding of viral spike protein with ACE-2 was found to alter the reninangiotensin cascade, which could invite additional infertility problems. Furthermore, COVID-19 mediated cytokine storm, oxidative stress, and elevated body temperature could be detrimental to gametogenesis, steroidogenesis, and reproductive cycles in patients. Finally, social isolation, confinement, and job insecurities have fueled mental stress and frustration that might promote glucocorticoidmediated subnormal sperm quality in men and higher risk of miscarriage in women. Hence, the influence of COVID-19 on the alteration of reproductive health and fertility is quite apparent.

© 2021 Society for Biology of Reproduction & the Institute of Animal Reproduction and Food Research of Polish Academy of Sciences in Olsztyn. Published by Elsevier B.V. All rights reserved.

Contents

1.	Introduction	2
2.	Search criteria	3
3.	Reproductive organs expressing entry factors for SARS-CoV-2	3
	COVID-19 and mediators of infertility	
	4.1. COVID-19 and the disruption of the renin angiotensin system	
	4.2. Cytokine storms and reproductive dysfunction	5

E-mail address: prem.rjk@gmail.com (P. Rajak).

Corresponding author.

Box 2. SARS-CoV-2 mediated Cytokine storm.

Infection with SARS-CoV-2 causes a cytokine storm that can lead to organ damage. The S1 subunit of the viral spike protein interacts with TLR7/8 to recruit downstream adaptors (MyD88, IRAK 4/1, and TRAF6). TRAF6 with dimeric ubiquitin conjugating enzyme complex (Ubc13-Uev1A) activates TAK1/TAB1/2 and IKK α /IKK β . IKK α /IKK β phosphorylates Ik β to promote the nuclear translocation of NF-k β involved in the transcription of various proinflammatory cytokines responsible for the cytokine storm. Endosomal dsRNAs through TLR3/4 are also implicated in the direct activation of NF-k β through the recruitment of adaptor proteins namely TRIF, TRAF6, and RIP1. PAMPs and damage associated molecular patterns (DAMPs) also interact with NLRP3 to assemble procaspases-1 and ASC (apoptosis-associated speck-like protein containing CARD) into a multimeric component i.e. inflammasome. Activated caspase-1 cleaves proIL1 β and proIL18 to generate the active version of proinflammatory cytokines. In addition, caspase-1 cleaves Gasdermin-D at Asp276 to separate N- and C-terminus domains. Active N-termini create pores in lipid bilayer to elicit pyroptosis and subsequent organ damage. Intense inflammation invites epididymal and testicular immunopathologies in men whereas impairs ovulation and endometrial receptivity in females.

Aberrant expression of IL10 in decidual T-lymphocytes is evident in women with recurrent miscarriage [71]. Dysregulation of inflammatory mediators are known to promote endometriosis-associated reproductive failure [72]. Cyclooxygenase 2 (COX2) production is enhanced by cytokines, and inhibitors of COX2 are implicated in treatment of dysmenorrhoea and heavy menstrual blood loss [73]. This indicates the possible contribution of COX2 to female infertility. Moreover, COX2 has links with endometrial carcinomas [74]. Finally, synthesis of Prostaglandin E2 (PGE2) is triggered by proinflammatory cytokines [75]. Dysregulated PGE2 is responsible for menorrhagic endometrium and excessive menstrual bleeding in women [76,77].

Therefore, the above suggested that cytokine storms caused by COVID-19 could be detrimental to the reproductive organs and reproductive physiology of both men and women.

4.3. Oxidative stress and disturbed reproductive health

Oxidative stress (OS) is a physiological condition in which the redox equilibrium is disrupted as a result of excessive reactive oxygen species (ROS) production at the subcellular level. SARS-CoV-2 mediated disruption of the RAS can lead to accumulation of ANG-II in blood plasma, and then promote ROS production via the NADPH oxidase (NOX)-protein kinase C (PKC) dependent pathway (Box 3) [78]. Hypoxia is a common symptom of COVID-19 and it acts as a stimulant for ROS generation [79]. Meta-analysis of 1210 COVID-19 cases has revealed reduced hemoglobin levels (5.9 g/L-7.1 g/L) [80] which might be related to anemic hypoxia and cellular ROS production in patients.

The nuclear factor erythroid 2-related factor 2 (Nrf2) is a transcription factor that maintains redox balance in a living system. Respiratory viruses can abrogate the Nrf pathway to impose OS [81]. Moreover, proinflammatory cytokines can increase ROS production [82], putting redox-equilibrium in

jeopardy. Excessive production of ROS and disturbed antioxidant defense machinery have been found to be evident during coronavirus infection [83]. Some researchers have argued that coronavirus induced lung injury is triggered by OS and NF-kB signaling in patients [84].

Excessive ROS and subsequent OS in male gonads can impair genesis, motility, and fertilization capacity of mature sperms. Surprisingly, a Canadian research group has discovered substantial ROS generation in 40 % of the semen collected from infertile men [85]. Related to this, the cell membranes of spermatozoa are rich in polyunsaturated fatty acids (PUFAs) that are extremely vulnerable to ROS-induced lipid peroxidation (LPO). LPO promotes the disruption of membrane fluidity and the rapid loss of ATP from spermatozoa, leading to axonal damage, midpiece defects, and reduced sperm motility and viability [86]. Excessive ROS is also positively correlated with varicocele in men [87], which is a leading cause of male infertility.

Other effects of ROS and OS on male gonads have also been observed. For example genetic materials of spermatozoa are highly vulnerable to ROS-induced base modification and degradation [88]. Single or double stranded DNA breaks in gametes can lower the reproductive potential of fertile men. Moreover, infertile men with greater ROS levels tend to have more apoptotic spermatozoa than control individuals [89]. Massive ROS also impairs sperm motility, morphology, and ability to penetrate oocytes [90], and Sertoli cells injured by ROS lead to decreased sperm count and motility [91]. Additionally, Steroidogenesis is sensitive to redox dyshomeostasis and increases in the activities of COX2 and MAPK [92], and chemicals inducing ROS production impede testosterone synthesis in Leydig cells [93,94]. Finally, OS promotes long-term changes in epididymis and maturing spermatozoa resulting in declined sperm quality [95].

Optimum levels of ROS are implicated in the proper maintenance of female reproductive health. However, recent studies have

Box 3. NOX and Nrf cascades linked to Oxidative Stress.

The interaction between ANG-II and AT₁R triggers PKC and Src kinase mediated signaling pathways. PKC activates NOX, which is involved in ROS production. NOX is a multimeric protein composed of two membrane subunits (gp91-phox, p22-phox), three cytosolic subunits (p47-phox, p67-phox, p40-phox), and one G-protein Rac. Glycoprotein (gp)91-phox is NOX-2 specific and its homologs (DUOX1 and DUOX2) are detected in NOX-1, 3, 4, and 5. PKC phosphorylates p47-phox to facilitate its binding with the p67-phox/p40-phox complex. A trimeric complex is thus formed that translocates to the cell membrane and interacts with p22-phox. Src kinase activates Rac which independently move to the membrane and forms the active NOX complex. NOX then oxidizes molecular Oxygen into ROS. Nrf2 is a transcription factor, playing crucial role in redox-homeostasis. The activity of Nrf2 is regulated by Keap1 (Kelch-like ECH-associated protein-1) via cullin-3 dependent proteosomal degradation. Several kinases (PKC, PI3K/Akt, GSK-3β, JNK) phosphorylate Nrf2 and block its degradation. Phosphorylated Nrf2 then translocates into the nucleus and forms a heterodimer with Maf (masculoaponeurotic-fibrosarcoma) to bind antioxidant response elements (AREs) on nucleus DNA. AREs are implicated in the synthesis of endogenous antioxidants that alleviate OS. Respiratory viral infections can inhibit Nrf2 signaling and therefore promote ROS production and subsequent OS in host.

- [111] Kulibin AY, Malolina EA. Sertoli cells cultured under high-temperature and hypoxic conditions. Cell Tiss Biol 2014;8:97-106.
- Wang JZ, Sui HS, Miao DQ, Liu N, Zhou P, Ge L, et al. Effects of heat stress during in vitro maturation on cytoplasmic versus nuclear components of mouse oocytes. Reproduction 2009;137:181–9.
- Sirotkin AV, Kacaniova M. The effect of high temperature on swine ovarian function in vitro. Vet Med 2010;55:377-82.
- [114] Bridges PJ, Brusie MA, Fortune JE. Elevated temperature (heat stress) in vitro reduces androstenedione and estradiol and increases progesterone secretion by follicular cells from bovine dominant follicles. Domest Anim Endocrinol 2005:29:508-22.
- [115] Hafez ESE. Effects of high temperature on reproduction. Int J Biometeorol 1964;7:223-30.
- [116] Wise ME, Armstrong DV, Huber JT, Hunter R, Wiersma F. Hormonal alterations in the lactating dairy cow in response to thermal stress. J Dairy Sci 1988;71:2480-5.
- Shimizu T, Ohshima I, Ozawa M, Takahashi S, Tajima A, Shiota M, et al. Heat stress diminishes gonadotropin receptor expression and enhances susceptibility to apoptosis of rat granulosa cells. Reproduction 2005;129:463-72.
- [118] Roth Z, Aroyo A, Yavin S, Arav A. The antioxidant epigallocatechin gallate (EGCG) moderates the deleterious effects of maternal hyperthermia on follicle-enclosed oocytes in mice. Theriogenology 2008;70:887–97.
- [119] Xiang YT, Yang Y, Li W, Zhang L, Zhang Q, Cheung T, et al. Timely mental health care for the 2019 novel coronavirus outbreak is urgently needed. Lancet Psychiatry 2020;7:228-9.
- [120] Serafini G, Parmigiani B, Amerio A, Aguglia A, Sher L, Amore M. The psychological impact of COVID-19 on the mental health in the general population. QJM 2020;113:531-7.
- Cacioppo JT, Berntson GG, Malarkey WB, Kiecolt-Glaser JK, Sheridan JF. Poehlmann KM, et al. Autonomic, neuroendocrine, and immune responses to psychological stress: the reactivity hypothesis. Ann N Y Acad Sci 1998:840:664-73.
- [122] Xiao YC, Huang YD, Hardy DO, Li XK, Ge RS. Glucocorticoid suppresses
- steroidogenesis in rat progenitor Leydig cells. J Androl 2010;31:365–71. [123] Kotitschke A, Sadie-Van Gijsen H, Avenant C, Fernandes S, Hapgood JP. Genomic and nongenomic cross talk between the gonadotropin-releasing hormone receptor and glucocorticoid receptor signaling pathways. Mol Endocrinol 2009;23:1726-45.
- [124] Smith LB, Walker WH. The regulation of spermatogenesis by androgens. Semin Cell Dev Biol 2014;30:2-13.
- [125] Jurewicz J, Hanke W, Sobala W, Merecz D, Radwan M. The effect of stress on the semen quality [Polish]. Med Pr 2010;61:607-13
- [126] Gollenberg AL, Liu F, Brazil C, Drobnis EZ, Guzick D, Overstreet JW, et al. Semen quality in fertile men in relation to psychosocial stress. Fertil Steril
- [127] Eskiocak S, Gozen AS, Taskiran A, Kilic AS, Eskiocak M, Gulen S. Effect of psychological stress on the L-arginine-nitric oxide pathway and semen quality. Braz J Med Biol Res 2006;39:581–8.
- [128] Althof SE, Needle RB, Psychological factors associated with male sexual dysfunction: screening and treatment for the urologist, Urol Clin North Am
- [129] Genazzani AD, Ricchieri F, Lanzoni C, Strucchi C, Jasonni VM. Diagnostic and therapeutic approach to hypothalamic amenorrhea. Ann N Y Acad Sci 2006:1092:103-13.
- [130] Barsom SH, Mansfield PK, Koch PB, Gierach G, West SG. Association between psychological stress and menstrual cycle characteristics in perimenopausal women. Womens Health Issues 2004;14:235-41.
- [131] Allsworth JE, Zierler S, Lapane KL, Krieger N, Hogan JW, Harlow BL. Longitudinal study of the inception of perimenopause in relation to lifetime history of sexual or physical violence. J Epidemiol Community Health 2004:58:938-43.
- [132] Nepomnaschy PA, Sheiner E, Mastorakos G, Arck PC. Stress, immune function, and women's reproduction. Ann N Y Acad Sci 2007;1113:350–64.
- [133] Pourali L, Vatanchi AM, Hamidi A. A case of Cushing's syndrome in pregnancy. Iran J Med Sci 2017;42:607-10.
- [134] Nepomnaschy PA, Welch KB, McConnell DS, Low BS, Strassmann BI, England BG. Cortisol levels and very early pregnancy loss in humans. Proc Natl Acad Sci U S A. 2006;103:3938-42.
- [135] Klonoff-Cohen H, Chu E, Natarajan L, Sieber W. A prospective study of stress among women undergoing in vitro fertilization or gamete intrafallopian transfer. Fertil Steril 2001;76:675-87.
- [136] Carrell DT, Wilcox AL, Lowy L, Peterson CM, Jones KP, Erickson L, et al. Elevated sperm chromosome aneuploidy and apoptosis in patients with unexplained recurrent pregnancy loss. Obstet Gynecol 2003;101:1229-35.

- [137] Saleh RA, Agarwal A. Oxidative stress and male infertility: from research bench to clinical practice. J Androl 2002;23:737-52.
- [138] Tamura H, Takasaki A, Miwa I, Taniguchi K, Maekawa R, Asada H, et al. Oxidative stress impairs oocyte quality and melatonin protects oocytes from free radical damage and improves fertilization rate. J Pineal Res 2008;44:280-7.
- [139] Harrity C, Shkrobot L, Walsh D, Marron K. ART implantation failure and miscarriage in patients with elevated intracellular cytokine ratios: response to immune support therapy. Fertil Res Pract 2018;4:7.
- [140] Winger EE, Reed JL, Ashoush S, El-Toukhy T, Ahuja S, Taranissi M. Degree of TNF-α/IL-10 cytokine elevation correlates with IVF success rates in women undergoing treatment with Adalimumab (Humira) and IVIG, Am J Reprod Immunol. 2011;65:610-8.
- [141] Inagaki N, Stern C, McBain J, Lopata A, Kornman L, Wilkinson D. Analysis of intra-uterine cytokine concentration and matrix-metalloproteinase activity in women with recurrent failed embryo transfer. Hum Reprod 2003;18:608-
- [142] Nikolaeva MA, Babayan AA, Stepanova EO, Smolnikova VY, Kalinina EA, Fernández N, et al. The relationship of seminal transforming growth factor-β1 and interleukin-18 with reproductive success in women exposed to seminal plasma during IVF/ICSI treatment. J Reprod Immunol 2016;117:45-51.
- [143] Nikolaeva M, Arefieva A, Babayan A, Chagovets V, Kitsilovskaya N, Starodubtseva N, et al. Immunoendocrine markers of stress in seminal
- plasma at IVF/ICSI failure: a preliminary study. Reprod Sci 2021;28:144–58. [144] Cikos S, Rehák P, Czikková S, Veselá J, Koppel J. Expression of adrenergic receptors in mouse preimplantation embryos and ovulated oocytes. Reproduction 2007;133:1139-47.
- [145] Nepomnaschy PA, Welch KB, McConnell DS, Low BS, Strassmann BI, England BG. Cortisol levels and very early pregnancy loss in humans. Proc Natl Acad Sci U S A 2006:103:3938-42.
- [146] An Y, Sun Z, Li L, Zhang Y, Ji H. Relationship between psychological stress and reproductive outcome in women undergoing in vitro fertilization treatment: psychological and neurohormonal assessment. J Assist Reprod Genet 2013;30:35–41.
- [147] Zhou FJ, Cai YN, Dong YZ. Stress increases the risk of pregnancy failure in
- couples undergoing IVF. Stress 2019;22:414–20. [148] Awwad J, Ghazeeri G, Toth T, Hannoun A, Abdallah MA, Farra C. Fever in women may interfere with follicular development during controlled ovarian stimulation. Int J Hyperthermia 2012;28:742-6.
- [149] Sergerie M, Mieusset R, Croute F, Daudin M, Bujan L. High risk of temporary alteration of semen parameters after recent acute febrile illness. Fertil Steril 2007:88: 970.e1-7.
- [150] Surcel M, Surcel M, Zlatescu-Marton C, Micu R, Nemeti GI, Axente DD, et al. The role of high follicular levels of angiotensin ii and vascular endothelial growth factor in anticipating the development of severe ovarian hyperstimulation syndrome in patients with prophylactic cabergoline therapy undergoing an in vitro fertilization procedure. Acta endocrinologica (Bucharest, Romania 2005;2020(16):30-6.
- [151] Gianzo M, Subirán N. Regulation of male fertility by the renin-angiotensin system. Int J Mol Sci 2020;21:7943.
- [152] Lamamri M, Chebbi A, Mamane J, Abbad S, Munuzzolini M, Sarfati F, et al. Priapism in a patient with coronavirus disease 2019 (COVID-19). Am J Emerg Med 2021;39: 251.e5-251.e7.
- Kim J, Thomsen T, Sell N, Goldsmith AJ. Abdominal and testicular pain: an atypical presentation of COVID-19. Am J Emerg Med 2020;38(1542) e1-1542.
- [154] Ma X, Guan C, Chen R, Wang Y, Feng S, Wang R, et al. Pathological and molecular examinations of postmortem testis biopsies reveal SARS-CoV-2 infection in the testis and spermatogenesis damage in COVID-19 patients. Cell Mol Immunol 2021;18(2):487-9.
- [155] Yang M, Chen S, Huang B, Zhong JM, Su H, Chen YJ, et al. Pathological findings in the testes of COVID-19 patients: clinical implications. Eur Urol Focus 2020:6(5):1124-9.
- [156] Alay I, Yildiz S, Kaya C, Yasar KK, Aydin OA, Karaosmanoglu HK, et al. The clinical findings and outcomes of symptomatic pregnant women diagnosed with or suspected of having coronavirus disease 2019 in a tertiary pandemic hospital in Istanbul, Turkey. J Obstet Gynaecol Res 2020, doi:http://dx.doi. org/10.1111/jog.14493.
- [157] Sentilhes L. De Marcillac F. Jouffrieau C. Kuhn P. Thuet V. Hansmann Y. et al. Coronavirus disease 2019 in pregnancy was associated with maternal morbidity and preterm birth. Am J Obstet Gynecol 2020;223: 914.e1-914.e15.
- Jaiswal N, Puri M, Agarwal K, Singh S, Yadav R, Tiwary N, et al. COVID-19 as an independent risk factor for subclinical placental dysfunction. Eur J Obstet Gynecol Reprod Biol 2021;259:7-11.



Contents lists available at ScienceDirect

Ecological Informatics

journal homepage: www.elsevier.com/locate/ecolinf





Ecosystem modelling to understand the trophic dynamics and ecosystem health of a small tropical Indian estuary

Sreekanth Giri Bhavan ^{a,*}, Nabyendu Rakshit ^b, Dhanya Mohan Lal ^c, Baban Ingole ^d, Purva Rivonkar ^a, Gayathri Naik ^e, Trivesh Mayekar ^a, Chakurkar Eakanath Bhanudasrao ^a

- a ICAR-Central Coastal Agricultural Research Institute, Old Goa, Goa 403402, India
- ^b Department of Zoology, Gushkara Mahavidyalaya, Gushkara, Purba Bardhaman 713128, West Bengal, India
- ^c ICAR-Central Institute of Fisheries Education, Mumbai, Maharashtra 400061, India
- ^d ESSO- National Centre for Polar and Ocean Research, Vasco-da-Gama, Goa 403804, India
- ^e Ganpat Parsekar College of Education, Harmal, Goa 403524, India

ARTICLE INFO

Keywords: Ecopath model Eco-exergy Ecosystem health Robustness Terekhol Tropical estuary

ABSTRACT

Estuaries provide enumerable ecosystem services to mankind in terms of provisional, regulating, supporting, recreational and information services. However, the persistent human-environment interactions for these services altered the ecological integrity of estuaries. Although the small estuaries receive little attraction in scientific studies due to their low surface area and regional importance, these ecosystems are more vulnerable to anthropogenic pressures and require urgent attention from the scientific fraternity. The Terekhol Estuary (TRE) is a small tropical estuary situated along Goa, west coast of India, gaining recognition in recent years due to the pollution risk from tourism activities. Moreover, the estuary also behaves as an extension of the marine realm during the dry season. The food web structure and network flow indices of the TRE was assessed to reveal its present ecological status. The Ecopath modelling approach was employed to delineate the ecosystem structure and trophic functioning of the estuary distributed in 22 ecological compartments from 2018 to 2019. The trophic level of the food web ranged from detritus (TL-1) to sharks (TL- 4.53). The ecosystem structure demonstrated a grazing chain (herbivory) based organization over the detritus-based pathway. The proportion of exports to the total flows was 35% for the TRE. The model has a high total system throughput $(12,043.6 \text{ t km}^{-2} \text{ year}^{-1})$, low system omnivory index (0.17) and connectance index (0.21), and a moderate relative ascendency (45.1%). Finn's cycling index (2.17%) indicated very low recycling in the system. All these indicators along with the eco-exergy index (8567.22 g detritus equivalent m^{-2}), specific eco-exergy (38.25) and robustness index (0.11) classified the estuary as be immature, less stable and less organized and is in the initial stages of its development. The ecological indicators analyzed here point towards a medium to a high level of impact in the TRE due to anthropogenic activities. We also highlight the management measures to be implemented in order to restore the ecological quality of the TRE.

1. Introduction

Estuaries are transitional systems that provide ecosystem services in the form of material resources (fish, sand, silt, etc.), tourism, navigation routes, recreation and culture, water quality regulation, and carbon sequestration (Beck et al., 2001). Estuaries function as nursery habitats, migration channels, and reproduction sites for fish and other aquatic organisms (Elliott et al., 2007; Nicolas et al., 2010). They also provide foraging habitats for aquatic species at all levels of the trophic hierarchy

and offer fisheries resources to traditional fisherfolk living on the banks of these ecosystems (Beck et al., 2001; Cabral et al., 2007; Sreekanth et al., 2020a). However, these ecosystems are under stress all over the world because of various anthropogenic pressures such as overfishing, pollution, and habitat destruction (Coates et al., 2007; Diaz and Rosenberg, 2008; Elliott et al., 2007; Lal et al., 2021). The ecological functioning of an estuary is supported by diverse functional groups and their complex trophic interactions with each other, which ultimately reflects the ecosystem integrity (Lal et al., 2021; Lobry et al., 2008;

E-mail address: gbsree@gmail.com (S.G. Bhavan).

^{*} Corresponding author.

Table 2 (continued)

Group name	Value	Reference
P/B	1.4	Estimation from empirical formula,
0.70	year ⁻¹	data from current study
Q/B	7.1 $year^{-1}$	Estimation from empirical formula, data from current study
EE	0.71	Estimation from Ecopath
Diet composition	79	Current study and field sampling
•	samples	
17 Large pelagics		
В	0.03 t	Estimation from empirical formula,
P/B	$ m km^{-2}$ 2.1	data from current study
г/ Б	year ⁻¹	Estimation from empirical formula, data from current study
Q/B	6.9	Estimation from empirical formula,
Ç.	$year^{-1}$	data from current study
EE	0.53	Estimation from Ecopath
Diet	96	Current study and field sampling
10 0 111 11	samples	
18 Small benthic		
carnivores B	0.55 t	Estimation from empirical formula,
2	km ⁻²	data from current study
P/B	3.1	Estimation from empirical formula,
	$year^{-1}$	data from current study
Q/B	16.73	Estimation from empirical formula,
	${ m year}^{-1}$	data from current study
EE	0.91	Estimation from Ecopath
Diet	386	Current study and field sampling
19 Jellyfish	samples	
В	1.13 t	Duan et al. (2009); Sreekanth et al.
2	km^{-2}	(2020a)
P/B	2.70	Duan et al. (2009); Sreekanth et al.
	${ m year}^{-1}$	(2020a)
Q/B	21.4	Duan et al. (2009); Sreekanth et al.
	year ⁻¹	(2020a)
EE	0.49	Duan et al. (2009); Sreekanth et al.
Diet	76	(2020a)
Diet	samples	Current study and field sampling
20 Sharks	samples	
В	0.04 t	Estimation from empirical formula,
	km^{-2}	data from current study
P/B	0.03	Estimation from empirical formula,
	$ m year^{-1}$	data from current study
Q/B	14.22	Estimation from empirical formula,
PP	year ⁻¹	data from current study
EE Diet	0.33 75	Estimation from Ecopath Current study and field sampling
21 Birds	73	Current study and nero sampling
В	0.001 t	Mohamed et al. (2008); Sreekanth et al.
	km^{-2}	(2020a)
P/B	0.04	Mohamed et al. (2008); Sreekanth et al.
	$ m year^{-1}$	(2020a)
Q/B	19.51	Mohamed et al. (2008); Sreekanth et al.
DD.	year ⁻¹	(2020a)
EE Diet	0.00	Estimation from Ecopath
Diet		Etezadifar and Barati (2011); Sivaperuman and Javson (2011)
22 Detritus		orvaperuman and Javson (2011)
B Betritus	200 t	Estimation from empirical formula,
	km^{-2}	data from current study
EE	0.07	Estimation from Ecopath

B: biomass, P/B: production/biomass, Q/B: consumption/biomass, and EE: ecotrophic efficiency.

were averaged over the sampling sites and over the 2 years (2018 and 2019), and biomass was expressed in tonnes per square kilometre.

2.5. Birds

The major species of aquatic birds identified from the estuary were Great Egret (*C. albus*), Western Reef Egret (*E. gularis*), and Little Cormorant (*Phalacrocorax niger*). For birds, B, P/B and Q/B values were collected and modified from those for similar ecosystems (Duan et al.,

2009; Mohamed et al., 2008; Pitcher et al., 2002; Rybarczyk and Elkaïm, 2003; Sreekanth et al., 2020a). The diet composition for these species was collected from secondary sources. The diet and feeding habit data for Great Egret, Little Cormorant, and Western Reef Egret were collected from published literature from the estuarine wetlands of Kerala, India (Sivaperuman and Javson, 2011) and Hara Biosphere Reserve, Persian Gulf (Etezadifar and Barati, 2011). Expert ecological knowledge of ornithologists and enthusiasts was also used in determining the diet composition of birds.

2.6. Zooplankton

Zooplankton density was recorded as the number of individuals per cubic metre of water and was used for arriving at the biomass values based on the average weight of individuals calculated using image analysis (Alcaraz et al., 2003); P/B values were calculated from the empirical formula used by Selleslagh et al. (2012) using the weighted average individual body weight (W) of the subgroups:

$$\frac{P}{B} = 0.6457 \times W^{-0.37} \tag{5}$$

Values of Q/B for zooplankton were collected from published sources (Mohamed et al., 2008; Sreekanth et al., 2020a, 2020b) and modified as required.

2.7. Phytoplankton and benthic producers

The sampling sites for phytoplankton were marked in the estuary map, and we collected the samples during the dry saline phase in 2018 (December and March) and 2019 (December and March). The phytoplankton was sampled from surface waters of the estuary at high tide ± 2 h and the samples were fixed using 1% Lugol's iodine solution. The density was used for calculating the biomass after obtaining the weighted average individual body weight for each subgroup (diatoms, dinoflagellates, and blue-green algae) (Mahlmann et al., 2008; Wang and Seibert, 2017; Wasmund et al., 2017). The biomass of benthic producers and P/B values for phytoplankton and benthic producers were collected from published sources (Mohamed et al., 2008; Sreekanth et al., 2020a) and modified as required.

2.8. Jellyfish

The values of biomass, P/B, and Q/B for jellyfish were collected from secondary sources (Duan et al., 2009; Sreekanth et al., 2020a).

2.9. Heterotrophic and sessile benthos

Heterotrophic and sessile benthos were sampled at high tide $\pm 2~h$ using a Van Veen grab (sampling an area of about 250 cm² to a sediment depth of about 10 cm), preserved in polythene bags, transported to the laboratory, and washed and gently sieved over a 1 mm mesh. All organisms were stained with Rose Bengal and preserved in 5% formaldehyde buffer for subsequent identification and their biomass was recorded. For benthic groups, the P/B values were calculated using the formula P/B = 0.6547 W $^{-0.37}$, where W is the weighted average individual body weight of the benthos components; Q/B values for the benthos component were collected from other similar Ecopath models (Mohamed et al., 2008; Selleslagh et al., 2012; Sreekanth et al., 2020a) and modified as required.

2.10. Detritus

The biomass of detritus was calculated using the empirical equation from the primary production (PPR) data collected from the chlorophyll-*a* method (APHA, 2005) from the sampling sites mentioned in the study area and euphotic depth suggested by Christensen and Pauly (1993):

- ecological network analysis applied in Hooghly-Matla estuarine system, India. Ecol. Indic. 100, 55-68.
- Murugan, S., Joseph, A.P., Khan, S.A., 2012. Ecological niche of Mugil cephalus an Ecopath with Ecosim approach in Vellar estuary (south east coast of India). IJPBS 3 (1), 662–676.
- Nicolas, D., Lobry, J., Lepage, M., Sautour, B., Le Pape, O., Cabral, H., Uriarte, A., Boët, P., 2010. Fish under influence: a macro-ecological analysis of relations between fish species richness and environmental gradients among European tidal estuaries. Estuar. Coast. Shelf Sci. 86 (1), 137–147.
- Odum, E.P., 1969. The strategy of ecosystem development. Science 164, 262–270.
- Odum, E.P., 1971. Fundamentals of Ecology. Philadelphia: Saunders, 574 p.
- Palomares, M.L.D., Pauly, D., 1998. Predicting food consumption of fish populations as functions of mortality, food type, morphometrics, temperature and salinity. Mar. Freshw. Res. 49 (5), 447–453.
- Patricio, J., Ulanowicz, R., Pardal, M.A., Marques, J.C., 2004. Ascendency as an ecological indicator: a case study of estuarine pulse eutrophication. Estuar. Coast. Shelf Sci. 60 (1), 23–35.
- Pauly, D., 1980. On the interrelationships between natural mortality, growth parameters, and mean environmental temperature in 175 fish stocks. ICES J. Mar. Sci. 39 (2), 175–192.
- Pitcher, T., Buchary, E., Trujillo, P., 2002. Spatial simulation of Hong-Kong's marine ecosystem: ecological and economic forecasting of marine protected areas with human-made reefs. In: The Fisheries Center Reports, University of British Columbia, 2204 Main Mall, Vancouver, BC, Canada, 168 p.
- Rakshit, N., Banerjee, A., Mukherjee, J., Chakrabarty, M., Borrett, S.R., Ray, S., 2017.

 Comparative study of food webs from two different time periods of Hooghly Matla estuarine system, India through network analysis. Ecol. Model. 356, 25–37.
- RRC, 2019. River Rejuvenation Action Plan-Terekhol River. Preparation of Action Plan for Rejuvenation of Polluted Stretches of Rivers in Goa, 30 p.
- Rutledge, R.W., Basore, B.L., Mulholland, R.J., 1976. Ecological stability: an information theory viewpoint. J. Theor. Biol. 57 (2), 355–371.
- Rybarczyk, H., Elkaïm, B., 2003. An analysis of the trophic network of a macrotidal estuary: the Seine Estuary (Eastern Channel, Normandy, France). Estuar. Coast. Shelf Sci. 58, 775–791.
- Scharler, U.M., Baird, D., 2005. A comparison of selected ecosystem attributes of three South African estuaries with different freshwater inflow regimes using network analysis. J. Mar. Syst. 56, 283–308.
- Scharler, U.M., Fath, B.D., 2009. Comparing network analysis methodologies for consumer–resource relations at species and ecosystems scales. Ecol. Model. 220 (22), 3210–3218.
- Selleslagh, J., Lobry, J., Amara, R., Brylinski, J.M., Boët, P., 2012. Trophic functioning of coastal ecosystems along an anthropogenic pressure gradient: a French case study

- with emphasis on a small and low impacted estuary. Estuar. Coast. Shelf Sci. 112, 73-85
- Shannon, C.E., Weiner, W., 1963. The Mathematical Theory of Communication. Urban University Illinois Press, 125p.
- Sivaperuman, C., Javson, E.A., 2011. Feeding ecology of four species of wetland birds in the Kole wetlands, Kerala, India. Ann. For. 19 (2), 303–309.
- Sreekanth, G.B., Chakraborty, S.K., Jaiswar, A.K., Zacharia, P.U., Mohamed, K.S., Francour, P., 2020a. Trophic network and food web characteristics in a small tropical monsoonal estuary: a comparison with other estuarine systems. Indian J. Geo.-Mar. Sci. 49 (5), 774–789.
- Sreekanth, G.B., Sri Hari, M., Jaiswar, A.K., Shivkumar, H.B., Manikandan, B., Chakurkar, E.B., 2020b. Fish Composition and Assemblage Structure in 4 Tropical Monsoonal Estuaries from India: A Functional Trophic Guild Approach. https://doi. org/10.1016/j.ecss.2020.106911.
- Ulanowicz, R.E., 2009. The dual nature of ecosystem dynamics. Ecol. Model. 220 (16), 1886–1892.
- Ulanowicz, R.E., Abarca-Arenas, L.G., 1997. An informational synthesis of ecosystem structure and function. Ecol. Model. 95 (1), 1–10.
- Ulanowicz, R.E., Puccia, C.J., 1990. Mixed trophic impacts in ecosystems. Coenoses 7–16.
- Ulanowicz, R.E., Goerner, S.J., Lietaer, B., Gomez, R., 2009. Quantifying sustainability: resilience, efficiency and the return of information theory. Ecol. Complex. 6 (1), 27–36
- Vassallo, P., Fabiano, M., Vezzulli, L., Sandulli, R., Marques, J.C., Jørgensen, S.E., 2006.
 Assessing the health of coastal marine ecosystems: a holistic approach based on sediment micro and meio-benthic measures. Ecol. Indic. 6 (3), 525–542.
- Vivekanandan, E., Srinath, M., Pillai, V.N., Immanuel, S., Kurup, K.N., 2003. Trophic model of the coastal fisheries ecosystem of the southwest coast of India. In: Silvestre, G. (Ed.), Assessment, Management and Future Directions for Coastal Fisheries in Asian Countries, pp. 281–298. World Fish Centre Conference Proceedings, Manila, Philippines.
 Wang, J.K., Seibert, M., 2017. Prospects for commercial production of diatoms.
- Wang, J.K., Seibert, M., 2017. Prospects for commercial production of diatoms Biotechnol. Biofuels 10 (1), 1–13.
- Wasmund, N., Kownacka, J., Göbel, J., Jaanus, A., Johansen, M., Jurgensone, I., Lehtinen, S., Powilleit, M., 2017. The diatom/dinoflagellate index as an indicator of ecosystem changes in the Baltic Sea 1. Principle and handling instruction. Front. Mar. Sci. 4, 22.
- Wasserman, R.J., Noyon, M., Avery, T.S., Froneman, P.W., 2013. Trophic level stability-inducing effects of predaceous early juvenile fish in an estuarine mesocosm study. PLoS One 8 (4), 61019.

Fixed Point Theory, 23(2022), No. 1, 371-384

 $DOI:\,10.24193/fpt\text{-ro}.2022.1.23$

http://www.math.ubbcluj.ro/~nodeacj/sfptcj.html

GENERALIZED QUASI-CONTRACTIONS ON WEAK ORTHOGONAL METRIC SPACES

TANUSRI SENAPATI*, ANKUSH CHANDA** AND VLADIMIR RAKOČEVIĆ***

*Department of Mathematics, Gushkara Mahavidyalaya, West Bengal, India E-mail: senapati.tanusri@gmail.com

**Department of Mathematics, National Institute of Technology Durgapur, India and

Department of Mathematics, Vellore Institute of Technology, Vellore, India E-mail: ankushchanda 8@gmail.com

***Department of Mathematics, Faculty of Sciences and Mathematics, University of Niš, Niš, Serbia E-mail: vrakoc@sbb.rs

Abstract. In this sequel, we introduce and study the concept of the weak orthogonal metric spaces as a generalization of the orthogonal metric spaces. Besides, we define and study the generalized quasi-contractions on such spaces and illustrate several non-trivial examples to endorse our obtained results. Among other things, as corollaries we obtain the main results of some of the pioneering articles existing in the literature. Finally, we answer the open question posed by Gordji et al. [On orthogonal sets and Banach fixed point theorem, Fixed Point Theory, 18(2):569-578, 2017].

Key Words and Phrases: Weak orthogonal relation, orthogonal metric space, orbital O_w -continuity, Banach \perp -contraction, fixed point.

2020 Mathematics Subject Classification: 47H10, 54H25.

1. Introduction and preliminaries

Let (X,d) be any metric space and let T be a self-mapping on X. Then the set $Fix(T) = \{x \in X : Tx = x\}$ is the fixed point set of T. An operator T is said to be a contraction on X if

$$d(Tx, Ty) \le rd(x, y)$$

holds for all $x, y \in X$ and for some $r \in [0, 1)$. The well-known Banach contraction principle [3] states that if T is a contraction on a complete metric space X, then T has only one fixed point.

Over the years, the metric fixed point theory has enthralled many a number of mathematicians in finding new theories, solving many real-life phenomena and therefore, a considerable number of research articles were put in print where the generalized versions of the metric notion are investigated by making alterations to the basic metric axioms. Eventually, there are a handful of metric structures which have come into

Proof. (A) We consider a sequence (x_n) in X such that $x_n = 1 - \frac{1}{n+1}$ for all $n \in \mathbb{N}$. Clearly, this sequence is an O-sequence and converges to 1. For all $n \in \mathbb{N}$, $Tx_n = 2$ and T1 = 1, which implies that T is not an O-continuous mapping. It is easy to check that T is an orbitally O-continuous mapping.

(B) To prove this, we consider the following cases:

Case-I: Let us consider $x \in (0,1)$. Then

$$O_T(x) = \{T^n x : n = 0, 1, 2, \dots\}$$

= $\{x, 2, \frac{1}{3}, 2, \frac{1}{3}, \dots\}$.

Similarly for x > 1,

$$O_T(x) = \left\{ x, \frac{1}{3}, 2, \frac{1}{3}, 2, \dots \right\}.$$

Therefore for all $x \in (0,1) \cup (1,\infty)$, $O_T(x)$ contains two subsequences. However, the subsequence $(y_n) = \{\frac{1}{3}\}$ is the only Cauchy O-sequence which converges in X.

Case-II: For $x = 1, O_T(x) = \{1, 1, 1, ...\}$ contains a constant sequence which is a Cauchy *O*-sequence.

From the above two cases we deduce that (X, \perp, d) is a T-orbitally O-complete metric space. Now we consider a sequence (x_n) in X such that $x_n = \frac{1}{n}$ for all $n \in \mathbb{N}$. Clearly, this sequence is a Cauchy O-sequence, but not convergent in X. Therefore, (X, \perp, d) is not an O-complete metric space.

In the sequel, we extend the above notions in weak orthogonal metric spaces.

Definition 2.16. Let (X, \perp, d) be an O_w -metric space and let T be a self-mapping on X. Then T is said to be orbitally O_w -continuous at $z \in X$ if for every O_w -sequence (y_n) in $O_T(x)$ for any $x \in X$,

$$y_n \to z \Rightarrow Ty_n \to Tz$$
.

Definition 2.17. Let (X, \perp, d) be an O_w -metric space and let T be a self-mapping on X. Then X is said to be T-orbitally O_w -complete if every Cauchy O_w -sequence (y_n) in $O_T(x)$ for any $x \in X$, converges in X.

3. Main results

This section comes up with the definition of generalized quasi-orthogonal contractions in a weak orthogonal metric space and it presents a fixed point result concerning such kind of maps. We also illustrate an example to validate our findings.

Definition 3.1. Let (X, \perp, d) be an O_w -metric space and let T be a self-map on X. Then T is a generalized quasi \perp -contraction if

$$d(Tx, Ty) \le kM(x, y)$$

holds for all orthogonally related elements $x, y \in X$, where, $0 \le k < 1$ and

$$M(x,y) = \max\{d(x,y), d(x,Tx), d(y,Ty), d(x,Ty), d(Tx,y), d(T^2x,x), d(T^2x,Tx), d(T^2x,y), d(T^2x,Ty)\}.$$

Now we discuss one fixed point result related to such kind of contractions.

References

- [1] R.P. Agarwal, E. Karapınar, D. O'Regan, A.F. Roldan-Lopez-de-Hierro, Fixed Point Theory in Metric Type Spaces, Springer, Switzerland, 2016.
- [2] H. Baghani, M.E. Gordji, M. Ramezani, Orthogonal sets: The axiom of choice and proof of a fixed point theorem, J. Fixed Point Theory Appl., 18(2016), no. 3, 465-477.
- [3] S. Banach, Sur les opérations dans les ensembles abstraits et leur application aux équations intégrales, Fund. Math., 3(1922), 133-181.
- [4] V. Berinde, Iterative Approximation of Fixed Points, Springer, Berlin, 2007.
- [5] S.K. Chatterjea, Fixed-point theorems, C.R. Acad. Bulgare Sci., 25(1972), 727-730.
- [6] Lj.B. Ćirić, A generalization of Banach's contraction principle, Proc. Amer. Math. Soc., 45(1974), no. 2, 267-273.
- [7] Lj.B. Ćirić, On some maps with a nonunique fixed point, Publ. Inst. Math., 17(1974), 52-58.
- [8] Lj.B. Ćirić, Some recent results in metrical fixed point theory, University of Belgrade, Beograd, 2003.
- [9] M.E. Gordji, M. Rameani, M. De La Sen, Y.J. Cho, On orthogonal sets and Banach fixed point theorem, Fixed Point Theory, 18(2017), no. 2, 569-578.
- [10] R. Kannan, Some results on fixed points, Bull. Calcutta Math. Soc., 60(1968), 71-76.
- [11] W. Kirk, N. Shahzad, Fixed Point Theory in Distance Spaces, Springer, Switzerland, 2014.
- [12] P. Kumam, N.V. Dung, K. Sitthithakerngkiet, A generalization of Cirić fixed point theorems, Filomat, 29(2015), no. 7, 1549-1556.
- [13] E. Malkowsky, V. Rakočević, Advanced Functional Analysis, CRC Press, Boca Raton, FL, 2019.
- [14] M. Păcurar, I.A. Rus, Some remarks on the notations and terminology in the ordered set theory, Creat. Math. Inform., **27**(2018), no. 2, 191-195.
- [15] D. O'Regan, A. Petruşel, Fixed point theorems for generalized contractions in ordered metric spaces, J. Math. Anal. Appl., 341(2008), no. 2, 1241-1252.
- [16] A. Petruşel, I.A. Rus, Fixed point theory in terms of a metric and of an order relation, Fixed Point Theory, 20(2019), no. 2, 601-622.
- [17] M. Ramezani, Orthogonal metric space and convex contractions, Int. J. Nonlinear Anal. Appl., 6(2015), no. 2, 127-132.
- [18] M. Ramezani, H. Baghani, Contractive gauge functions in strongly orthogonal metric spaces, Int. J. Nonlinear Anal. Appl., 8(2017), no. 2, 23-28.
- [19] B.E. Rhoades, A comparison of various definitions of contractive mappings, Trans. Amer. Math. Soc., 226(1977), 257-290.
- [20] I.A. Rus, Generalized Contractions and Applications, Cluj University Press, Cluj-Napoca, 2001.
- [21] I.A. Rus, A. Petruşel, G. Petruşel, Fixed Point Theory, Cluj University Press, Cluj-Napoca, 2008.
- [22] T. Senapati, L.K. Dey, B. Damjanović, A. Chanda, New fixed point results in orthogonal metric spaces with an application, Kragujevac J. Math., 42(2018), no. 4, 505-516.
- [23] M. Turinici, Fixed point results on abstract ordered sets, Matematiche (Catania), 49(1994), no. 1, 25-34.
- [24] M. Turinici, Contraction maps in ordered metrical structures, In: Mathematics Without Boundaries (P. Pardalos, T. Rassias Eds.), Springer, New York, (2014), 533-575.
- [25] W. Walter, Remarks on a paper by F. Browder about contraction, Nonlinear Anal., 5(1981), no. 1, 21-25.

Received: March 27, 2020; Accepted: November 16, 2020.



A Peer-Reviewed Journal of Arts & Humanities UGC - CARE listed vide Sl. No. 260, Gr. I March - 2022 ★ Vol. XXVI No. I

Chief-Editor

Rtn. Udaya N. Majhi, D. Litt

Board of Editors

Dr. R. Sheela Banu, Sri Gobinda Sahoo. Dr. Chitta R. Bhoi, Dr. Abanikanta Dash Dr. Bikash Chandra Dash

Managing Editor

Ms. Namita Sutar

Design & Layout

Sri Hemanta Kr. Patra. Jajpur Town Print-Tech Offset Press, Bhubaneswar

Cover Art

by Kala Ratn Sonjaye Maurya Mumbai, Maharastra

- Correspondence Address -

H.O: NARANPUR, Post: KODANDAPUR, Via: DEVIDWAR Dist.: JAJPUR, ODISHA, INDIA, PIN Code-755007 e-mail: rockpebbles2007@rediffmail.com / rockpebbles2010@gmail.com

website: www.rockpebblesindia.com

Cell - 9437009135 / 9437449490, WhatsApp-9861012630 / 7978238911

about the Journal

ROCK PEBBLES R.N.I. No: 48173/89

ISSN: 0975-0509, E-ISSN: 2230-8954 UGC-CARE No. 260 (Gr-I)

is published monthly.

Editorial office at - Naranpur, Post: Kodandapur, Via: Devidwar

Dist - JAJPUR, Odisha, India - 755007 e-mail: rockpebbles2007@rediffmail.com

rockpebbles2010@gmail.com website: www.rockpebblesindia.com

Subscription Fees

Annual - Rs. 1000/-Lifetime - Rs. 10,000/-, (12 years) Subscription fees should be deposited through NEFT or online in the following SB Accounts of ROCK PEBBLES:-

Canara Bank, Rambagh Branch, A/c No: 1676101011729, IFSC - CNRB0001676.

Bank of India, JAJPUR Town Branch A/c No. 512010110000396, IFSC - BKID0005120.

Indian Bank, Ankula Branch, A/c No: 6008953666. IFSC - IDIB000A080

Indian Overseas Bank, JAJPUR Town, A/c No: 262901000000067, IFSC - IOBA0002629

We also accept Bank Draft in favour of ROCK PEBBLES payable at State Bank of India, JAJPUR Town Branch, IFSC - SBIN 0000094. We donot accept cheques. Foreign subscribers are requested to remit subscription fees by International Money order to the Managing Editor. We receive research papers prepared as per latest version of MLA guidelines. Deadlines for submission of papers:- for January, February & March issue - 1st January to 10th January. For April, May, June issue - `1st April to 10th April. For July August, Sept issue - 1st July to 10th July. For October, November, December issue - 1st October to 10th October. On principle, we don't publish any writer consecutively. A Literary Journal has no funds of its own. Hence, all contributors are requested to subscribe the Journal for its survival. All rights are reserved by the publisher. Nothing in this publication may be reproduced without permission of the publisher. The pages in Rock Pebbles are forums for the authors, who write without editorial interference. The Editors are grateful for the opportunity to consider unsolicited research papers.

Editor speaks.....

It is high time the focus of the critics and research scholars shifted from urban/ metropolitan to rural/tribal or Adivasi literature. The forces of the urbanisation, print culture and commecialisation have resulted not only in keeping the Adivasi communities marginalised but also have adversely affected their laguages and literary cultures .Tribes in India are still thousand miles away from the mainstream of the society: the urban and metropolitan. However, it should not be pushed to oblivion that the roots of Indian literary tradition lies in the rich oral literature of the tribes/Adivasi/Banavasi. Their verses, in the form of songs or chantings are expressions of their existence and close connection with their soil and the world of nature. The folktales, songs and literature have been orally transmitted from one generation to another and survived for ages in the face of several threats like modernisation and advancement in various fields. Yes, we have achieved materialistic prosperity but on the other hand become aesthetically bankrupt to appreciate the undying beauty of the unwritten literature by making proper study. It is a pity that a large number of folktales of the tribes, in other words their rich literature are already lost due to the very fact that those are in oral forms.

Hence, attempts must be made with concerted efforts at an accelerated pace for collection and conservation of tribal languages and their rich literature that are under serious threats. We may lose an invaluable part of our history and rich literary heritage in case we fail to document the tribal history, literature that are in oral forms.

So, there is an urgent need to create a space for the study of tribal literature within the canonised written texts. Identifying and reading literature in which orality is not dissmissed as casual utterances in different dialects need to be ensured.

'Rock Pebbles' has been constantly trying to publish research works on marginal literature, Adivasi/Banabasi and other socially vulnerable people of the country.

Our heart-felt gratitude to the scholars, literature enthusiasts and well wishers for their unconditional support to make the journal a 'Rock of Gibraltar'.

- Chief Editor

Reverberation of Colonial Laws on Tribes and Forests in <i>Paraja</i>	
Chaitra Nagammanavar & N. H. Kallur	91
A Replica of Tribalism: Bessie Head's <i>The Collector of</i>	
Treasures and Other Botswana Village Tales	
Ujwala Vishwas Mali & Pradnya Vijay Ghorpade	99
Breaking the Linguistic Binaries: Deconstructing Signs,	
Reconstructing Gender in Flora Nwapa's Cassava Song and Rice Song	
Biswajit Mondal	107
Immanence of Boredom: A Study of Philip Larkin's The Whitsun Weddings	
Sanjeeb Kumar Nayak	114
Reflection of Socio-economic and Cultural Life:	
A Study of Tribal Folk Literature of North Odisha	
Bimbadhar Behera	121
Politics of Populism in Different States of India	
Simanchala Pradhan & Priyanka Shukla	134
Indian Democracy: A Case Study in Political Violence and Peace Building	
Saroj Kumar Sarkar	140
Subscription Form	147
Long - Term Subscribers	10

Indian Democracy: A Case Study in Political Violence and Peace Building

Saroj Kumar Sarkar

India is the largest liberal democratic country in the world. For more than seventy four years we have been witnessing the conduct of successful elections, peaceful changes of government at the Centre and in the States, people exercising freedom of expression, movement and religion. India has also been developing and transforming economically and socially. At the same time we, quite often, listen complains about prevalent inequalities, injustice or non-fulfillment of expectations of certain sections of the society. Indian democracy has been suffering so many problems as like as political violence, intolerance, poverty, illiteracy, casteism, communalism and religious fundamentalism, unemployment, corruption, criminalisation of politics. At present time, Indian democracy is passing through various crises and difficulties. Political violence and political murders are rapidly increasing at present times in India. It is dangerous threat to Indian democracy.

Keywords: Democracy, casteism, criminalization, Political murder, competitive politics.

India is the largest democratic country in the world. It is a democratic country which is mentioned in our Constitution . What is Democracy ? Meaning of Democracy long back, former President of the United States of America, Abraham Lincoln said, "Democracy is a government of the people, for the people, and by the people." Today, democracy is defined as a form of government in which the supreme power is vested in the people and exercised by them directly or indirectly through a system of representation usually involving periodic free elections. Democracy has been defined in many ways. Bryce believes that "Democracy really means nothing more or less than the rule of the whole people, expressing their Sovereign will by their votes". In the present age, democracy is just not limited to political democracy. It means more than a mere form of government. In its comprehensive form, democracy means, or ought to mean, (i) a form of government, (ii) a type of state, (iii) a pattern of social system, (iv) a design of economic order, and (v) a way of life and culture.

Political Violence: Political violence is the deliberate use of power and force to achieve political goals.(WHO,2002). Political violence is characterized by both physical and psychological acts aimed at injuring or intimidating populations .₄ Violence has been

Rock Pebbles: ISSN 0975 - 0509 March 2022 / P. 140

political violence in our country. BJP is the political branch of the RSS. The RSS declared cultural Nationalism which mean 'one nation, one state and one culture. BJP and the like minded organisations like Vishaw Hindu Parishad (VHP), Brajrang Dal and Shiv Sena want to spread Hindu nationalism resulting in politicization of Hinduism, and national secularisation. The resultant, political violence is increasing at present times throughout India which creates problem in democratic atmosphere and damages national integrity and peace among the people.

India is a multi-party state. There are many national parties, state level parties, regional parties in India. These are created on the basis of caste, language, region and religion. Different regional parties are involved in competitive vote bank politics. They want to capture political power. In this way they are involved in conflict and create violence.

Political violence is correlated with Political criminalization. In recent years, criminalization of politics in India has become a debatable issue. There have been allegations that there are some elements in politics that do not have faith on democratic values and practices. They indulge in violence and take refuge in other unhealthy, undemocratic methods to win elections. Undoubtedly, this is not a healthy trend in politics and there is an urgent need to apply serious check on such tendencies. Criminalization of politics is the very negation of democratic values and has no place in a democratic set up. Democracy can be strengthened by adopting and promoting democratic values and shunning criminal activities. Recently, the judiciary, while taking a serious note of criminal tendencies in politics, has showed signs of adopting remedial measures to apply a serious check on such elements. The Central government and many State governments have been taking steps to address this issue effectively. This is a matter of great satisfaction and a healthy sign for the successful functioning of democracy in our country. We, as awakened citizens and as voters of the largest democracy in the world, can also contribute by discouraging such persons who have a criminal background, from contesting elections. We find some unfair means like booth capturing, vote ragging, threatening the voter by the party muscleman or goonda in election period. The general voters are failed to vote as per their own choice. It is a very bad culture in our country which is increasing day by day.

Unemployment is also related with political violence. Educated unemployed men join with different political parties with a hope to earn. They take it as a source of income, so we find group conflict in a party which creates violence among them. Party members and cadres want to grip the power which moved the competition and conflict.

Casualties: The victims in these clashes are mostly innocent people like students, teachers, labourers, farmers, agricultural workers and small shopkeepers. Most affected people in West Bengal pre and post poll violence are from *Dalit* community₁₅.

Political violence is implicated in a range of mental health outcomes, including depression and anxiety. It is a great threat to the democratic values and peaceful situation in

Rock Pebbles: ISSN 0975 - 0509 March 2022 / P. 144

Census of Political Murders in West Bengal during CPI-M RULE -1977-1996. Mainstream, Vol. XLVIII, No 34, August 14, 2010.

The Statesman, 20.12.2021

The New Indian Express.08.11.21

Wikipedia – Tabrez Ansari Lynching case.

Freedom House Report 2021, in portion –key Developments in 2020

Freedom House Report 2021, in portion Civil liberties in 2020.

Nimai Pramanik, Bharatiyo Shasanbyabastha O Rajnitir Ruprekha, P.361, Chhaya Prakashanee. 2014

www.opindia dt.15th May 2021, "Most Affacted People in Bengal.......from Scheduled Caste".

Saroj Kumar Sarkar, Assistant Professor in Political Science, Gushkara Mahavidyalaya, Purba Bardhaman, West Bengal.

Rock Pebbles: ISSN 0975 - 0509 March 2022 / P. 146

IJCRT.ORG

ISSN: 2320-2882



INTERNATIONAL JOURNAL OF CREATIVE RESEARCH THOUGHTS (IJCRT)

An International Open Access, Peer-reviewed, Refereed Journal

A CRITICAL STUDY ON THE CORRUPTION IN INDIA AND ITS REMEDIES.

Saroj Kumar Sarkar

Assistant Professor in Political Science

Gushkara Mahavidyalaya, Purba Bardhaman
West Bengal

Abstract: Corruption in India is an issue which affects the economy of central, state and local government agencies in many ways. Corruption is a great problem in India. It is not only Indian problem but also world wide problem. We have found it every countries less or more. India is largest democratic country in the world. It has long history of financial, Political, Administrative corruption. After independence, we have noticed many corruption and Financial scam which were done by political leader or Ministers, and bureaucat in our country. It has spread top to bottom in nation. It is a great challenge to remove from our administration. People are losing their faith on administration, judiciary system, and political leaders. Social morals and values are spoiling day by day. It has so many causes as like as Political patronge, nepotism, greediness, lack of transparency, increasing of unemployment, low wage of government officials, etc. It badly affected our society. Our country has taken so many measure to prevent it but fail to cure this disease at all.

Keywords: Corruption, Political patronge, Greediness, Nepotism, Democratic.

Introduction:

Corruption in public life has been a major concern in India. In 2019, India was ranked 80th of 180 countries defined as corrupt in Transparency International's Corruption Perceptions Index (CPI). India fell to 85 rank in Corruption Perceptions Index in 2021. In fact, corruption is rampant in all walks of life, be it land and property, health, education, commerce and industry, agriculture, transport, police, armed forces, even religious institutions or socalled places of spiritual pursuits. Corruption continues to exist in covert and overt ways at all three levels - political, bureaucratic and corporate sector. One can see the nexus between the politicians, the bureaucrats and the industrialists which has resulted into corruption and corrupt practices. The tentacles of corruption have affected all organs of government, including the judiciary. India is corrupted democracy; corruption is found from top to bottom. Decentralisation of power is a main

are given prominent positions like members of parliament or even higher posts. Instead of being disrespected, they are respected.

- **8. Lack of Public Unity:** The public openly criticizes corruption, but interestingly there is no unity among the public to stop corruption. If a person wants to get his done his work, he gets it done by corruption means if possible and then later criticizes the corrupt official. If the public stands united against corruption so that no one is ready to offer bribes to get their work done, then the corrupt officials will have no other option but to work in a corruption-free manner. During the election, politicians try to lure the people by offering money and other things. If these politicians win and get power, they try to regain 10 to 100 times the amount spent in the process.4
- **9. Lack of transparency in affairs and deals:** Many seat selection processes like in education, contracts for the job, employee income reports (wealth possession), etc., lack transparency.
- 10. Lack of Independent detective agency: Lack of an independent detective agency to investigate with full power and freedom to expose the corrupt individuals. The existing agencies are under the control of either the government or the armies and are not free to work. Hence anyone who commits offense will not be afraid of the investigation as they can escape from it by taking the help of those controlling them.
- 11. Lack of state funding for elections: State funding for polls is the best way to beat corruption. Political parties receive party donations and will not disclose them to the fullest. In doing so, they encourage corruption.

They collect massive amounts from industrialists with a promise to help when in power. The presence of state funding can abolish party donations and minimize corruption.

12. The option of many political parties: In a democracy, anyone can establish a political party. So there are chances for the corruption of many political parties in the country.

If a political party wins, then the party members will desire to expand the party all over the country. To do so, they need enough financial reserves. Once they come into power, they opt for corrupt means to make the wealth needed to expand the party.

13. Lack of enough powers to the judicial system: and other independent organizations. Like the election commission cannot ban a politician from contesting in case they make a mistake or do not comply with the rules during the poll campaign (like distributing money to people etc.). Similarly, the judicial system has low options to punish someone who is found to be

Reference: 1. Corruption in India; Wikipedia.

- 2. https://www.mindcontroversy.com
- 3. Wikipedia
- 4. https://www.mindcontroversy.com
- 5. https://www.mindcontroversy.com
- 6. Wikipedia.
- 7. https://www.abhipedia.abhimanu.com
- 8. https://www.mindcontroversy.com



Dalton Transactions



PERSPECTIVE

View Article Online
View Journal | View Issue



Cite this: *Dalton Trans.*, 2022, **51**, 9950

The impact of MOFs in pH-dependent drug delivery systems: progress in the last decade

Diptiman De and Prithidipa Sahoo 🗅 *

Metal-organic frameworks (MOFs) are porous crystalline materials consisting of one-, two-, or threedimensional networks created by metal ions/clusters and multidentate organic linkers through coordination bonding. MOFs are one of the most favorable candidates for biological applications such as wound dressings, cardiac prosthesis, tissue engineering, bioimaging, and drug delivery and as cancer theranostic systems due to their high surface area and porosity for the high loading of therapeutic agents and facile modification of their physical (e.g., pore size and shape) and chemical properties. Drug delivery involves the administration of drugs using a suitable carrier for achieving treatment without unwanted side effects. In the last few years, several types of MOFs have been synthesized including Zn-based MOFs, MIL series MOFs, and Zr-based MOFs and evaluated for their use in different biomedical fields, especially drug delivery. After Fe, zinc is the second most available element in the body, and hence Zn-based MOFs can be considered enduring platforms for various biomedical uses, especially drug delivery applications. MIL series composites and Zr-based biomaterials are also suggested for several biomedical applications due to their good mechanical properties, biocompatibility, and bioactivity. This review highlights the different types of Zn-based and MIL series MOFs that have been used as suitable pH-responsive drug delivery systems and summarizes the Zr-based MOFs that have been used as suitable pH-responsive or reverse pH-responsive drug delivery systems and also discuss their drug-releasing phenomenon at different pH

Received 31st March 2022, Accepted 6th June 2022 DOI: 10.1039/d2dt00994c rsc.li/dalton

Introduction

Metal-organic frameworks, abbreviated as MOFs, represent a new class of periodic, crystalline, and highly porous (up to 94% space) materials. Generally, MOFs are formed by the linkage of inorganic metal (e.g., transition metal and lanthanide metal) ions/clusters as the node with organic ligands (e.g., carboxylates, phosphonates, imidazolates, and phenolates), which are called linkers, exhibiting high porosity and thermal stability (Fig. 1). Various common ligands are used in the synthesis of MOFs, as presented in Fig. 2. In the past two decades, metal-organic frameworks (MOFs) have been shown to possess conventional properties such as different pore shapes, desirable pore size, large surface areas, and the ability to encapsulate compounds and drugs.² In 1965, the journey of the metal-organic framework started with the synthesis of thermally stable Zn coordination polymers.3 Thereafter, in 1990, the research group of Hoskins and Robson proposed scaffold-like 3D frameworks.4 In 1995, Yaghi and co-workers designed the selective binding and removal of guest molecules

in a microporous MOF composed of 1,3,5-benzenetricarboxylate (BTC) and cobalt cation,⁵ while the same group reported the design and synthesis of MOF-5 in 1999.⁶ MOF-5 contains 1,4-benzenedicarboxylate (BDC) and Zn₄O clusters and shows an exceptionally high Langmuir surface area of 2900 m² g⁻¹. A brief history of metal–organic frameworks is schematically represented in Scheme 1. Presently, researchers are focused on exploring different types of luminescent MOFs for the development of advanced practical applications.⁷ Metal–organicframework (MOF) materials are increasingly gaining interest in various applications such as gas storage and separation,⁸ chemical separation,⁹ catalysis,¹⁰ sensing,¹¹ semiconductors,¹² magnetism,¹³ and bioimaging¹⁴ (Scheme 1). During the past

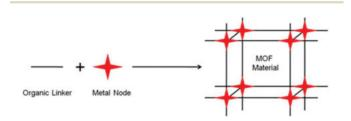


Fig. 1 Basic structure of a metal-organic framework (MOF).

Department of Chemistry, Visva-Bharati University, Santiniketan, 731235 W.B., India. E-mail: prithidipa@hotmail.com

methods, the total specific surface area and pore volume of the Ins-GOx/ZIF-8 hybrid composites were shown to be 1219 m² g⁻¹ and 0.501 cm³ g⁻¹, which were lower than that of pure ZIF-8 (1449 m² g⁻¹ and 0.646 cm³ g⁻¹), respectively. The protein-embedded ZIF-8 appeared to be able to respond to a decrease in surface area and average pore size. The insulin release profile of Ins-GOx/ZIF-8 at different glucose concentrations was studied to analyze the glucose response features of Ins-GOx/ZIF-8. At the hyperglycemic level, a rapid insulin release rate (roughly 420 g mL⁻¹) was found after 4 h. At 24 h, about 84 and 145 g mL⁻¹ of loaded insulin were released at the control and normoglycemic levels, respectively. When a high quantity of glucose was detected, a large amount of glucose entered the pore of the composites and contacted GOx, causing glucose to be oxidized to gluconic acid and H₂O₂. The decrease in pH facilitated the release of insulin stored in ZIF-8 to achieve the goal of lowering the blood glucose level (Fig. 8). The MTT assay on HeLa cells confirmed that the biocomposite had very low cytotoxicity, having good biocompatibility. Consequently, it could be utilised for subcutaneous insulin injections, minimizing the need for frequent glucose monitoring and multiple injections.

Dalton Transactions

Interestingly, Qu and co-workers reported an aAuNCs-MOF as a viable option in cancer therapy due to its unique properties of increased luminescence, negligible cytotoxicity, dramatic pH-dependent luminescence, and the ability to encapsulate hydrophobic drugs.⁵⁸ Zn(NO₃)₂·6H₂O, aAuNCs, and 2-methyl imidazole methanol solution were used to prepare aAuNCs-MOF. Given that the aAuNCs aggregate in methanol with enhanced luminescence and ZIF-8 could be produced in methanol, ZIF-8 was a good choice for encapsulating aAuNCs among the various MOFs. According to this study, aAuNCs-MOF exhibited a rhombic dodecahedron shape, which was consistent with that of pure ZIF-8. Type I isotherms were observed for aAuNCs-MOF with a surface area of around $1674~\text{m}^2~\text{g}^{-1}$ and an average micropore diameter of 0.99 nm. The decrease in the gravimetric Brunauer-Emmett-Teller (BET) surface area of AuNCs-MOF compared to pure ZIF-8

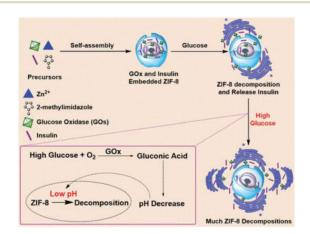


Fig. 8 Representation of glucose-triggered insulin release from the MOF-based nanosystem.

(1745 m² g⁻¹, 1.20 nm) indicated the encapsulation of nonporous AuNCs in MOF. The hydrophobic drug camptothecin (CPT) was chosen as the guest molecule in the controlled release study. The loading efficiency of CPT in aAuNCs-MOF was 9.4%. Given that ZIF-8 was stable in neutral and alkaline aqueous solution but quickly degraded in acid solution, the drug release rate from aAuNCs-MOF was substantially faster at pH 5.0 and pH 6.0 than at pH 7.4. The green fluorescence from fluorescein in CPT became stronger as the incubation time increased from 4 to 24 h, whereas the luminescence of AuNCs became weaker, indicating that the fluorescein molecules and AuNCs were released from aAuNCs-MOF due to the degradation of the MOF in the endo/lysosomes (pH 5-6). Consequently, aAuNCs-MOF could track the release of hydrophobic drugs in real time (Fig. 9). CPT@aAuNCs-MOF had better cytotoxic efficacy than free CPT, indicating that aAuNCs-MOF is a potential platform for delivering medicines to cancer cells. This phenomenon has led to the development of new luminescent drug delivery systems to increase opportunities for biological and medical applications.

Nowadays, motile metal-organic frameworks are used as small-scale robotic platforms for applications such as environmental remediation, targeted medication delivery, and nanosurgery. In 2019, Luis and co-workers showed novel motile RhB@ZIF-8@ABFs that could transport therapeutic payloads to a designated location within a cell culture to demonstrate their targeted drug delivery capabilities in a biologically relevant medium. The group successfully manufactured magnetic helical microstructures coated with a zinc-based MOF, zeolitic imidazole framework-8 (ZIF-8) and assessed their biocompatibility and pH-responsive properties.⁵⁹ They made helical swimmers, commonly known as artificial bacterial flagella (ABF), with 2PP and coated them with nickel, and sub-

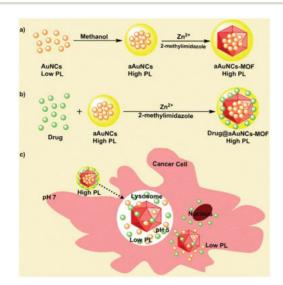


Fig. 9 (a) Representation of encapsulation of aggregated AuNCs in metal—organic framework to enhance their luminescent efficiency. (b) Encapsulation of in aAuNCs-MOF. (c) aAuNCs-MOF served as a tracking agent for the real-time imaging of hydrophobic drug release.

efficiently. In a series of PBS of pH 7.4, 6.5, and 5.5 over 168 h, the cumulative release profiles of Van from MOF-53(Fe)@Van (0.8 mg mL^{-1}) and Fe^{3+} from MOF-53@Van NPs (100 g L^{-1}) were studied. The degradation degree of MOF-53(Fe) in PBS at pH 7.4 was 0.75% and 0.17% at pH 5.5, demonstrating the high stability of the system (Fig. 13). The release amount of Fe³⁺ increased according to the increase in pH value, which indicated that the MOF-53(Fe) NPs were more stable under acidic settings than under neutral conditions. This result was in agreement with the amount of Van released at the various pH levels. With the partial breakdown of MOF-53(Fe), the rate of Van release was enhanced. Specifically, because the MOF-53 (Fe) NPs decomposed partially in neutral conditions, the amount of Van released may have a larger burst effect. IN contrast, the MOF-53(Fe) NPs degraded slower under acidic conditions (pH 5.5) and Van was released more slowly. This finding can aid in the treatment of bacterial infections in acidic environments. The antibacterial activities of Vanloading MOF-53(Fe) were investigated using the spread plate method, and the results revealed that Van-loading MOF-53(Fe) has a long-lasting antibacterial impact and high antibacterial effectiveness without cytotoxicity.

Sadr and co-workers prepared a novel magnetic and pHresponsive porous nanocomposite via the surface grafting of β-cyclodextrin on Fe₃O₄@Silica@MIL-100 (Fe) in 2018.⁶⁵ The fabrication of the Fe₃O₄@Silica@MIL-100 (Fe)/-CD nanocomposite as a magnetic and pH-responsive drug delivery vehicle was described in this research study. Using cephalexin as a drug model, the smart behaviour of the nanocomposite in drug loading and release was thoroughly explored. The TEM images of the Fe₃O₄@Silica NPs revealed that they possessed a diameter of less than 50 nm, making them appropriate for delivery applications. The ability drug Fe₃O₄@Silica@MIL-100 (Fe)/-CD as a pH-responsive drug delivery system was investigated using cephalexin as a drug model. The cephalexin release behaviour was studied using buffer solutions with pH values of 1.2, 5, and 7.4. The adsorbent decomposed at a severe pH of 1.2, resulting in a robust release. At lower pH, the weak π - π interaction between the drug and adsorbent led to a greater burst effect. The stability of the drug/-CD system was higher at physiological pH 7.4

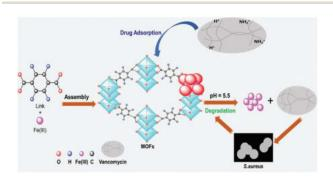


Fig. 13 Representation of MOF-53(Fe) structure and the process of MOF packing drug molecules for killing bacteria.

than at pH 5. They discovered that the release was greater and faster at pH 5 than at pH 7. The adsorbent demonstrated considerable release and approximately 96%, 88%, and 99% of the drug was released in 50 h at pH 5, 7.4, and 1.2, respectively. Astonishingly, at pH 5, 7.4, and1.2 around 69%, 99%, and 55% of the medication was released, respectively in 8 h. It was also determined that the percentage of drug release increased with an increase in temperature. Finally, this research presented an efficient method for producing magnetic and smart sorbents that were inexpensive and performed well in drug delivery systems for a wide range of drugs.

Yang and co-workers developed a new type of porphyriniron metal-organic framework (Fe-MOF) nanocrystals in 2022 as an acid-degradable drug carrier and hydrogen donor by coordinating porphyrin and zero-valence Fe atoms.⁶⁶ The FeCl₃-MOF nanocrystals were prepared by combining FeCl₃ with 5,10,15,20-tetrakis(4-pyridyl)-21H,23H-porphine (TPyP), and then reducing them with sodium borohydride. The chlorine atoms were removed during the reduction, generating homogeneously dispersed zero-valence Fe atoms. Small-angle X-ray scattering (SAXS) suggested their outstanding structural stability, which favored steady drug delivery. Doxorubicin (DOX) was encapsulated in Fe-MOF in this investigation. After loading DOX, the specific surface area and pore volume of Fe-MOF nanocrystals were reduced from 117 m² g⁻¹ and 0.35 cm³ g^{-1} to 103.8 m^2 g^{-1} and 0.25 cm^3 g^{-1} , respectively. The decrease in the pore volume and specific surface area of the Fe-MOF nanocrystals (DOX@Fe-MOF) suggested that DOX was successfully loaded in their pore channels. Because of the microporous nature of Fe-MOF and the hydrogen interactions between the pyridyl groups of Fe-MOF and amino/hydroxyl groups of DOX, the DOX loading capacity of Fe-MOF was measured to be as high as 940 mg g⁻¹. In the acidic PBS environment, the Fe-MOF nanocrystals disassembled rapidly into free ions. Consequently, both hydrogen gas and the loaded medication DOX were produced in an acid-responsive manner. In pH 7.4 PBS, the Fe-MOF nanocrystals appeared to degrade slowly due to the high activity of the single-atom Fe (0). However, it was worth mentioning that Fe-MOF nanocrystals could remain stable for the first hour without observable degradation, hydrogen generation, or drug leakage. Notably, rapid drug release in the acidic environment of the tumor (pH = 6.5) favored tumor cell death, while slow drug release in normal tissues (pH = 7.4) avoided acute drug toxicity to normal cells/tissues and hydrogen gas not only enhanced the anticancer effects of the chemotherapeutic drugs but also reduced their toxic side effects and drug leakage (Fig. 14). The released hydrogen gas from the nanomedicine effectively sensitized the chemotherapy of MCF-7/ADR cells by down-regulating the expression of P-gp and decreasing the ATP levels, resulting in increased ROS-mediated DNA damage, which aided DOX in effectively inhibiting metastasis by immuno-activating M1 macrophages and suppressing MMP-2 expression. The good flexible Fe-MOF platform favored both high anti-MDR and anti-metastasis outcomes and high bio-safety of the

Dalton Transactions the impacts of exposure to numerous substances in their environment, such as moisture, solvents, acids, bases, and aqueous solutions containing coordinating anions. The capacity of MOFs to maintain their structural integrity when exposed to heat, vacuum, or pressure is frequently correlated with their thermal and mechanical stability. Over the last two

decades, significant effort has been devoted the de novo synthesis of novel MOFs with high stability using various strategies, such as preparing high-valent metal-carboxylate or lowvalent metal-azolate MOFs using azole-containing carboxylate linkers, mixed metal ions, and hydrophobic ligands, insertion of building blocks, and framework interpenetration. To improve the stability of existing MOFs, post-synthetic structural processing and composite material engineering have also been applied. Although much progress has been made in this field, there are still many obstacles to be overcome. It is difficult to find a universal technique that can be applied to diverse MOF systems due to the specific requirements of each strategy. In addition, many pre- or post-synthetic alteration procedures vary the pore characteristics of MOFs, which complicates their further applications. Some specific techniques, such as hydrophobic surface treatment may be worth further exploration to solve these concerns. Experiments can also be rationally integrated with computational design to produce new framework materials with great stability and specific features. These investigations can be used to explore the biomedical (e.g., drug delivery and bio-imaging) use of nontoxic MOFs. Nontoxic MOFs can be investigated for application as strong supports for regular bioactive atoms to expand their timeframe of realistic usability and adequacy. Furthermore, MOFs should be assessed for their antibacterial and antifungal activity to examine their clinical and natural applications. Despite numerous outstanding studies, the research on MOF toxicity and biodegradation is still in its infancy. Before using these nanocomposites in the clinical setting, numerous hurdles must be overcome. Firstly, greater effort should be devoted to fabricating adaptable nontoxic or low-toxicity MOFs, which should also be biocompatible to accomplish prolonged blood circulation and ensure that the decomposition products can be digested by the body's metabolic system. To minimize adverse effects, future research should focus on constructing non-toxic MOF carriers using endogenous building blocks or functionalizing MOFs with bioactive molecules. Furthermore, thorough in vitro studies of the stability and degradation mechanisms of MOF-based nanocarriers are required and also systematic in vivo investigations are essential to optimize the performance of MOFs before their clinical applications. To highlight a key point, studying the therapeutic effects of nanocarriers and their effects on normal organs is insufficient. Additional efforts must be made to understand the metabolic mechanisms and pathways of nanocarriers in in vivo systems, and long-term monitoring of the organism is also necessary. Finally, future work should be concentrated on the development of multimodal MOF-based theranostic platforms with various mechanisms to achieve high anticancer

great advancements in developing theranostic MOFs for clinical applications, even though theranostic MOFs are still a challenge nanomedical long-standing in Nevertheless, it is believed that promising advances in MOFs for clinical use will be made in the near future. The fabrication of very stable MOFs is likely to remain a dream, but it would pave the way for their use in a variety of applications. For instance, stable and well-designed multivariate MOFs or MOFbased materials with the characteristics of each portion can provide exceptional performances for certain applications. Moreover, by using stepwise synthetic approaches to control the precise position of customizable functional groups within stable MOFs, their considerable potential or optimal performance for a variety of applications will be understood. The analysis of the mechanism for device engineering and applications is a probable fascinating aim to achieve stable MOFs in the future.

Author contributions

D. D. searched all the articles, interpreted data and prepared the manuscript. P. S. conceptualized the review, wrote and edited the manuscript.

Conflicts of interest

There are no conflicts to declare

Acknowledgements

DD is sincerely thankful to Visva-Bharati, India for giving him the research facilities. DD also acknowledges Jiko Raut for helping him throughout the review work.

References

- 1 (a) C. M. Doherty, D. Buso, A. J. Hill, S. Furukawa, S. Kitagawa and P. Falcaro, Acc. Chem. Res., 2014, 47, 396-405; (b) Z. Han, W. Shi and P. Cheng, Chin. Chem. Lett., 2018, 29, 819-822; (c) X.-L. Liu, Q. Yin, G. Huang and T.-F. Liu, Inorg. Chem. Commun., 2018, 94, 21-26.
- 2 H. Zheng, Y. Zhang and L. Liu, J. Am. Chem. Soc., 2016, 138,
- 3 E. A. Tomic, J. Appl. Polym. Sci., 1965, 9, 3745-3752.
- 4 B. F. Hoskins and R. Robson, J. Am. Chem. Soc., 1990, 112,
- 5 O. M. Yaghi, G. Li and H. Li, Nature, 1995, 378, 703-706.
- 6 H. Li, M. Eddaoudi, M. O'Keeffe and O. M. Yaghi, Nature, 1999, 402, 276-279.
- 7 (a) A. Singh, A. K. Singh, J.-Q. Liu and A. Kumar, Catal. Sci. Technol., 2021, 11, 3946-3989; (b) A. Dutta, Y. Pan, J.-Q. Liu and A. Kumar, Coord. Chem. Rev., 2021, 445, 214074-214109; (c) J.-H. Qin, H. Zhang, P. Sun, Y.-D. Huang,

efficacy and treatment of other disorders. Scientists have made

2022-23

RESEARCH ARTICLE



Exploring the ecosystem health of a tropical Indian estuary using mass-balanced ecosystem model

Sreekanth Giri Bhavan $^1 \cdot$ Baban Ingole $^2 \cdot$ Nabyendu Rakshit $^3 \cdot$ Asha Giriyan $^4 \cdot$ Fraddry D'souza $^4 \cdot$ Shalita Dourado $^4 \cdot$ Trivesh Mayekar $^1 \cdot$ Purva Rivonkar $^1 \cdot$ Renjith VishnuRadhan $^5 \cdot$ Chakurkar Eakanath Bhanudasrao 1

Received: 18 September 2021 / Accepted: 23 June 2022 © The Author(s), under exclusive licence to Springer Nature Switzerland AG 2022

Abstract

Estuaries provide life support to aquatic biota and livelihood support to fishermen and local inhabitants. However, the ecosystem function of estuaries is impaired due to anthropogenic stressors and hence, the assessment of ecosystem health using ecological indicators will deliver the status of stability, maturity, and integrity of an estuary. In this paper, we compiled comprehensive ecological data into an Ecopath model from 2018 to 2019 for a tropical Indian estuary, Mandovi (ME) located along the western coast of India. The functional groups (22) identified in the food web ranged from primary producers (trophic level (TL)=1) to dolphins (TL 4.4). The indices: biomass/total system throughput (0.01), primary production/respiration (11.04), and primary production/ biomass (35.7) showed that the estuary is a developing ecosystem far from maturity. The ME food web is an immature, complex and organized trophic network with a medium rate of recycling (Finn's Cycling Index = 9.75%), high total system throughput (17,132.33 tons km⁻² year⁻¹), low ascendency (19,610 tons km⁻² year⁻¹), high relative ascendency (47.8%), moderate connectance (0.36), and omnivory indices (0.26). The health indices: eco-exergy index (21,471.33 gm detritus equivalent m⁻²) and system robustness (0.153) showed that the ecosystem is immature but resilient to unexpected perturbations in the ecosystem. The ecological indicators were compared with other global estuaries, and the environmental indices were developed for the ME. Based on the ecological indices, the estuarine system is immature, moderately developed, and not well organized in terms of its ecological components. The study also indicates that an ecological approach would be more appropriate and essential in analyzing tropical transitional waters' health and sustainability.

Keywords Eco-exergy · Ecopath model · Ecosystem health · Robustness · Tropical estuary · Trophic organization

- ⊠ Sreekanth Giri Bhavan gbsree@gmail.com
- ¹ ICAR-Central Coastal Agricultural Research Institute, Old Goa, Goa 403402, India
- ESSO-National Centre for Polar and Ocean Research, Vasco-da-Gama, Goa 403804, India
- Department of Zoology, Gushkara Mahavidyalaya, Purba Bardhaman, Gushkara, West Bengal 713128, India
- ⁴ The Energy and Resources Institute (TERI), Southern Regional Centre (SRC), Alto-St. Cruz, Tiswadi, Goa 403 005, India
- Department of Civil Engineering, Indian Institute of Technology Bombay, Powai, Mumbai, Maharashtra 400076, India

Published online: 11 July 2022

Introduction

Estuaries are essential to coastal livelihoods and possess ecological, biological, environmental, cultural, educational, and socio-economic values (Costanza et al. 1997). Estuarine ecosystems, which are transitional, highly productive, and diverse, help aquatic species by assimilating nutrients, diversifying habitats, maintaining biodiversity, and serving as a nursery, a source of food, and a shelter. Estuaries also help in carbon sequestration and flood and storm surge control (Costanza et al. 1997) and support a variety of fisheries of high economic value—making them the most threatened ecosystems on earth (Beck et al. 2001; Selleslagh et al. 2009). The quantification of materials, biomass, or energy flow through various ecological compartments and energy efficiency in the ecosystem's assimilation, transfer, and dissipation offers crucial insights into its structure and functioning (Christensen et al. 2005). Therefore, analyzing



46 Page 10 of 19 S. G. Bhavan et al.

Table 2 Basic parameters of the mass-balanced trophic model for Mandovi estuary (Biomass in t km⁻² year⁻¹)

Groups	Trophic level	Biomass	P/B	Q/B	EE	P/Q	KSI	RTI
Dolphins	4.51	0.005	0.04	13.2	0.06	0	- 0.8	0.2
Birds	4.46	0.004	0.08	20.1	0.09	0	-0.1	0.7
Large pelagics	4.22	0.016	2.1	6.9	0.71	0.3	- 0.9	0.1
Large benthic carnivores	4.11	0.014	4.9	14	0.73	0.35	- 0.5	0.6
Cephalopods	3.85	0.51	3.9	11.5	0.53	0.34	-0.5	0.5
Bentho-pelagics	3.82	0.23	2.9	8.3	0.69	0.35	-0.2	0.8
Piscivores	3.82	0.25	2.3	7.6	0.58	0.3	-0.3	0.6
Medium benthic carnivores	3.79	0.27	3.8	10.6	0.74	0.36	- 0.3	0.7
Rays and skates	3.73	0.002	1.7	7.1	0.73	0.24	-2.4	0
Small benthic carnivores	3.31	0.3	4.1	19.1	0.81	0.21	-0.3	0.9
Crabs	3.01	0.58	7.2	23.3	0.62	0.31	-0.5	0.7
Jellyfish	2.96	1.22	4.86	21.4	0.41	0.23	- 0.6	0.3
Shrimps	2.71	1.34	6.8	20.6	0.79	0.33	-0.3	0.7
Benthic omnivores	2.65	7.1	3.2	12.5	0.53	0.26	-0.4	0.8
Clupeids and anchovies	2.44	4.1	7.3	22.4	0.85	0.33	-0.2	0.9
Heterotrophic benthos	2.38	18.6	3.4	12.7	0.63	0.27	-0.4	0.8
Mackerel	2.21	0.41	6.4	19.6	0.46	0.33	-0.8	0.2
Sessile benthos	2.15	18.1	7.3	32.8	0.91	0.22	-0.2	0.7
Zooplankton	2.08	5.1	23.5	83.2	0.88	0.28	-0.3	0.8
Benthic producers	1	103.2	11.2		0.09		-1.2	0.2
Phytoplankton	1	63.7	91.62		0.22		-0.1	0.8
Detritus	1	480			0.09			

P/B production/biomass, Q/B consumption/biomass, EE ecotrophic efficiency, P/Q production/consumption, KSI keystone species index, RTI relative total impact

benthos (0.83), bentho-pelagic (0.82), benthic omnivores (0.82), phytoplankton (0.81), and zooplankton (0.81) had the highest relative total impact (RTI) (Table 2). Considering the MTI and RTI values, these groups, thus, emerged as the keystone groups in the ME, forming the major links in transferring energy from the base trophic levels to the higher levels.

Ecosystem properties and indicators

In the ME, the net primary production (7920 t km⁻² year⁻¹) was high enough to support rich biomass of medium trophic levels such as zooplankton, pelagic fish (clupeids and anchovies), small benthic carnivores, benthic omnivores, and heterotrophic benthos, which indicated a bottom-up control in the food web. Higher net primary production (t km⁻² year⁻¹) is recorded from other tropical estuaries in India—Vellar, 12,300; Hooghly-Matlah, 9160; and Zuari, 10,162 and also from other estuaries around the world: Río de la Plata, 20 810; Sine-Saloum, 11 815; the Seine, 7680 (Rybarczyk and Elkaïm 2003); and Cameroon, 7105. However, the value was low (4959) in Ulhas estuary, India (Lal et al. 2021).

Diversity and biomass of benthos groups are also considered indicators of estuarine health (Sivadas et al. 2011,

2016; Gaonkar et al. 2013; Ingole et al. 2014). The diverse benthic groups (heterotrophic benthos, small benthic carnivores, benthic omnivores), provide food sources for most of the benthic carnivorous groups. Small benthic carnivores and benthic omnivores form the major secondary consumer groups, carrying energy from base groups to top benthic predators (Mohamed et al. 2008; Sreekanth et al. 2020a). Therefore, the benthos compartments provide a significant link between detritus and benthic carnivores or omnivores (Ingole et al. 2014).

Ecosystem maturity and stability

The primary ecosystem statistics of EwE and ENA indices cover all the attributes of the ME ecosystem (Table 3). The total system throughput, ascendency, relative ascendency, and FCI are the indices of an ecosystem related to its degree of maturity (Odum 1971). Total system throughput is the sum of consumption (SC), exports (SE), respiration (SR), and flows to detritus (SFD). For ME, the flows to detritus (46%) and exports (42%) seem to be the significant contributors to the TST—as they were in the Zuari estuary (SFD, 43% and SE, 38%) and indeed in most of the tropical, subtropical, and temperate estuaries. System size seems to



- channel macrotidal estuaries: a comparison with other French estuaries. Estuar Coast Shelf Sci 81(2):149–159
- Selleslagh J, Lobry J, Amara R, Brylinski JM, Boët P (2012) Trophic functioning of coastal ecosystems along an anthropogenic pressure gradient: a French case study with emphasis on a small and low impacted estuary. Estuar Coast Shelf Sci 112:73–85
- Shetye SR (2011) Indian estuaries: dynamics, ecosystems, and threats. Natl Acad Sci Lett 34(7–8):229–237
- Shetye SR, Dileep Kumar M, Shankar D (2007) Mandovi and Zuari estuaries. CSIR-National Institute of Oceanography, Goa, India, p 157
- Shirodkar PV, Deepthi M, Vethamony P, Mesquita AM, Pradhan UK (2012) Tide dependent seasonal changes in water quality and assimilative capacity of anthropogenically influenced Mormugao harbor water. Indian J Geo-Mar Sci 41(4):314–330
- Sivadas S, Ingole BS, Nanajkar M (2011) Temporal variability of macrofauna from a disturbed habitat in Zuari estuary, west coast of India. Environ Monit Assess 173(1):65–78
- Sivadas SK, Nagesh R, Gaonakr UK, Mukherjee I, Ramteke D, Ingole BS, Gupta GVM (2016) Testing the efficiency of temperate benthic biotic indices in assessing the ecological status of a tropical ecosystem. Mar Poll Bull 106:62–76
- Sreekanth GB, Chakraborty SK, Jaiswar AK, Zacharia PU (2018) A inventory on the coastal finfish and shellfish species of Zuari estuary, southwest coast of India. Indian J Geo-Mar Sci 47(5):945–958
- Sreekanth GB, Jaiswar AK, Zacharia PU, Pazhayamadom DG, Chakraborty SK (2019) Effect of environment on spatio-temporal structuring of fish assemblages in a monsoon-influenced tropical estuary. Environ Monitor Assess 191(5):305
- Sreekanth GB, Chakraborty SK, Jaiswar AK, Zacharia PU, Mohamed KS, Francour P (2020a) Trophic network and food web characteristics in a small tropical monsoonal estuary: a comparison with other estuarine systems. Indian J Geo-Mar Sci 49(5):774–789
- Sreekanth GB, Sri Hari M, Jaiswar AK, Shivkumar HB, Manikandan B, Chakurkar EB (2020b) Fish composition and assemblage structure in 4 tropical monsoonal estuaries from India: a functional trophic guild approach. Estuar, Coast Shelf Sci. https://doi.org/10.1016/j.ecss.2020b.106911


- Sreekanth GB, Chakraborty SK, Jaiswar AK, Zacharia PU, Mohamed KS (2021a) Modeling the impacts of fishing regulations on a monsoon-influenced tropical estuary along the west coast of India using Ecosim model. Environ Dev Sustain 23:17745–17763
- Sreekanth GB, Rivonkar P, Mayekar TS, Giriyan A, D'souza F, Dourado S, Ingole B, Chakurkar EB (2021b) Inventory of fisheries resources using participatory research approach in Mandovi estuary in central western coast of India. J Environ Biol 42(5):1257–1263
- Sruthy S, Ramasamy EV (2017) Microplastic pollution in Vembanad Lake, Kerala, India: the first report of microplastics in lake and estuarine sediments in India. Environ Pollut 222:315–322
- Sundar D, Shetye SR (2005) Tides in the Mandovi and Zuari estuaries, Goa, west coast of India. J Earth Syst Sci 114(5):493–503
- Ulanowicz RE, Goerner SJ, Lietaer B, Gomez R (2009) Quantifying sustainability: resilience, efficiency and the return of information theory. Ecol Complex 6(1):27–36
- Ulanowicz RE, Puccia CJ (1990) Mixed trophic impacts in ecosystems. Coenoses 5(1):7–16
- Ulanowicz RE (2012) Growth and development: ecosystems phenomenology, Springer Science and Business Media, December 6, 2012
- Vassallo P, Fabiano M, Vezzulli L, Sandulli R, Marques JC, Jørgensen SE (2006) Assessing the health of coastal marine ecosystems: a holistic approach based on sediment micro and meio-benthic measures. Ecol Ind 6(3):525–542
- Vijith V (2014) Physical oceanography of the Mandovi and Zuari, two monsoonal estuaries in Goa, central west coast of India. Doctoral dissertation in Marine Science, Goa University, p 141
- VishnuRadhan R, Sagayadoss J, Seelan E, Vethamony P, Shirodkar P, Zainudin Z, Shirodkar S (2015) Southwest monsoon influences the water quality and waste assimilative capacity in the Mandovi estuary (Goa state, India). Chem Ecol 31(3):217–234

Publisher's Note Springer Nature remains neutral with regard to jurisdictional claims in published maps and institutional affiliations.



शिक्षण आणि समाज Education and Society

Multidisciplinary Special Issue September 2022 Part - I



Index

1.	Research for Sustainable Growth in Trade, Commerce,
	Industry and Economy - Prof. (Dr.) A. M. Gurav
2.	Implications of CSR Practices on Financial Performance
	of State Bank of India During COVID-19 Pandemic
	- Bhagyashree Borhade, Dr. Prabodhini Wakhare,
	Dr. Archana Mali, Prof. (Dr.) Padmawati Ingole,
	Prof. (Dr.) Shivaji Borhade
3.	Hypothesis Testing of Geographical Characteristics
	Influence on Health Status of the People in
	South Konkan Region - Dr. Ritesh Wangwad
4.	Understanding Content Analysis in Social Research
	Dr. Vitthal Kundalika Sawant
5.	An Assessment of Factors Affecting Marketing
	Management: A Descriptive Analysis - Dr. Arjun Bhagwat
6.	Why India Needs to Urgently Invest in its Intellectual
	Property Rights Ecosystem? - Dr. Asha Khilare,
	Mr. Shantanou Gangakhedkar
7.	Big IPO, Big Crash: A Study of The Largest Wealth
	Destroyers of Selected Paytm and LIC in India's
	Biggest Ipos - Shri. Jagtap A. S., Dr. Bhosale S.M
8.	Assessing Financial Soundness of Automobile Companies
	in India Using Altman's 'Z' Score Model - Kedar Deshmukh 83
9.	An Investigation of Customer Relationship Management
	(CRM) Practices in Indian Banking Sector
	- Prof.Dr. Anita M. Patil-Nikam, Prof.(Dr.) Shivaji Borhade,
	Prof.Dr.Amruta Sane, Miss.Priti Nikam93
10.	Selection of Appropriate Model For Time Series Data
	Analysis in Financial Research
	-Prof.(Dr.)Naushad Mujawar101
11.	Spatial Analysis A New Research Methodology in
	Economics an Application in the Study of Women's
	Empowerment in India - Dr. Papita Dutta
12.	Essentials of Best Research in Commerce and
10	Management - Dr. Mahesh Dilip Auti
13,	Legal Contribution in Business Regulation
	- Dr. Kamble C.N.

14. Development of District Central Co-operative	
Parts in Maharashtra - Dr. R. L. Gaikwad	
14. Development of District Central Co-operative Banks in Maharashtra - Dr. R. L. Gaikwad 15. Operations Management of Shrimp Farming Units in	30. Cust Kproto: Customized Clustering Algorithm for
Konkan Region with Special Reference to Ratnagiri	Dir. Carrier Laborate
- I Challandona Districts - Dr. Sagar R. Pengas	to the Observator of Nilsfall Nilali
Mr. Laxman N. Renapure	31. Research Paper on Relationship among Seleced
16. Women Rights: Status of Rural Women in India	Psychological Variables of Inter-collegiate 258
Women Rights: Status of Rural Women in India Dr. Yogini Chiplunkar, Dr. Shubhada Tambankar Investment Preferences of Rural Investors of Satara	V. L. J.B. Dlaverer - Kishor Vilas Sankpal
17. Investment Preferences of Rural Investors of Satara	32. Awareness of Employee Activism (EA) amongst Indian
District Towards Selected Investment Products 5 m	TT Employees - Dr. Daniel Penkar, Jeevan Kasabe
Palul B. Payar	an D. Boyania Analysis of Quarry Industry
- Rahul B. Pawar	- Miss. B. R. Wagdole 275
of Youth: A Case Study of Satara Maharashtra	34. A Research Study on Farm Accounting Practices of
Dr. Viigy M. Kumbbar	Ginger Growers in Satara City
- Dr. Vijay M. Kumbhar	- Mr. Sanjay Pradipkumar Kamble
Dr. P. C. Salunkha	35. Push Factors of Seasonal Labour Migration from
- Dr. R. S. Salunkhe 20. A Study of Consumer Behaviors & Perception about	Marathwada Region to Western Region of Maharashtra
	- Dr. Nishikant C. Warbhuwan
Fast Food in India - Dr. Gadkar Parmeshwar Sambhaji	36 A Descriptive Research on Need of Cloud Computing
21. Problems of Sugar Cane Cutters with Special Reference	in Education - Ms. Sawant Neeta Ankush
to Ajinkytara Cooperative Sugar Factory Ltd. Satara	37. Research on Impact of Goods and Services Tax on
- Ms. Jadhav Ankita Ashok, Ms. Yadav Rupali Dilip	Fiscal federalism in India - Dr. Harshad L. Jadhav,
22. A Research Study on Longevity of Human Life with	11 Champing Dr Shrikant M Fulsundar 306
Special Reference to Satara District - Mr. A. K. Ghadge 194	38. Population Profile of Beed District: An Analytical Study
20. All Allalysis on Formulation of Research Floblem	(1961 to 2011) - Dr. Sunil A. Gond
- Dr. Suryanarayana Sanyasinaidu Bure	39. A Study of Seeds Use by Farmers in Hilly Area of
24. Research paper on Factors Influencing Stock Selection	Satara District - Dr. Prakash Krishna Tone
Decision: An Empirical Study of Retail Investors in India	40. Quantitative Research Versus Qualitative Research
- Dr Sachin Rajendra Suryawanshi207	- Dr. Sangramsing V. Nalawade
25. A Study of Sources of Finance for Women Entrepreneurs	41. A Study on Recent Trends in Consumer Behavior in
in Maharashtra State	Indian Market - Dr. S. S. Pawar
- Ms. Pawar Sonam Mohan, Ms. Landge Seema Eknath 217	42. Participation of Indian Women in Labour Force
26. A Review of Agrarian Structure in India and Need for	- Dr. Suvarna Ashok Kurkute
New Policy Initiatives - Lt. Dr. Rajshekhar K. Nillolu 223	43. An Analytical Study of Sustainability Indices on Indian
27. An Outline of Value-added Services and Problems	Stock Exchanges and International Stock Exchanges
Encountered by Community Pharmacies	- Miss. Prajakta E. Zaware
- Dr. P. K. Mudalkar, Dr. R. D. Jadhav	44. The Role of The Brand as Intangible Capital in
28. Cashless Transactions Benefits and Problems	Achieving Sustainable Development
- Dr. Rekha A. Kadhane, Prashant S. Ugale234	- Maher Kareem Mohammed
29. A Study on Marketing of Onion with Special Reference	45. A Research on Problems in Revenue Collection of
to Western Maharashtra - Dr. T. D. Mahanwar240	Grampanchayat, Dhumalwadi - Miss. Komal Vikas Mane 361
The first of the f	46. A study on performance and prospect of Agricultural
	Produce Market Committees of Satara District
	- Mr. Maruti Sambhaji Wagh
Education and Society 6 Special Issue	Education and Casilata
UGC Care Listed Periodical	Special Issue

UGC Care Listed Periodical

	Women Empowerment and Pradhan Mantri
47.	T Dhan Voigna - Dr. Dharat V. Tutti, Miller L. Mohie
	Dr. S. R. Supnesar An Analysis of Socio-economic Problems of Scheduled 373
48.	Tribes in Maharashtra - Mr. Sunil Rajaram Thokle,
	Dr. Gorkshnath Kacharu Sanap
49 .	A Case Study of Export Indiana - Miss Mulani B
	A Case Study on Export Management with Reference to Cooper Corporation Pvt. Ltd. Satara - Miss Mulani R. B. Research on Low-Code No-Code (LCNC) Oracle APEX 388
50 .	Testarch on Don A. T formation of Uncoming Wave and A.
	Platform: A Transformation of Upcoming Wave on Mobile
	Applications Development - Ms. Varsharani S. Ghadage 397
51.	
	A Special reference to Koregaon Taluka in Satara District
	- Asst. Prof. Ghone Punam Ramchandra
52.	Marketing Problems of Small and Medium Enterprises
	in Chincholi and Akkalkot MIDC in 2012 to 2014
	- Dr. Kale Santosh Popat
53.	A Study on Process of Formulating Research Problem
	- Dr. Subhash Shamrao Khot
54.	Role of Mass Media in Business Development and
	Promotion - Dr. Ganesh Jadhav
55.	A Study of Tourism Business in Konkan
	- Dr. Pratap Jagannath Phalphale,
	Mr. Sandesh Shantaram Gavade434
56.	A Research study on Customer Relationship Management
	(CRM) Practices of 5 leading Companies in the Telecom
	Sector with special reference to Students of Satara City
	- Ms. Pai Vandana Narasimha
57.	A Study on Problems and Prospects of Turmeric farmers
	in Wai Block, Satara - Shri. Shubham Ramchandra Babar 447
58.	A Study of Consumer Protection Act and Their Impact on
	the Marketing Strategies of the Marketing Organizations
	- Mr. Jadhav Sangram Prithwiraj456
59.	A Study of Water Reclamation and Reuse of Wastewater
	in Residential Area - Dr. Mrs. Amruta Ramdas Sane,
	Dr. Mrs. Anita Maruti Patil-Nikam,
	Mr. Tanmay Manikarao Bamane
60.	Sustainable Growth Trends of Indian Economy:
	An Overview - Dr. Bhaskar G. L
61.	Challenges before Indian Co-operative Sugar Factories
	with Special Reference of Maharashtra
	- Dr. B. S. Salunkhe
	CONTRACTOR OF CO

	Research on Marketing Problems of Sweet Potato	10
	Producers in Chandgad Taluka - Dr. Goral S. Dajiba	40.
	Research Paper in Artificial Intelligence Smart Water	
	Bottle under Information Technology	101
	- Prof. Aruna S. Pore	490
	Measuring Financial Literacy of Bank Employees	
	- Dr. Aniket Hanamant Jadhav, Dr. Gauri Bhimrao Patit	49:
	A Study of Challenges of Increasing Urbnization in India	
	- Dr. Rani Somnath Shitole	50.
i.	A Research on Human Attitude Towards Generic and	
	Branded Medicines - Miss. Kadam Komal Bipin,	.2020
	Miss. Nikam Monika Dhananjay	50
7.	Research in Banking and Finance Industry	22727
	- Dr. Pradeep Rajaram Gaikwad	51
3.	A Study of Service Quality Satisfaction of Pradhan Mantri	
	Ian Dhan Yojana Beneficiaries - Mr. Amol L. Mohite,	
	Dr. Bharat V. Patil	52

Spatial Analysis A New Research Methodology in Spatial An Application in the Study of Women's Empowerment in India

Dr. Papita Dutta

Assistant Professor in Economics, Gushkara Mahavidyalaya, Gushkara, Purba Bardhaman, West Bengal, India

hip is Lean ection

has to LS or

O) and

les ate

ald be

Auto

gration

ier can

ich are

ifornia:

les and

casting:

https://

ivariate

https://

gression

sed.

This paper has taken an attempt to conduct a spatial analysis of empowerment This paper has taken using state level spatial data generated from NICLES. This paper has a spatial data generated from NFHS-4 reports, of the Indian women using state level spatial data generated from NFHS-4 reports, to This study computed a women's empowerment index. Abstract of the Indian women of Six indicators found in NFHS -4 reports, and generated from NFHS-4 reports from NFHS-4 reports, and generated from NFHS-4 reports from NFHS-4 r 2015-16 This action mean of six indicators found in NFHS report. These are; considering geometric mean having decision making power in the feature are are; the percentage of women having decision making power in the family, labour the percentage of the women, percentage of women having physical force participation rate, etc., percentage of women having our Leville land, house, etc., percentage of women having our Leville land. force participation. house, etc., percentage of women having own bank account, ascel like land, house, women having own mobile, and percentage of asset like tand, momen having own mobile, and percentage of women using percentage of women having menstrual period. We start with a creation percentage of women using percentage of women using hysicinic method during menstrual period. We start with a spatial exploratory hysicinic using box map give the signal of spatial patterns. hysical ment of the Indian states. Global Moran's I statistic and analysis using the Indian states. Global Moran's I statistic value suggests that empowerment of the Indian states autocorrelation for the variable conficent spatial autocorrelation for the variable conficent spatial autocorrelation. empowerment spatial autocorrelation for the variable state level women's there is significant spatial autocorrelation for the variable state level women's there is significant index across the Indian states. Local Moran'I analysis using Local empowerment index across the Indian states. Local Moran'I analysis using Local empowerment index across the Indian states. empowerment analysis using Local Indicators of Spatial Association (LISA) map suggests the presence of significant Indicators of Spatial clusters in several regions in India in respect of women's empowerment

el. Keywords: LISA cluster map, Moran's I statistic, Spatial Analysis, Women's Empowerment

Introduction

In capability approach, empowering women is an important component of the process of inclusive development. Literally, empowerment means giving power to powerless in a particular situation. In UNDP Human Development Report, 1995, women's empowerment has been defined as the expansion of choices for women and an increase in the women's ability to exercise choices. Empowerment is the power of decision making i.e. autonomy (Jejeebhoy, 1995). Alsop, et al. (2005) state that empowerment is the enhancing an individual's or group's capacity to make choices and transform those choices into desired actions and outcomes.

Existing literature has explored empowerment of women as a multidimensional aspect which has many indicators and socio-economic and demographic determinants. It has some developmental outcomesthrough improving income, child education, health and

cial Issue Periodical

Education and Society

Special Issue 107 UGC Care Listed Periodical

happiness. However, how the empowerment level of women of it actions happiness. However, now use affects the empowerment level of women of it adjacent level of the literature. This study has tried to make the literature. affects the empower mean. This study has tried to meet to the literature. This study has tried to meet to be

In order to assess the impact of women's empowers In order to assess understand the determinants of it quantification of the contract Different studies have been proposed to the contract Different Studies and Diff understand the determinants of the women is important. Different studies have measured women in different ways. Some studies (Sen. 1990) women is important.

empowerment in different ways. Some studies (Sen. 1999) Man 2017) have attempted to the studies (Sen. 1999) Man 2017) have attempted to the studies (Sen. 1999) Man 2017) have attempted to the studies (Sen. 1999) Man 2017) have attempted to the studies (Sen. 1999) Man 2017) have attempted to the studies (Sen. 1999) Man 2017) have attempted to the studies (Sen. 1999) Man 2017) have attempted to the studies (Sen. 1999) Man 2017) have attempted to the studies (Sen. 1999) Man 2017) have attempted to the studies (Sen. 1999) Man 2017) have attempted to the studies (Sen. 1999) Man 2017) have attempted to the studies (Sen. 1999) Man 2017) have attempted to the studies (Sen. 1999) Man 2017) have attempted to the studies (Sen. 1999) Man 2017) have attempted to the studies (Sen. 1999) Man 2017) have attempted to the studies (Sen. 1999) Man 2017) have attempted to the studies (Sen. 1999) Man 2017) have attempted to the studies (Sen. 1999) Man 2017 (Sen. al. 2002, Sridevi, 2005, Dutta, 2017) have attempted to be al. 2002, Sridevi, 2007.

degree of empowerment considering several dimensions of the degree of empowerment definited. degree of empowerment definitely makes and the empowerment. The degree of empowerment definitely makes and the empowerment personal and social welfare which in turn enhances empowering to personal and social wedge between women's empowerment identification of the linkage between women's empowerment development outcomes is the main contribution of the instruce advocacy of women's empowerment. They have recognized women

There are several studies which have explored the determinant women's empowerment. We find that education, income employed level, urbanisation, different government programs like microfina cash transfer programs etc. In this state level cross-section state covariates cannot be considered for analysis and after all this is not on purpose. Against this back drop we have set two objectives as follows

First, this study explore the position of the Indian states in respect of the level of women's empowerment. We thus compute a comprehen index of state level women's empowerment index for each state.

Second, an attempt has been taken to exude the spatial distributes and nature of spatial autocorrelation of women's empowerment among Methodology and data

Women's empowerment Index

State level Women's Empowerment Index (SWEI) for each state has been computed using six state level indicators mentioned by National Family and Health Survey (NFHS) report, 2015-16. These are; the percentage of women having decision making power in the family, labour force participation rate of the women, percentage of women having physical asset like land, house, etc., percentage of women having own bank account, percentage of women having own mobile, and percentage of women using hygienic method during menstrual period. SWEI has been constructed calculating the geometric mean of the selected

Education and Society

Special Issue UGC Care Listed Periodical

veloce the spatial distribution of women's empowerment Analysis Analysis the box map with hinge of 1.5 has been plotted for sation rate based on the state level scale map of India. g characteristics of SWEI has been analysed conducting cal spatial autocorrelation test by using Moran's index study contiguity weight matrix has been computed. Chase, it considers neighbour those that have and including both common boundaries and common the GMI fails to provide a local pattern of association pasters across the spatial units. In order to explore the respect of SWEI we compute the local Moran's Local Indicators of Spatial Association (LISA)

and data for the variables for computing state level women's and urbanization rate have been collected from the Health Survey (NFHS) report-4, 2015-16. We have used the Indian state boundaries from a repository developed A basic shapefile is a non-topological format for storing a regarding the geometric location. Geographic locations in a the represented by points, lines, or polygons. Using the software given care to some merged the excel data file containing state level variables guid to this study collected from NFHS-4 reports.

names and selection the basic information regarding the indicators of Folings and Discussion rea's empowerment and the urbanisation. Table 1 displays that agent (5° per cent in average) of ever married women take part in the support decision making process. In average 40 per cent of women in wester own physical assets like land, house etc. However, there is and variation across the states in respect of physical asset holding by ne women. In an average 54 percentage women of Indian states holds 100k account with lowest disparity among disparities of the indicators swomen's empowerment. More than half of the ever married women the states use their own mobile phone. However, only one fourth of ne women in Indian states participate in workforce with wide disparity mong the states. Therefore, women's workforce participation has low mean and high variance. In respect of this indicators Indian women are ally loss empowered.

Among the ever married women two third of the women in the states the hygienic practices during menstrual periods with a high variation the states. Therefore, values of the indicators of state level women's

109


empowerment except decision making power in household have disparity. In order to address the influence of this disparity in industrial empowerment this study has considered the geometric mean of empowerment this study has indicators as state level women's empowerment index. The description of the state level women's empowerment indicators in the state level women's empowerment indicators. statistics of the state level women's empowerment indicates in average is low (0.44) empowerment of the women of the states in average is low (0.48) to 0.60 (Man). varies widely across the states from 0.35(Bihar) to 0.60 (Manipur). The state of th we have to traverse a long journey for achieving the state of complete the partial failure of the we have to traverse a long, women's empowerment. It also indicates the partial failure of the existing the ex policies and programs for empowering women in Indian states, where the effectiveness of the minimum the effectiveness of the effectiveness of the minimum the effectiveness of the e should, therefore, re-examine the effectiveness of the existing policies should, therefore, re-examine the low mean and moderate. or find out other factors behind the low mean and moderate variance of the spatial discourse. women's empowerment. In literature, the spatial distribution and autocorrelation of women's empowerment in Indian states has not been designed for exploring the states has not been explored yet. This study has been designed for exploring the spatial distribution, autocorrelation of the empowerment of women of a state

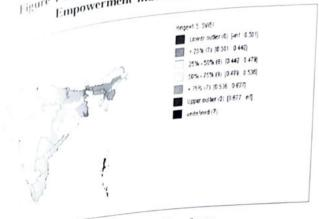
Table 1: Description of the Indicators and Women's Empowerment Index (N=29)

Variable in percentage	Mean	Median Std D		ev CV	
women having household decision making power	87.31	89.1	6.01	6.8	
women who own asset either in terms of land or house	39.83	35.2	14.7	36.	
women holding bank account	54.6	56.6	12.5	22.8	
women having access to mobile	53.07	47.9	15.58	29.3	
workforce participation rate for women	24.97	22.8	8.85	35.4	
women who have hygienic practices during menstrual periods	66.09	67.5	17.55	26.5	
State level Women's Empowerment Inde	x 0.48	0.47	0.06	12.5	
Population residing in Urban area	34.54	32.2	13.31	38.52	

Source: Authors' computation based on secondary data

The box map shows that seven states namely Bihar, Madhya Pradesh, Uttar Pradesh, Rajasthan, West Bengal, Chattisgarh and Assam belong to lower quartile of the distribution of women's empowerment. The box map shows that there is a geographical connection among the states such that state with low level of empowerment is surrounded by a state with low level of empowerment. Thus the spatial exploratory study using box map indicates the possibility of spatial cluster of the states in respect of women's empowerment.

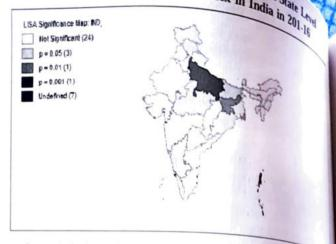




Nurse Authors own interpretation using GeoDa software The exploratory spatial analysis using box map displays the presence The exploration of the spatial cluster in respect of women's empowerment. In order to of spatial clusters for state level computed global Management we have computed global Management we have computed global Management. examine the states are the spatial data of women's empowerment. If with the spatial data of women's empowerment. The results of heglobal autocorrelation analysis, the GMI is found 0.382 with pseudo the global autocottenat spatial clustering for State Level Women's people of the country (SWEI) in India is statistically Impowerment Index (SWEI) in India is statistically significant.

In order to further explore the cluster type of SWEI, we have in order to a local autocorrelation analysis for SWEI and found a LISA cluster significance map depicted in figure 4. Figure 4 shows that that the significant spatial clusters of SWEI are mainly of two types: highhigh and low-low, among which high-high type is mainly distributed in southern India, particularly Karnataka. The low-low types are mainly loated in north eastern regions, such as Uttar Pradesh, Madhya Pradesh, Bhar and Jharkhand. This analysis suggest that the significant spatial dependence of the Indian states in respect of the state Level Women's Impowerment Index. In order to gauge the spatial dependence of the sites we have to move on the spatial regression analysis.

Figure 5 LISA Cluster Significance Map of State Line State India in 2011 Women's Empowerment Index in India in 2011-16



Source: Author's own interpretation from spatial data of Indian states using Ges. software

Concluding Remarks

The study has taken an attempt to explore the new dimension of s. analysis of women's empowerment. Using the state level secondary day a comprehensive index of women's empowerment of the Indian states have been computed using a standard methodology and explore the position of the states in respect of women's empowerment. The spatial distribution of the state level women's empowerment index presented in box map shows that women's empowerment level of the states are no spatially complete random, there is a prominent spatial pattern of women's empowerment. This observation has been confirmed by the GMI statistics indicating the presence of spatial autocorrelation for the SWEI. In other words it confirms the presence of spatial cluster of the women's empowerment level. The LMI analysis using LISA cluster map shows locations of the significant spatial clusters of women's empowerment. Our systematic analysis reveals that higher the women's empowerment level of states accelerate the women's empowerment of the neighbor state in India. So far, the study has a limitation such that it is based on small sample for the year 2015-16. This limitation restricts us to include more covariates of women's empowerment live education, income, castes etc. one can overcome this limitation considering the panel data analysis of more than one round data of NFHS in India for the same variables.

112

effectives Regional No. Heinsohn (2005). Measuring Empowerment in Practice: World Bank Policy Page 1987 Regional State 2005 Welcie R and N. Heinsoni (2003). Weasuring Empowerment in Practice:

Welcie R and N. Heinsoni (2003). Weasuring Empowerment in Practice:

Welcie R and N. Heinsoni (2003). Weasuring Empowerment in Practice:

Welcie R and N. Heinsoni (2003). Weasuring Empowerment in Practice:

Welcie R and N. Heinsoni (2003). Weasuring Empowerment in Practice:

Welcie R and N. Heinsoni (2003). Weasuring Empowerment in Practice:

Welcie R and N. Heinsoni (2003). Weasuring Empowerment in Practice:

Welcie R and N. Heinsoni (2003). Weasuring Empowerment in Practice:

Welcie R and N. Heinsoni (2003). Weasuring Empowerment in Practice:

Welcie R and N. Heinsoni (2003). Welcie Research

Welcie R and Stubilities violated and rraming In Representation Students Puper 3510. February 2005

Paper 3510, represent Econometrics: Methods and Models. Kluwer (1988). Spatial Econometrics: Methods and Models. Kluwer (1988). Spatial Econometrics: Methods and Models. Kluwer (1988). Spatial Econometrics: Methods and Models. Kluwer (1988).

Answer Publishers, Doratecta, The Detherlands.

Acutemic Publishers, Doratecta, The Detherlands.

Answeria Publishers, Doratecta, The Detherlands. Anseline Publishers, Dordrecht, The Netherlands, Academic Publishers, Local Indicators Acade | (1997), Local indicators of Spatial Assocation-LISA, Anselin | (1997), Local indicators of Spatial Assocation-LISA, Occalin | Analysis, Vol. 27, pp 93–115, doi: 10.1111/j.1538-

4632 1005 (b00338 N. Exploring Spatial Data with GeoDaTM : A Workbook.

Anschaft Spatially Integrated Social Science available at Least Anschill (2005) Exploring Spatial Data with GeoDaTM: A Workbook.

Anschill For Spatially Integrated Social Science available at http://

num esternic (2017). Deprivation of Women in Northeast India: An Exploratory Diffic 1 (2017). Deprivation of Women in Northeast India: An Exploratory Dull, P. (2017). Deprivation of Franking in Normeast India: An Exploratory of UK De et al. (eds.) Inequality, Poverty and Development in India, Suidy in Nature, pp. 223-236

Springer Nature, PP 22 Population Sciences (IIPS) and ICF. (2017).

Springer Nature for Population Sciences (IIPS) and ICF. (2017).

Springer Nature PP 22 Population Sciences (IIPS) and ICF. (2017).

Springer Nature PP 22 Population Sciences (IIPS) and ICF. (2017). International Instrume (NFHS-4), 2015-16: India. Mumbai: IIPS
National Family Health Survey (NFHS-4), 2015-16: India. Mumbai: IIPS

analable at http://www.experience from Four Developing Countries International Level driver Experience from Four Developing Countries International Experience from Four Developing Countries International Countries Internat Jecelhoy, S. J. (1992). The Proposition of the Prop

Behaviour INVESTIGATE TO BE Developing Coun in Demography. IUSSP, Oxford: Clarendon Press in Demography, 1000). Women's Autonomy in Rural India: Its Dimensions, Jejechhwy, S. J. (2000). Women of Context.inH. Presser and C. S. peterminants and the Influence of Context.inH. Presser and G. Sen, (eds.) Determinants and G. Sen, (eds.)

Weight S Empowerment and Demographic Processes: Moving Beyond Cairo,

Weight S Empowerment University Press.

Maldonado, J.H. C. Gonzaler-Vega and V. Romero, (2003). The Influence Mildenado, J. T. Control Decision of Rural Households: Evidence of the Education Decision of Rural Households: Evidence at Microtinance of the Annual Meeting of the American Bolivia. Paper presented at the Annual Meeting of the American Montreal Capada 2002 Agricultural Economic Association, Montreal, Canada 2003.pp. 27-30

Agricultural Economics and Series Sch. A. (1999). Description of Women: A Systematic Analysis. IDF Stidevi. T.O. (2005). Empowerment of Women: A Systematic Analysis. IDF Discussion Paper, Retrieved from: http://www.idfresearch.org/pdf/0411.p.d.f

Discussion rape.

Imari, Anju. (2020). India-State-and-Country-Shape-File-Updated-Jan-2020 Twart. Anju. (2007). //github.com/AnujTiwari/India-State-and-Country-audable at: https://github.com/AnujTiwari/India-State-and-Country-

Snapemeo Parks Development Programme (1995). Human Development Linted Nations Development

Report 1995 Oxford University Press, New York

ISSN (Print): 0972-4397

Protective Potential of Vitamin C and E against Organophosphate Toxicity: Current Status and Perspective

Prem Rajak^{1*}, Sumedha Roy², Abhratanu Ganguly¹, Moutushi Mandi³, Anik Dutta⁴, Kanchana Das³, Sayantani Nanda¹, Saurabh Sarkar⁵, Salma Khatun⁶, Siddhartha Ghanty¹ and Gopal Biswas³

Department of Animal Science, Kazi Nazrul University, Asansol, West Bengal - 713340, India; prem.rjk@gmail.com ²Cytogenetics Laboratory, Department of Zoology, The University of Burdwan, West Bengal - 713104, India (author previously associated with this affiliation)

³Toxicology Research Unit, Department of Zoology, The University of Burdwan, Purba Bardhaman, West Bengal - 713104,

⁴Post Graduate, Department of Zoology, Darjeeling Govt. College, Darjeeling, West Bengal - 734104, India ⁵Department of Zoology, Gushkara Mahavidyalaya, Gushkara, West Bengal - 713128, India ⁶Krishna Chandra College, Hetampur, Birbhum, West Bengal - 731124, India

Abstract

Pesticides are an integral part of our daily life, used in agricultural fields, store rooms, residences and educational institutions to kill or repel pests. Several chemical subtypes of these compounds are available, of which organophosphate (OP) is major one. These are broad spectrum pesticides used to kill insect pests. OPs are useful but indeed they are most frequent reasons of pesticide poisoning across the globe. OP inhibits acetylcholinesterase activities that results in continuous hyper-excitable state of nicotinic and muscarinic receptors at neuromuscular junctions. Intentional or unintentional exposure to OPs causes abdominal pain, diarrhea, vomiting, muscular weakness, dementia, Central Nervous System (CNS) dysfunction and even death. Besides acetylcholinesterase inhibition, OPs are also known to trigger ROS generation within the cellular machinery which results in Oxidative Stress (OS). Free Radicals (FRs) are neutralized by antioxidant-defense system of the body. Vitamin C and vitamin E are the major exogenous antioxidants that scavenge a large amount of free radicals by donating their own electrons to FRs. This phenomenon reduces ROS and hence, OS is prevented. Therefore, vitamin C and E can be considered for daily dietary intake which might be providing prophylactic advantage against OP induced OS and pathophysiology in human beings.

Keywords: Ascorbic Acid, Organophosphates, Oxidative Stress, ROS, Tocopherol

1. Introduction

Our environment is full of various ubiquitous stressors such as UV radiation, pathogens, allergens, and different chemical pollutants. Pesticides are among the major chemical pollutants that have become an integral part of the ecosystem and affect mammals along with other non-target organisms. These are formulated to kill or repel pests to reduce economic loss^{1,2}. These chemicals are in one way beneficial in increasing crop production through crop protection and reduction in need for man-power in farms and store houses. But, increasing rate of pesticide resistance due to frequent usage creates an open

competition among the manufacturers to synthesize more effective and potent pesticides which might have greater side effects on human and other living creatures. Pesticide exposure has emerged as a global public health issue because of their wide-spread application, unintentional exposure, and release into environment^{3,4}. Such chemicals are known to cause environmental pollution that exerts human health-issues resulting from acute and chronic exposure. Approximately among the 3 million cases of pesticide poisoning reported every year across the world, more than 250,000 deaths occur as per reports of World Health Organization⁵. The high rate of pesticide poisoning might be due to irrational use, little or

^{*}Author for correspondence

no knowledge about the side effects and, most importantly lack of adequate safety information on the pesticide packages⁶. Despite of such a high number of death cases, there is still a huge demand of these chemicals around the world.

Majority of pesticides belongs to four categories such as organochlorine, Organophosphates (OPs), pyrethroids, and carbamates. Organochlorine pesticides (OCPs) are synthetic organic compounds widely used all over the world. These agents are categorized under Persistent Organic Pollutants (POPs) and composed of carbon, hydrogen, and chlorine atoms. OCPs bind to neuronal sodium channels to increase their permeability for sodium ions. This increased permeability facilitates uncoordinated discharge of neurons which harms central nervous system of target pests. Common OCPs used in India and other developing countries like China, Pakistan, Sri Lanka, and Bangladesh include Aldrin, Dieldrin, Chlordane, DDT, Diazion, Endosulfan, Lindane, and Methoxychlor. OCPs are used to control soil insects such as termites, rice water weevil, wireworms, corn rootworm, and grasshoppers. OP Pesticides are synthetic pesticides actively released into environment. These compounds are esters of phosphoric acid or thiophosphoric acid and works by inhibiting Acetylcholine Esterase (AChE) in synaptic sites of central and peripheral nervous system. This leads to accumulation of acetylcholine at synaptic junctions of neurons resulting in hyperexcitability of nerve fibers followed by paralysis and death of target pests. Acephate, Chlorpyrifos, Parathion, Malathion, Dichlorvos, Diazinon, and Tetrachlorvinphos are popular OP pesticides in developing countries of South Asia. OP pesticides are applied to control pests like fire ants, saw flies, caterpillars, termites, aphids, and leaf miners. Pyrethroids are organic compounds similar to the natural insecticide Pyrethrin produced from the flowers of pyrethrums (Chrysanthemum cinerariaefolium and C. coccineum). Pyrethroids prevent closure of the voltage gated sodium channels in the axonal membranes. This leads to permanent depolarization of axonal membrane and paralysis of the target animal. Common Pyrethroids include Cypermethrin, Permethrin, Deltamethrin, and Bifenthrin. These pesticides are used to control cockroaches, fleas, and termites in houses and other buildings. Carbamates are the N-methyl Carbamates derived from Carbamic acid (NH₂COOH). They cause carbamylation of AChE at neuronal synapses and neuromuscular junctions. Carbamates reversibly bind with AChE at synaptic region leading to paralysis and death of the target pests Aldicarb, Methomyl, Carbofuran, Trimethacarb, Carbaryl, Oxamyl, Ethienocarb, Propoxur, and Fenobucarb are common agents under this category. Carbamates are effective against aphids, thrips, lygus, mites, nematodes, fleahoppers, leafminers, and spiders.

OPs are commonly used pesticides as well as phosphoric acid derivatives of amides, esters, or thiol groups. These chemicals are extensively used in horticulture, agriculture, veterinarymedicine, forestry, and also for the control of some vector-borne diseases. OPs like malathion is frequently used to control ticks and mites⁷. In agricultural-sector, OPs are extensively implicated in eradication of pests including locusts, aphids, leaf-miners, fire-ants, thrips, and caterpillars. These pesticides augment both quantity and quality of agricultural-products8. tris-(2-chloro,1-methyl-ethyl)-phosphate, namely tris-(2-chloroethyl)-phosphate, tri-n-butylphosphate, tri-iso-butylphosphate, triphenylphosphate and (butoxyethyl)-phosphate are admired flame-retardants and plasticisers at public places9. Due to massive use of OP chemicals, their residues have been detected in drinkingwater, grains, vegetables, fruits, soft-drinks, and other food items and hence, it provokes a global health concern¹⁰. OPs are cholinesterase inhibitors and known to amplify free radical generation and therefore sub-cellular Oxidative Stress (OS). OS is involved in onset of a number of diseases like atherosclerosis, inflammatory diseases, cardiovascular maladies, neurological disorders, and others. Therefore, the community should work to minimize the usage of harmful pesticides including OPs, at the same time their side effects to restrict adverse impacts on human health.

Vitamin C (ascorbic acid) and vitamin E (alpha-tocopherol) are the major exogenous antioxidants that scavenge a large amount of free radicals by donating their own electrons to FRs¹¹. This phenomenon reduces Reactive Oxygen Species (ROS) and hence, OS is prevented. Therefore, vitamin C and E can be considered for daily dietary intake which might be providing prophylactic advantage against OP induced OS and pathophysiology in human beings.

The present literature aims to present the OP induced health hazards in human and other animals along with a discussion on protective potential of vitamin C and vitamin E in it.

2. OP Pesticides

OP pesticides were introduced by German scientists in 1938 and have been used as nerve poisons and chemical weapon during World War II¹². At present, they are available commercially worldwide for domestic and industrial use^{13,14}. Nearly half of all insecticides used in the world belong to OP category and hence they pose a greater risk of threat on health of humans¹⁵. Human may be exposed to OP pesticides through inhalation, ingestion or skin contact¹⁶. OP toxicity is a major cause of morbidity and mortality in most of developing

Figure 2. Vitamin E as a chain breaker during lipid peroxidation. Free radical like 'OH attacks polyunsaturated fatty acids (PUFA) of biological membranes and generates lipid alkoxy radical (LO') or lipid peroxyl radicals (LOO') which initiate a chain reaction that damages adjacent membrane-bound PUFA. Vitamin E neutralizes LO* and LOO* thereby terminating the chain reaction.

Ascorbate radical

$$HO$$
 CH_3
 Regeneration of vitamin E (α-Tocopherol). Ascorbate through de-protonation converts vitamin E radical into its more stable configuration i.e., a-tocopherol. Upon loss of one electron, 'Asc- changes into dehydroascorbate which is stable.

- 79. Dutta M, Rajak P, Khatun S, Roy S. Toxicity assessment of sodium fluoride in Drosophila melanogaster after chronic sublethal exposure. Chemosphere. 2017; 166:255-66. https://doi. org/10.1016/j.chemosphere.2016.09.112 PMid:27700992
- 80. Rajak P, Ganguly A, Sarkar S, Mandi M, Dutta M, Podder S, Khatun S, Roy S. Immunotoxic role of organophosphates: An unseen risk escalating SARS-CoV-2 pathogenicity. Food Chem Toxicol. 2021; 149:112007. https://doi.org/10.1016/j. fct.2021.112007 PMid:33493637 PMCid:PMC7825955
- 81. Ghanty S, Mandi M, Ganguly A, Das K, Dutta A, Nanda S, Biswas G, Rajak P. Lung surfactant proteins as potential targets of prallethrin: An in silico approach. Toxicol. Environ Health Sci. 2022; 14(1):89-100. https://doi.org/10.1007/s13530-021-00119-0 PMCid:PMC8788395
- 82. Rajak P, Roy S, Pal AK, Paramanik M, Dutta M, Podder S, Sarkar S, Ganguly A, Mandi M, Dutta A, Das K, Ghanty S, Khatun S. In silico study reveals binding potential of rotenone at multiple sites of pulmonary surfactant proteins: A matter of concern. Curr Res Toxicol. 2021; 4:2:411-423. https://doi.org/10.1016/j. crtox.2021.11.003 PMid:34917955 PMCid:PMC8666459
- 83. Dutta M, Rajak P, Roy S. Determination of chronic median lethal concentration of sodium fluoride in Drosophila melanogaster and exploring effect of sub-lethal concentrations on differential hemocyte count. Proc. Zool Soc. 2019; 72:111-117. https://doi. org/10.1007/s12595-017-0235-x
- 84. Sarkar S, Rajak P, Roy S. Toxicological evaluation of a new lepidopteran insecticide, flubendiamide, in non-target Drosophila melanogaster Meigen (Diptera: Drosophilidae). IJT. 2018; 12(3): 45-50. https://doi.org/10.32598/IJT.12.3.477.1
- 85. Rajak P, Khatun S, Dutta M, Mandi M, Roy S. Chronic exposure to acephate triggers ROS-mediated injuries at organismal and sub-organismal levels of Drosophila melanogaster. Toxicol (Camb). 2018;7(5):874-887. https://doi.org/10.1039/ C8TX00052B PMid:30310664 PMCid:PMC6116822

- 86. Rajak P, Dutta M, Roy S. Effect of acute exposure of acephate on hemocyte abundance in a non-target victim Drosophila melanogaster. Toxicol Environ Chem. 2014; 96:768-76. https://doi.org/1 0.1080/02772248.2014.980131
- 87. Rajak P, Roy S. Heat Shock Proteins and Pesticide Stress. In: Asea, A., Kaur, P. (eds) Regulation of Heat Shock Protein Responses. Heat Shock Proteins. Springer, Cham. 2018; 13. https://doi. org/10.1007/978-3-319-74715-6_2
- 88. Sutcu R, Altuntas I, Buyukvanli B, Akturka O, Ozturka O, Koylu H, Delibas N. The effects of diazinon on lipid peroxidation and antioxidant enzymes in rat erythrocytes: role of vitamins E and C. Toxicol Ind Health. 2007; 23(1):13-7. https://doi. org/10.1177/0748233707076758 PMid:17722735
- 89. Akturk O, Demirin H, Sutcu R, Yilmaz N, Koylu H, Altuntas I. The effects of diazinon on lipid peroxidation and antioxidant enzymes in rat heart and ameliorating role of vitamin E and vitamin C. Cell Biol Toxicol. 2006; 22(6):455-61. https:// doi.org/10.1007/s10565-006-0138-5. https://doi.org/10.1007/ s10565-006-0138-5 PMid:16964585
- 90. Sulak O, Altuntas I, Karahan N, Yildirim B, Akturk O, Yilmaz HR, Delibas N. Nephrotoxicity in rats induced by organophosphate insecticide methidathion and ameliorating effects of vitamins E and C. Pestic Biochem Phys. 2005; 83(1):21-8. https:// doi.org/10.1016/j.pestbp.2005.03.008
- 91. Ambali SF. Shittu M, Ayo JO, Esievo KA, Ojo SA. Vitamin C Alleviates Chronic Chlorpyrifos Induced Alterations in Serum Lipids and Oxidative Parameters in Male Wistar Rats. Am J Pharmacol Toxicol. 2011; 6(4):109-118. https://doi.org/10.3844/ ajptsp.2011.109.118
- 92. Bhatti GK, Bhatti JS, Kiran R, Sandhir R. Alterations in Ca²⁺ homeostasis and oxidative damage induced by ethion in erythrocytes of Wistar rats: ameliorative effect of vitamin E. Environ Toxicol Pharmacol. 2011; 31(3):378-86. https://doi.org/10.1016/j. etap.2011.01.004 PMid:21787708







■ UGC-CARE List

ights res	Phule Pune University. All rights reserved.	Phule Pun	Savitribai	Copyright © 2023 Savitribai	Korean Journal of Mathematics	28
View	from June - 2019 to Present	NA	0975- 4067	Sanskrit Research Foundation	Kiranavali	24
Details	UGC-CARE coverage year	E-	NSSI	Publisher	Journal Title	Sr.No.

The New Trivandrum Sanskrit Series Vol. XIV. Book. III -IV

JULY - DECEMBER 2022







KIRAŅĀVALĪ

Journal of Sanskrit Research Foundation

The New Trivandrum Sanskrit Series
Vol.XIV. Book. III &IV
JULY-DECEMBER
2022

Contents

The tantric concept in Vatapi Ganapatim bhaje"-A study	
I Ir Duad '	
Śākta Brahmins of Kerala and their rituals with esoteric and	7
arrotoric dilliciations Dr.	
Lanka's Princess as an Art of Reclaiming Beauty	14
Dr MS Carrell 1	
KOIE OF THE COLUMN TO THE COLUMN	37
Dr. Gopikrishnan P. T., ,Dr. Haritha Chandran,	
Dr. Haroon Irshad	
Manuscriptology: An Overview -	51
Dr. Keerthi P, Prof. Ramadas P.V. Dr. Haritha Chandran,	
Dr. Leena P.Nair	5-1-29-v2-0
Spell Checker for Sanskrit Sentences based on Morphological	58
Analysis- Dr. Namrata Tapaswi	12/12/1
Analysis- Dr. Namrata Tapaswi Appreciation of Muttusvami Dikshitar's Navāvaraņa Kṛti in the	66
Raga Sankarabharanam Mr. Ratheesh P R	77
A Reference Frame for Self-Studies and Self-Regulatory Mechan	nism
of Vedas: Personality Changes - [Swami Parmarth Dev,	
Sadvi Dev Priya, Anjali Prabhakar and Paran Gowda]	85
Taxation in Dharmaśāstra - Dr. Tarak Jana	100
Developmental Stages of Camatkāra in Sanskrit Poetics	
Dr. Sudip Chakravortti	114
Elevating the modern educational experience: Correlating	
'Practical Vedanta' and 'Bratacārī' - Dr Anusrita Mandal	124
Dharma: The Bed Rock of Social Philosophy of Renaissance	
Thinkers of Kerala Rakesh. K	134
The Concept of Pratibha and its Implications; Gleanings from	
Vākyapadīya - Dr. Sarath P Nath	144
Vaijayantīkośa- Nature and Methodology- Athira.T	153
Dr.N.S.Snarmia	167
remple architecture. Classification and characteristics	172
Dr S Radhakrishnan	173
Knowledge of the Heart in Ādi Śankarācārya's Upaniṣad	101
Commentary Ivothi, L	181
The Tradition of Nyava in Karala - Niveditha Sathyan	187
	195
Tailla 10ga Concept in Chrismad Rhagayad Cita: A Collection	202
1 alle Development A : 1: Duckboker and Paran Gowda	
Tr Nijachai Ivioniu	211
Morals and Teaching of Values for Human Being in Shrimad	217
Bhagavad Gita - Ramesh Kumar Awasthi	217

Status of Women Depicted in Manusmriti - Dr. Shylaja S	
Authoritative Works on Rāja Yoga - A Brief Reflective	223
Sunitha S.	0-
Rig Veda and Astronomy - Girish V.	235
Traces of Śivadharma and Śivadharmottara in the Śivadharma	242
Dr Anil Kumar Acharus	24-
वन्यपाने नित्यावपकाशितं स्वप्रकाशत्विमित्यद्वेततत्त्वम् - डा.सि.आर सन्तोष	247
श्रीहरिनामामृतपाणिनीयव्याकरणयोरच्सन्धिप्रकरणस्य तुलनात्मकमध्ययनम्	260
डॉ.प्रीतिलक्ष्मी स्वार्डे	271
कुमारसम्भवस्य तिङन्तपदानि - मिल्लिनाथीयविवेचनम् - विश्वबन्ध् उपाध्यायः	271278
योगवासिष्ठरामायणे शास्त्रव्याख्यानकौशलविमर्शः- अमृता घोषः	282
उपनिषदि ब्रह्मस्वरूप-विमर्शः अम्बरीष दासः	289
रसगङ्गाधरे नव्यन्यायभाषाशैली डा. के . रतीष्	294
धातुवृत्तयः धातुकोशाश्च डॉ. जयदेवदिण्डा	298
वाक्यपदीये वाक्यस्वरूपम् ड० मलयपोडे	312
मनुसंहितालिखितायां समाजव्यवस्थायां नारीणां पदम् : दूषणं तत्प्रतिकारश्च	312
प्रशान्त कर्मकार्	320
वैयाकरणमतमनुसृत्य प्रतिभास्वरूपविचारः डा॰ राजीवः पी.पी	329
4 414.5 1.10 1.10 1.10 1.10 1.10 1.10	334
	339
	342
पाणिनीयव्याकरणे सूलाणामेकवाक्यताविमर्शः - डॉ.मनीषकुमारझाः	347
	354
परमपुरुषार्थसिद्धये भक्तिमार्गः शुभाङ्कर बसकः	361
कातन्त्रव्याकरणसूत्रपरिचयः डा॰टि.वि गिरिजा	367
Transpirit Id III NII PION VIII IN INCHANTON MINI	370
राजकुमार-मण्डल	374
प्रधम्पदनमुख्तीप्रणीते कृष्णकतहले भक्तिरसविमर्शः - रिक्ता मण्डलः	380
चैन्त्रीचा होत्यमात्रप्रमाणलक्षणसभावणम् -	388
जनकलाणे नीतिशतकस्य माहात्यम् सनारमः सनारमः	396
विशानना निशेषकतयोः समीक्षात्मकपयालीचनम् शान्तनुः प्रयानः	401
के जार मारिया ओडिआभाषायाः समक्षणम् - ।रापागपु पर्श	403
C. COC - delectine cut de la constant de la constan	409
<u> </u>	414
लिनारूना म्त्रहाश पीराणिकग्रन्थेष । जानपुरा कर्	419
	429
	432
ज्याजिक्द्रशेष पर्यावरणम्- एकमध्ययनम् । । । । । । । । । । । । । । । । । । ।	437
त्रणायुग्नाचा वात्रारणा त्रात्रारणा त्रात्राप्या	445
डा. एस्. शिवकुमारः	451
	460
Submission & Subscription	
Subilitission & Subscription	

जनकल्याणे नीतिशतकस्य माहात्म्यम्

काव्यस्य साहित्यस्य वा मूलभूते प्रयोजने द्वे, अलौकिकानन्दानुभूतिः शिक्षा च । मनुष्याणां सर्वतः

समीरणः रायः

उन्नतेः प्रयत्नस्य पूर्णप्रतिफलनं संस्कृतसाहित्ये परिलक्ष्यते। प्राचीनभारतीयसभ्यतायाः संस्कृतेश्व समुन्नायको वेदवेदाङ्गादिः शास्त्रम्। मनुष्यजीवनस्य उत्कर्षः अपकर्षश्च एतेषां शास्त्राणामुपिर आधारितः। अस्मिन् मनुष्यजीवने केन सह कीदृशः व्यवहारः काङ्क्षितः, किं कर्तव्यम्, केमकर्तव्यम्, कः सन्मार्गः, कण्टकाकीर्णः मार्गः कः, कस्मात् आदर्शजीवनस्य प्राप्तिर्भवति – एतेषां प्रश्नानां निश्चितं निराकरणमस्ति नीतिशास्त्रे। किवना भर्तृहरिणापि शतकत्रये स्फृटतया अनुरूपः प्रयासः क्रियते। शतकत्रयान्तर्गतः शृङ्गारशतकं व्यक्तिजीवनेन सह, वैराग्यशतकं परमार्थजीवनेन सह तथा नीतिशतकं सामाजिकजीवनेन सह सम्बन्धयुक्तम्। शतकत्रयं मूलतः सत्य-शिव-सुन्दरतत्त्वं समन्वितम्। संस्कृतवाङ्मये शुक्र-विदुर-चाणक्य-भर्तृहरिप्रणीतेषु नीतिग्रन्थेषु भर्तृहरेः नीतिशतकस्य विशिष्टमेकं स्थानं वर्तते। अपूर्वेऽस्मिन् नीतिग्रन्थे किवना संसारस्य व्यवहारिकजीवनस्य सकलगूढं महत्त्वपूर्णं च विषयं चित्रितम्। नीतिशतके मनुस्मृतिः इव शिक्षा, महाभारतिमव उपदेशः, पुराणिमव रसास्वादनम्, दर्शनशास्त्रमिव तर्कयुक्तिः उपलभ्यते। मानवकल्याणे नीतिशतकोक्तनैतिकशिक्षायाः माहात्स्यमस्य शोधप्रबन्धस्य आलोच्यविषयः। नी(प्रापणे/नये) धातोः उत्तर क्तिन् प्रत्यययोगे नीतिः शब्दो निष्पद्यते। कोशकारगणः विभिन्नेषु

अर्थेषु शब्दस्यास्य प्रयोगं कृतवान्। यथा – निर्देशनम्, दिग्दर्शनम्, प्रबन्धः, आचारः, आचरणम्, आचारशास्त्रम्, व्यवहारः, कार्यक्रमः, औचित्यम्, नीतिकौशलम्, नीतिशास्त्रम्, शालीनता, बृद्धिमत्ता, योजना, उपायः, कूटनीतिः, राजनयः, अवाप्तिः, अधिग्रहणमित्यादयः। अतएव सकलप्रयोजनस्य सिद्धिदातृ एव नीतिशास्त्रम्। उच्यते च – "सर्वस्य लोचनं शास्त्रं नीतिविद्यां ददाति च।" नीतिशास्त्रस्य व्यवहारात् ऋते संसारस्य कोऽपि मनुष्यः सुखपूर्वकं जीवनयापितं समर्थो न भवति। नीत्याश्रयेण नराः सांसारिकसमस्यायाः समाधानं कर्तुं शक्नुवन्ति। नीतिवेत्ता व्यक्तिः कठिनतरकार्यमपि अनायासेनैव सम्पादयित, परन्तु नीतिहीनव्यक्तिः न कदापि साफल्यम् आप्नोति। अस्मिन् ग्रसङ्गे महाकविकालिदासस्य रघुवंशमहाकाव्यस्य उक्तिः स्मरणीया – "काले खलु समारब्याः फलं बध्नन्ति नीतयः।" (१२,६९) नीतिशतकं मुक्तकश्रेण्याः शतककाव्यम्। नामकरणानुसारेण अस्य शतसंख्यकश्लोकं काङ्क्षितं परन्तु अपरापरं शतककाव्यमिव अस्य ग्रन्थस्यापि श्लोकसंख्याविषये मतभेदं परिदृश्यते। नीतिशतकस्य प्रणेता सप्तमशतकस्य महाकविः

Samiran Ray, Assistant Professor, Department of Sanskrit, Gushkara Mahavidyalaya, Post - Gushkara. Dist - Purba Bardhaman., Pin Code - 713128. West Bengal, Email-samiranray.ju@gmail.com



Contents lists available at ScienceDirect

Toxicology and Applied Pharmacology

journal homepage: www.elsevier.com/locate/taap



Synergistic action of organophosphates and COVID-19 on inflammation, oxidative stress, and renin-angiotensin system can amplify the risk of cardiovascular maladies

Prem Rajak ^{a,*}, Sumedha Roy ^b, Sayanti Podder ^c, Moumita Dutta ^d, Saurabh Sarkar ^e, Abhratanu Ganguly ^a, Moutushi Mandi ^f, Anik Dutta ^g, Sayantani Nanda ^a, Salma Khatun ^h

- ^a Department of Animal Science, Kazi Nazrul University, Asansol, West Bengal, India
- ^b Cytogenetics Laboratory, Department of Zoology, The University of Burdwan, West Bengal, India
- ^c The Orchid School, Pune, Maharashtra, India
- d Departments of Environmental and Occupational Health Sciences, University of Washington, Seattle, WA, USA
- ^e Department of Zoology, Gushkara Mahavidyalaya; Gushkara, Purba Bardhaman, West Bengal, India
- ^f Toxicology Research Unit, Department of Zoology, The University of Burdwan, Purba Bardhaman, West Bengal, India
- ⁸ Post Graduate Department of Zoology, Darjeeling Govt. College, West Bengal, India
- h Department of Zoology, Krishna Chandra College, Hetampur, West Bengal, India

ARTICLE INFO

Editor: Lawrence Lash

Keywords: Organophosphates Cardiotoxicity COVID-19 Renin-Angiotensin System

ABSTRACT

Organophosphates (OPs) are ubiquitous environmental contaminants, widely used as pesticides in agricultural fields. In addition, they serve as flame-retardants, plasticizers, antifoaming or antiwear agents in lacquers, hydraulic fluids, and floor polishing agents. Therefore, world-wide and massive application of these compounds have increased the risk of unintentional exposure to non-targets including the human beings. OPs are neurotoxic agents as they inhibit the activity of acetylcholinesterase at synaptic cleft. Moreover, they can fuel cardiovascular issues in the form of myocardities, cardiac oedema, arrhythmia, systolic malfunction, infarction, and altered electrophysiology. Such pathological outcomes might increase the severity of cardiovascular diseases which are the leading cause of mortality in the developing world. Coronavirus disease-19 (COVID-19) is the ongoing global health emergency caused by SARS-CoV-2 infection. Similar to OPs, SARS-CoV-2 disrupts cytokine homeostasis, redox-balance, and angiotensin-II/AT₁R axis to promote cardiovascular injuries. Therefore, during the current pandemic milieu, unintentional exposure to OPs through several environmental sources could escalate cardiac maladies in patients with COVID-19.

1. Introduction

Scientists and health workers across the world are racing together to halt the recent COVID-19 pandemic triggered by SARS-CoV-2 infection. The disease was first detected in Wuhan province of China in December 2019 and rapidly extended to 213 countries. There have been 611,421,786 confirmed cases with 6,512,438 casualties as of 23rd September 2022 (https://covid19.who.int/). Potent vaccines have been developed by different laboratories and the vaccination program is still continuing in several countries. However, it is to be noted that, vaccines usually does not provide 100% protection from re-infection. Therefore even after vaccination, people have to be serious about COVID-19 and need to follow the proper guidelines released by World Health

Organization and local governing bodies to minimize the risk of reinfection. Unfortunately, many European, African, and Asian countries are suffering from subsequent waves of COVID-19 due to emergence of new variants of the virus. The B.1.1.7 (Alpha), B.1.351 (Beta), P.1 (Gamma), B.1.427 (Epsilon), B.1.429 (Epsilon), and B.1.617.2 (Delta) variants detected in many countries are classified as variants of concern. These variants are unusually divergent, each possessing a unique constellation of mutations of potential biological importance and hence can evade the immune barrier developed from a previous SARS-CoV-2 infection.

In majority of cases, virions entering through naso-oral opening first colonize broncho-pulmonary epithelium and fuel necroinflammation-mediated pulmonary ailments (Rajak et al., 2021a). From lungs,

E-mail address: prem.rjk@gmail.com (P. Rajak).

^{*} Corresponding author.

 Table 3

 Organophosphate exposure and symptoms of cardiovascular ailments in human.

or gardynospiece cyposare and symptoms or cardocarda annicas in manicas	coms or car arovascana	dimens in namen.			
Organophosphate compound	Type and location	Type of exposure	Number of	Signs of cardiotoxicity	References
	oi study		niurviduais studied		
Phorate	Case report; India	Accidental exposure	01	Abnormal ECG with sinus tachycardia, non-specific ST-T wave changes and a corrected OTc interval of 430–500 msec; elevated levels of Creatine kinase-MB and troponin I.	Muthu et al., 2014
Chlorpyrifos, dichlorvos, Methylparathion, Dimethoate,	Hospital-based cross-sectional	Acute exposure	115	Patients diagnosed with sinus tachycardia (49.6%), Hypertension (20%), ECG abnormalities (18.26%), ventricular extrasystole (12.2%) and ventricular fibrillation	Laudari et al., 2014
Profentos, Chlorpyvitos, 171a20s Mevinphos, Parathion, Phosphamidon, Parathion, Malathion, Tamaron, Discrinon	study; nepai Clinical study, Israel	Acute exposure	15	(U.3%). Altered ECG (Q-T prolongation) and malignant tachyarrhythmias.	Ludomirsky et al., 1982
Parathion	Case report, India	Acute exposure	01	Patient detected with sinus bradycardia, left ventricular failure and elevated level of trononin I.	Joshi et al., 2013
Dichlorvos, parathion, methamidophos, phoxim etc.	Clinical study, China	Acute exposure	86	52% of patients with acute myocardial injury as evidenced by elevated levels of troponin 1, creatine kinase-Mb and N-terminal pro B-type natriuretic peptide.	Chen et al., 2019
Chloropyrifos, dichlorvos, diazinon, parathion, methidathion, phenothoate etc.,	Clinical study, Republic of Korea	Acute exposure	66	11.1% patients experienced abnormal ECG (fluctuation in ST); 34.3% of patients with detectable troponin I levels.	Cha et al., 2014
Not specified	Case report, India	Accidental exposure	01	ECG revealed atrial fibrillation.	Maheshwari and Chaudhary, 2017
Not specified	Cross-sectional study, India	Acute exposure	107	Patients detected with prolonged Q-Tc (62.6%), sinus tachycardia (33.6%), elevated ST segment (25.2%), inverted T wave (19.6%) and first degree heart block (8.4%) as well as atrial fibrillation (4.6%).	Paul and Bhattacharyya, 2012
Not specified	Clinical study, Egypt	Acute exposure	46	Elevated levels of serum creatinine kinase and cardiac trophonin I; abnormal ECG with sinus tachycardia ((34.78%) and sinus bradycardia ((19.56%); prolonged QTc ((32.61%) and PR (8.70%) intervals: elevated ST seoment (15.22%).	Kharoub and Elsharkawy, 2008
Not specified	Clinical study, Iran	Occupational (71 patients), suicidal (26 patients) and accidental (3 patients) exposure	100	63% of patients presented abnormal ECG with Sinus tachycardia (31%), non-specific ST-T changes (24%) and atrioventricular arrhythmia.	Taromsari et al., 2013
Not specified	Case report, USA	Acute exposure	01	Patient experienced sinus bradycardia, A-V dissociation, idioventricular rhythms, multiform ventricular extrasystoles, and prolongation of the PR, QRS, and QT intervals. Polymorphic ventricular tachycardia was also detected.	Brill et al., 1984
Parathion	Case report, Turkey	Acute exposure	01	Elevated levels of cardiac injury markers (Troponin I, creatine kinase-Mb); alerted ECG demonstrating ST-segment elevation and AVF derivations accompanied by ST horizontal denression in DI-AVI. leads.	Karasu-Minareci et al., 2012
Methyl-parathion; Propoxur; Sichlorvos; Monocrotophos; Malathion; Dichlorovos	Clinical study, Nepal	Acute exposure	37	Patients established electrocardiographical abnormalities (37.8%); sinus tachycardia (40.5%); sinus bradycardia (18.9%); hypertension (13.5%) and hypotension (10.8%)	Karki et al., 2004
Parathion	Case report, India	Acute exposure	01	Myocardial infarction	Kidiyoor et al., 2009

- binding potential of rotenone at multiple sites of pulmonary surfactant proteins: a matter of concern. Curr Res Toxicol. 4, 411-423. https://doi.org/10.1016/j
- Riphagen, S., Gomez, X., Gonzalez-Martinez, C., Wilkinson, N., Theocharis, P., 2020. Hyperinflammatory shock in children during COVID-19 pandemic. Lancet 395, 1607-1608.
- Romano, M., Ruggiero, A., Squeglia, F., Maga, G., Berisio, R., 2020. A structural view of SARS-CoV-2 RNA replication machinery: RNA synthesis, proofreading and final capping. Cells 9, 1267.
- Sadoshima, J., Izumo, S., 1993. Signal transduction pathways of angiotensin II-induced cfos gene expression in cardiac myocytes in vitro. Roles of phospholipid-derived second messengers, Circ. Res. 73, 424-438.
- Saka, W.A., Ayoade, T.E., Akhigbe, T.M., Akhigbe, R.E., 2020. Moringa oleifera seed oil partially abrogates 2,3-dichlorovinyl dimethyl phosphate (Dichlorvos)-induced cardiac injury in rats: evidence for the role of oxidative stress. J. Basic Clin. Physiol. Pharmacol. https://doi.org/10.1515/jbcpp-2019-0313.
- Sala, S., Peretto, G., Gramegna, M., Palmisano, A., Villatore, A., Vignale, D., De Cobelli, F., Tresoldi, M., Cappelletti, A.M., Basso, C., Godino, C., Esposito, A., 2020. Acute myocarditis presenting as a reverse Tako-Tsubo syndrome in a patient with SARS-CoV-2 respiratory infection. Eur. Heart J. 41, 1861–1862.
- Saquib, Q., Attia, S.M., Siddiqui, M.A., Aboul-Soud, M.A., Al-Khedhairy, A.A., Giesy, J.P., Musarrat, J., 2012. Phorate-induced oxidative stress, DNA damage and transcriptional activation of p53 and caspase genes in male Wistar rats. Toxicol.
- Appl. Pharmacol. 259, 54–65. Sarcon, A., Liu, X., Ton, D., Haywood, J., Hitchcock, T., 2015. Advanced congestive heart failure associated with disseminated intravascular coagulopathy. J. Investig, Med. High Impact Case Rep. 3, 2324709615623298.
- Sarkar, S., Rajak, P., Roy, S., 2018. Toxicological evaluation of a new lepidopteran insecticide, flubendiamide, in non-target drosophila melanogaster Meigen (Diptera: Drosophilidae). Iran. J. Toxicol. 12, 45-50.
- Schäfer, M., Koppe, F., Stenger, B., Brochhausen, C., Schmidt, A., Steinritz, D., Thiermann, H., Kirkpatrick, C.J., Pohl, C., 2013. Influence of organophosphate poisoning on human dendritic cells. Chem. Biol. Interact. 206, 472-478.
- Schernthaner, C., Lichtenauer, M., Wernly, B., Paar, V., Pistulli, R., Rohm, I., Jung, C., Figulla, H.R., Yilmaz, A., Cadamuro, J., Haschke-Becher, E., Pernow, J., Schulze, P. C., Hoppe, U.C., Kretzschmar, D., 2017. Multibiomarker analysis in patients with acute myocardial infarction. Eur. J. Clin. Investig. 47, 638-648.
- Serebrovska, Z.O., Chong, E.Y., Serebrovska, T.V., Tumanovska, L.V., Xi, L., 2020. Hypoxia, HIF-1α, and COVID-19: from pathogenic factors to potential therapeutic targets. Acta Pharmacol. Sin. 41, 1539-1546.
- Shah, A., 2020. Novel coronavirus-induced NLRP3 Inflammasome activation: a potential drug target in the treatment of COVID-19. Front. Immunol. 11, 1021.
- Sharma, M., Gorstein, S., Aldrich, M.L., Hsu, D.T., Choueiter, N.F., 2020. Reversible myocardial injury associated with SARS-CoV-2 in an infant. JACC Case Rep. 2,
- Sheng, C.C., Sahoo, D., Dugar, S., Prada, R.A., Wang, T.K.M., Abou Hassan, O.K., Brennan, D., Culver, D.A., Rajendram, P., Duggal, A., Lincoff, A.M., Nissen, S.E., Menon, V., Cremer, P.C., 2020. Canakinumab to reduce deterioration of cardiac and respiratory function in SARS-CoV-2 associated myocardial injury with heightened inflammation (canakinumab in Covid-19 cardiac injury: the three C study). Clin. Cardiol, 43, 1055-1063.
- Shi, S., Qin, M., Shen, B., Cai, Y., Liu, T., Yang, F., Gong, W., Liu, X., Liang, J., Zhao, Q., Huang, H., Yang, B., Huang, C., 2020. Association of cardiac injury with mortality in hospitalized patients with COVID-19 in Wuhan, China. JAMA Cardiol. 5, 802-810.
- Shin, H.M., Je, H.D., Gallant, C., Tao, T.C., Hartshorne, D.J., Ito, M., Morgan, K.G., 2002. Differential association and localization of myosin phosphatase subunits during agonist-induced signal transduction in smooth muscle, Circ. Res. 90, 546–553.
- Siddiqi, H.K., Weber, B., Zhou, G., Regan, J., Fajnzylber, J., Coxen, K., Corry, H., Yu, X. G., DiCarli, M., Li, J.Z., Bhatt, D.L., 2020. Increased prevalence of myocardial injury in patients with SARS-CoV-2 viremia. Am. J. Med. S0002-9343 (20), 30933-30935. https://doi.org/10.1016/j.amjmed.2020.09.046.
- Simoneschi, D., Simoneschi, F., Todd, N.E., 2014. Assessment of cardiotoxicity and effects of malathion on the early development of zebrafish (Danio rerio) using computer vision for heart rate quantification. Zebrafish 11, 275–280.
 Singer, A.W., Jaax, N.K., Graham, J.S., McLeod Jr., C.G., 1987. Cardiomyopathy in
- Soman and sarin intoxicated rats. Toxicol. Lett. 36, 243-249.
- Smith, E.G., Gordon, C.J., 2005. The effects of Chlorpyrifos on blood pressure and temperature regulation in spontaneously hypertensive rats. Basic Clin. Pharmacol. Toxicol, 96, 503-511.
- Sungkaworn, T., Chatsudthipong, V., 2011. Oxidative stress increases angiotensin receptor type I (AT₁R) responsiveness by inducing receptor clustering. FASEB J. 25 https://doi.org/10.1096/fasebj.25.1_supplement.831.4, 831.4-831.4.
- Taira, K., Aoyama, Y., Kawamata, M., 2006. Long QT and ST-T change associated with organophosphate exposure by aerial spray. Environ. Toxicol. Pharmacol. 22, 40-45.
- Tang, N., Li, D., Wang, X., Sun, Z., 2020a. Abnormal coagulation parameters are associated with poor prognosis in patients with novel coronavirus pneumonia. J. Thromb. Haemost. 18, 844-847.
- Tang, N., Li, D., Wang, X., Sun, Z., 2020b. Abnormal coagulation parameters are associated with poor prognosis in patients with novel coronavirus pneumonia. J. Thromb. Haemost. 18, 844-847.
- Taromsari, M.R., Badsar, A., Aghajankhah, M., Poor, M.A., Porkar, N.F., Karkan, M.F., 2013. The study of electrocardiographic findings in patients with organophosphate poisoning. Iran. J. Toxicol. 6, 751-756.

- Tipnis, S.R., 2000. A human homolog of angiotensin-converting enzyme. Cloning and functional expression as a captopril-insensitive carboxypeptidase. J. Biol. Chem. 275, 33238-33243.
- Tryphonas, L., Veinot, J.P., Clement, J.G., 1996. Early histopathologic and ultrastructural changes in the heart of Sprague-dawley rats following administration
- of Soman. Toxicol. Pathol. 24, 190–198. Tsai, C.Y., Chang, A.Y., Chan, J.Y., Chan, S.H., 2014. Activation of PI3K/Akt signaling in rostral ventrolateral medulla impairs brain stem cardiovascular regulation that underpins circulatory depression during mevinphos intoxication. Biochem. Pharmacol. 88, 75-85.
- Varga, Z., Flammer, A.J., Steiger, P., Haberecker, M., Andermatt, R., Zinkernagel, A.S., Mehra, M.R., Schuepbach, R.A., Ruschitzka, F., Moch, H., 2020. Endothelial cell infection and endotheliitis in COVID-19. Lancet 395 (10234), 1417–1418.
- Velmurugan, G., Venkatesh Babu, D.D., Ramasamy, S., 2013. Prolonged monocrotophos intake induces cardiac oxidative stress and myocardial damage in rats. Toxicology 307, 103-108.
- Verdecchia, P., Cavallini, C., Spanevello, A., Angeli, F., 2020. The pivotal link between ACE2 deficiency and SARS-CoV-2 infection. Eur. J. Intern. Med. 76, 14-20.
- Wallukat, G., Nissen, E., Morwinski, R., Müller, J., 2000. Autoantibodies against the beta-and muscarinic receptors in cardiomyopathy. Herz. 25, 261–266.
- Wang, D., Hu, B., Hu, C., Zhu, F., Liu, X., Zhang, J., Wang, B., Xiang, H., Cheng, Z., Xiong, Y., Zhao, Y., Li, Y., Wang, X., Peng, Z., 2020. Clinical characteristics of 138 hospitalized patients with 2019 novel coronavirus-infected pneumonia in Wuhan, China. JAMA. 323, 1061-1069. https://doi.org/10.1001/jama.2020.158.
- Wang, L., 2020. C-reactive protein levels in the early stage of COVID-19. Med. Mal Infect. 50, 332–334.
- Wang, M., Zhang, J., Jiang, L.Q., Spinetti, G., Pintus, G., Monticone, R., Kolodgie, F.D., Virmani, R., Lakatta, E.G., 2007. Proinflammatory profile within the grossly normal aged human aortic wall. Hypertension 50, 219-227.
- Watanabe, Y., Itoh, T., Shiraishi, H., Maeno, Y., Arima, Y., Torikoshi, A., Namera, A., Makita, R., Yoshizumi, M., Nagao, M., 2013. Acute effects of a sarin-like organophosphorus agent, bis(isopropyl methyl)phosphonate, on cardiovascular parameters in anaesthetized, artificially ventilated rats. Toxicol. Appl. Pharmacol.
- Widmer, R.J., Lerman, A., 2014. Endothelial dysfunction and cardiovascular disease. Glob. Cardiol. Sci. Pract. 2014, 291-308.
- Wolfler, A., Mannarino, S., Giacomet, V., Camporesi, A., Zuccotti, G., 2020. Acute myocardial injury: a novel clinical pattern in children with COVID-19. Lancet Child Adolesc. Health 4, e26-e27.
- Wollert, K.C., Kempf, T., Peter, T., Olofsson, S., James, S., Johnston, N., Lindahl, B., Horn-Wichmann, R., Brabant, G., Simoons, M.L., Armstrong, P.W., Califf, R.M., Drexler, H., Wallentin, L., 2007. Prognostic value of growth-differentiation factor-15 in patients with non-ST-elevation acute coronary syndrome. Circulation 115, 962-971
- Worek, F., Kleine, A., Falke, K., Szinicz, L., 1995. Arrhythmias in organophosphate poisoning: effect of atropine and bispyridinium oximes. Arch. Int. Pharmacodyn. Ther. 329, 418-435.
- Wu, X., Xie, W., Cheng, Y., Guan, Q., 2016. Severity and prognosis of acute organophosphorus pesticide poisoning are indicated by C-reactive protein and
- copeptin levels and APACHE II score. Exp. Ther. Med. 11, 806–810. Yamazaki, T., Komuro, I., Yazaki, Y., 1999. Role of the renin–angiotensin system in cardiac hypertrophy. Am. J. Cardiol. 83, 53H-57H.
- Yang, W., Liu, Z., Xu, Q., Peng, H., Chen, L., Huang, X., Yang, T., Yu, Z., Cheng, G., Zhang, G., Shi, R., 2017. Involvement of vascular peroxidase 1 in angiotensin IIinduced hypertrophy of H9c2 cells. J. Am. Soc. Hypertens. 11, 519-529.e1.
- Yavuz, T., Altuntas, I., Delibas, N., Yildirim, B., Candir, O., Corâ, A., Karahan, N. Ibrisim, E., Kutsal, A., 2004. Cardiotoxicity in rats induced by methidathion and ameliorating effect of vitamins E and C. Hum. Exp. Toxicol. 23, 323-329.
- Yavuz, Y., Yurumez, Y., Ciftci, I.H., Sahin, O., Saglam, H., Buyukokuroglu, M., 2008. Effect of diphenhydramine on myocardial injury caused by organophosphate poisoning. Clin. Toxicol. (Phila) 46, 67-70.
- Yu, Y., Yang, Y., Zhao, X., Liu, X., Xue, J., Zhang, J., Yang, A., 2017. Exposure to the mixture of organophosphorus pesticides is embryotoxic and teratogenic on gestational rats during the sensitive period. Environ. Toxicol. 32, 139-146.
- Yurumez, Y., Yavuz, Y., Saglam, H., Durukan, P., Ozkan, S., Akdur, O., Yucel, M., 2009. Electrocardiographic findings of acute organophosphate poisoning. J. Emerg. Med. 36, 39-42.
- Zafiropoulos, A., Tsarouhas, K., Tsitsimpikou, C., Fragkiadaki, P., Germanakis, I., Tsardi, M., Maravgakis, G., Goutzourelas, N., Vasilaki, F., Kouretas, D., Hayes, A., Tsatsakis, A., 2014. Cardiotoxicity in rabbits after a low-level exposure to diazinon, propoxur, and chlorpyrifos. Hum. Exp. Toxicol. 33, 1241-1252.
- Zaninotto, M., Mion, M.M., Padoan, A., Babuin, L., Plebani, M., 2020. Cardiac troponin I in SARS-CoV-2-patients: the additional prognostic value of serial monitoring. Clin. Chim. Acta 511, 75-80.
- Zbinden, G., Grimm, L., 1985. Thrombogenic effects of xenobiotics. In: Chambers, P.L., Cholnoky, E., Chambers, C.M. (Eds.), Receptors and Other Targets for Toxic Substances. Arch. Toxicol. Springer, Berlin, Heidelberg, p. 8. https://doi.org/ 10.1007/978-3-642-69928-3_19.
- Zheng, Y.Y., Ma, Y.T., Zhang, J.Y., Xie, X., 2020. COVID-19 and the cardiovascular system. Nat. Rev. Cardiol. 17, 259-260.
- Zhou, W., Chen, C., Chen, Z., et al., 2018. NLRP3: A novel mediator in cardiovascular disease. J Immunol Res 2018, 5702103.
- Zima, A.V., Mazurek, S.R., 2016. Functional impact of ryanodine receptor oxidation on intracellular calcium regulation in the heart. Rev. Physiol. Biochem. Pharmacol. 171,



Contents lists available at ScienceDirect

Ecological Informatics

journal homepage: www.elsevier.com/locate/ecolinf





Zooplankton community of Bakreswar reservoir: Assessment and visualization of distribution pattern using self-organizing maps

Arnab Banerjee ^{a,*}, Nabyendu Rakshit ^b, Moitreyee Chakrabarty ^c, Swagata Sinha ^d, Sinchan Ghosh ^a, Santanu Ray ^e

- ^a Agricultural and Ecological Research Unit (AERU), Biological Sciences Division, Indian Statistical Institute, Kolkata, West Bengal, India
- ^b Department of Zoology, Guskara Mahavidyalaya, West Bengal, India
- ^c Post-graduate Department of Conservation Biology, Durgapur Government College, Durgapur, West Bengal, India
- ^d Systems Ecology & Ecological Modelling Laboratory, Department of Zoology, Visva-Bharati University, Santiniketan, West Bengal, India
- ^e Kerala University of Digital Sciences Innovation and Technology, Thiruvananthapuram, Kerala, India

ARTICLE INFO

Keywords: Kohonen maps Unsupervised learning Freshwater zooplankton Freshwater reservoir Community pattern

ABSTRACT

Self-organizing maps, otherwise known as Kohonen-maps, are one form of unsupervised artificial neural networks that can produce two-dimensional plots from multidimensional data. This tool is especially useful in community pattern analyses and has been previously used in spatial pattern analysis with different perspectives. The present study aims to find zooplankton's community pattern in the Bakreswar reservoir ecosystem. Bakreswar reservoir is a freshwater ecosystem in the Birbhum district of West Bengal, India. The reservoir is primarily used to supply freshwater to the Bakreswar thermal power plant. However, the local villages around the reservoir depend on it for drinking water and fishing sustenance. The data used in this study was collected over two years from three different stations. Thus, in addition to describing the spatial pattern of community distribution of zooplankton groups, the temporal variation was also studied. It is observed in the study that the four major groups of zooplankton - Copepoda, Cladocera, Ostracoda, and Rotifera - react differently to the different environmental attributes. Primarily directed by the physical environmental factors, the effect of the chemical factors on the patterning is also evident from the study. Copepods are the dominant group in the system, closely followed by cladocerans and rotifers. But this observation changes at different stations and throughout the study period. The temperature profiles of the reservoir primarily direct the occurrence of ostracods and rotifers, whereas cladocerans and copepods are inclined more towards a chemical factor directive. Rotifers are dominant in the monsoon, whereas the post-monsoon and winter seasons show an increased presence of copepods and cladocerans. The overall observation that the reservoir's water quality is good, and the trophic structure is healthy is in accordance with previous studies as well.

1. Introduction

One of the significant goals of ecology as a discipline is the study of system-level organizations instead of the organism as an individual (Odum and Barrett, 1971). Comparable transcending or functional processes (e.g., energetics, evolution, diversity, and so on) can be observed through different levels of the organization, starting from the cellular level and continuing to the ecosphere (Barrett et al., 1997). However, there are marked differences in the holistic properties of such organizations compared to the individual component properties. A holistic hierarchical organization often gives rise to newer emergent

(non-reducible) properties that cannot be explained simply by studying components only at that particular organization level (Odum and Barrett, 1971). Hence, it often becomes necessary to extend ecological studies at a community level to analyze the different controls of feedback mechanisms regulating their dynamicity. These controls are often loosely implemented at these levels – a characteristic property termed homeorhesis (Barrett et al., 1997; Odum and Barrett, 1971).

Community patterns vary with perturbations in the environmental composition; thus, it is an important aspect that might significantly impact the system's health in general (Hawkes, 1979). Community function largely depends on community structure and organization

E-mail address: aranya.arnab@gmail.com (A. Banerjee).

^{*} Corresponding author.

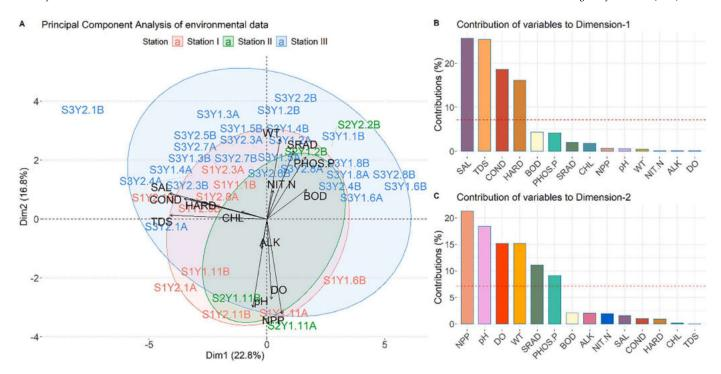


Fig. 6. Figure representing (A) PCA biplot for Env-data, (B) and (C) contribution of variables to dimensions 1 and 2 respectively for Env-data PCA.

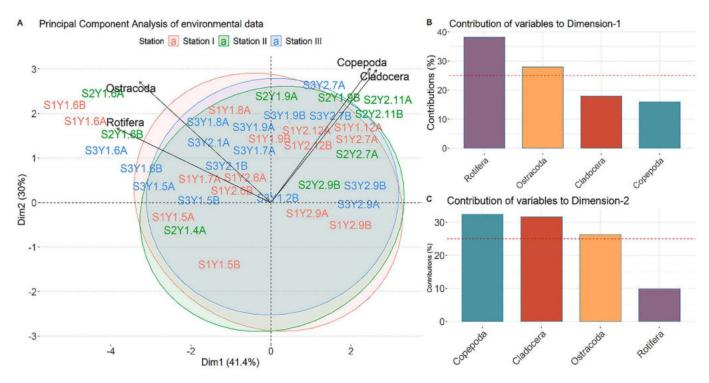


Fig. 7. Figure representing (A) PCA biplot for Zoop-data, (B) and (C) contribution of variables to dimensions 1 and 2 respectively for Zoop-data PCA.


descriptors are highly correlated among themselves. Four prime zooplankton groups – Copepoda, Cladocera, Rotifera, and Ostracodawere collected over two years alongside environmental variable data. Before applying clustering and SOM workflow, this data was subjected to different tests, including correlation analysis, PCA, and collinearity tests. Results of correlation analysis (Figs. 3, 4, and 5) and PCA (Figs. 6 and 7) show a clear spatial ordination among the three stations.

Correlation analysis revealed that the different environmental factors have different effects on the distribution of zooplankton and,

consequently, on their community structure. Figs. 3, 4, 15, and 17 and Table 3 establish that the factors (chemical) responsible for characterizing the data points are primary production, dissolved oxygen, alkalinity, salinity, nitrates, phosphates, and total dissolved solids. Solar irradiation and water temperature are the most important physical attributes, followed by air temperature and humidity. However, the latter two factors have been excluded from the final analyses following VIF extraction and adjustment. The atmospheric or air temperature had a high positive intercorrelation with water temperature. Hence, this

- Vesanto, J., Alhoniemi, E., 2000. Clustering of the self-organizing map. IEEE Trans.
- Neural Netw. 11, 586–600. https://doi.org/10.1109/72.846731.
 Vijanen, M., Holopainen, A.-L., Rahkola-Sorsa, M., Avinsky, V., Ruuska, M., Vijahen, M., Holopanien, A.-L., Rankola-Sofsa, M., Avinsky, V., Rutska, M.,
 Leppänen, S., Rasmus, K., Voutilainen, A., 2009. Temporal and spatial heterogeneity of pelagic plankton in Lake Pyhäselkä, Finland. Boreal Environ. Res. 14, 903–913.
 Wehrens, R., Kruisselbrink, J., 2018. Flexible self-organizing maps in kohonen 3.0.
 J. Stat. Softw. 87 https://doi.org/10.18637/jss.v087.i07.
 Wickham, H., Averick, M., Bryan, J., Chang, W., McGowan, L., François, R.,
- Grolemund, G., Hayes, A., Henry, L., Hester, J., Kuhn, M., Pedersen, T., Miller, E., Bache, S., Müller, K., Ooms, J., Robinson, D., Seidel, D., Spinu, V., Takahashi, K.,
- Vaughan, D., Wilke, C., Woo, K., Yutani, H., 2019. Welcome to the Tidyverse. J. Open Source Softw. 4, 1686. https://doi.org/10.21105/joss.01686. Wicklum, D., Davies, R.W., 1995. Ecosystem health and integrity? Can. J. Bot. 73,
- 997–1000
- Wiegand, T., Moloney, K., 2013. A Handbook of Spatial Point Pattern Analysis in Ecology.
 Yang, Y.F., Huang, X.F., Liu, J.K., 1998. Long-term changes in crustacean zooplankton
- and water quality in a shallow, eutrophic Chinese lake densely stocked with fish. Hydrobiologia 391, 195-203.

VOLUME 8 ISSUE 2 2022 ISSN 2454-3055



Forum for Biological and Environmental Sciences

Published by Saran Publications, India



International Journal of Zoological Investigations

Contents available at Journals Home Page: www.ijzi.net
Editor-in-Chief: Prof. Ajai Kumar Srivastav
Published by: Saran Publications, Gorakhpur, India



Assessment of Groundwater and Surface-Water Resources of Gushkara in Purba Bardhaman (West Bengal, India) using the Water Quality Index

Roy Aparnita Nandi¹ and Paramanik Manas^{2*}

- ¹Department of Zoology, Gushkara Mahavidyalaya, Gushkara 713128, India
- ²Epidemiology, Vector Biology and Environmental Monitoring Research Units, Entomology Laboratory, Department of Animal Science, Kazi Nazrul University, Asansol, Paschim Bardhaman 713340, West Bengal, India

Received: 27th October, 2022; Accepted: 3rd December, 2022; Published online: 12th December, 2022

https://doi.org/10.33745/ijzi.2022.v08i02.098

Abstract: Survival of life on earth indispensably depends on water. Population explosion and its consequences resulted in the usable water sources being unusable in many regions. Regular monitoring of water quality becomes necessary to protect public health. The present study aimed to evaluate the water quality status of various water resources of Gushkara (West Bengal, India). The result showed that the status of the water quality index (WQI) of the studied surface-water sources is 'poor' or 'very poor' (ranges 50.582 - 87.969) whereas the groundwater and municipal water supply are rather safer (ranges 15.804 - 36.210). There is also an indication of faecal coliform contamination in surface-water sites. Overall water quality is better in winter than other two seasons. Some parameters in surface-water crossed the recommended level while some reached near that level. So immediate attention is necessary to rectify the situation.

Keywords: Water Quality Index, Ground and surface-water, Seasonal variation, Gushkara, Coliform

Citation: Roy Aparnita Nandi and Paramanik Manas: Assessment of groundwater and surface-water resources of Gushkara in Purba Bardhaman (West Bengal, India) using the Water Quality Index. Intern. J. Zool. Invest. 8(2): 814-817, 2022.

https://doi.org/10.33745/ijzi.2022.v08i02.098



This is an Open Access Article licensed under a Creative Commons License: Attribution 4.0 International (CC-BY). It allows unrestricted use of articles in any medium, reproduction and distribution by providing adequate credit to the author (s) and the source of publication.

Introduction

The amazing diversity of plants and animals on the globe is directly influenced by the sources of water. Today humans literally reached all the corners of the globe and explored all the possible places for establishing new habitats and activities. In the process, they explored and exploited almost all the resources of water. Most sources of

freshwater are polluted to various degrees today and become unsuitable for their desired uses.

Globally, billions of people suffer and lose their lives every year from water-borne diseases (WHO, 2022). Standard drinking and usable groundwater and surface-water resources becoming scanty due to their indiscriminate unscientific use and

^{*}Corresponding Author

immediate attention (Mukherjee and Paramanik, 2022). The present study was conducted to understand the degree of water pollution, usability, and its seasonal variation at Gushkara. Analysis showed that the water parameters of the studied surface-water (ponds) are near or crossing the permissible limits in many cases. Contaminations from daily use, domestic, municipal, and/or agricultural sources are evident. Parameters of the groundwater (tube well and well) and the municipal supply are rather within safe limits. People use pond water for bathing, washing, and other domestic purposes, sometimes for drinking. WQI recommends immediate attention to the surface-water sources of the area.

Acknowledgements

The authors are grateful to the Aikatan Development Society, Gushkara for their support.

References

Addisie MB. (2022) Evaluating drinking water quality using water quality parameters and esthetic attributes. Air Soil Water Res. 5: 1-8.

- APHA. (2012) Standard methods for the examination of water and wastewater. 22nd edition. American Public Health Association, Washington.
- Kushwaha GJ, Pandey SM and Kumar P. (2022) Water quality assessment of river Kuwano, Basti (U.P.), using WQI and pollution indices. Ecol Environ Conserv. 28(3): 1576-1583.
- Mukherjee S and Paramanik M. (2022) Impact of Durga idol immersion on water bodies with early and late removal of idols in Asansol, West Bengal, India. Intern J Zool Invest. 8(1): 152-161.
- Paramanik M, Bhattacharjee I and Chandra G. (2012) Studies on breeding habitats and density of postembryonic immature filarial vector in a filarial endemic area. Asian Pacific J Tropical Biomed. 2(3): S1869-S1873.
- Sharma M and Vyas V. (2022) Seasonal assessment of faecal contamination in groundwater in rural areas of Goharganj, district Raisen (Madhya Pradesh), India. Ecol Environ Conserv. 28: S173-S178.
- Tyagi S, Sharma B, Singh P and Dobhal R. (2013) Water quality assessment in terms of water quality index. Am J Water Resour. 1(3): 34-38.
 - WHO. (2022) Drinking-water. https://www.who.int/news-room/fact-sheets/detail/drinking-water.

Economic Affairs, Vol. 67, No. 05, pp. 745-751, December 2022

DOI: 10.46852/0424-2513.5.2022.8



Research Paper

Multidimensional Deprivation: Cross-District Insights in West Bengal

Papita Dutta*1 and Supravat Bagli²

¹Gushkara Mahavidyalaya, Gushkara, Purba Bardhaman, West Bengal, India

Received: 23-08-2022 **Revised:** 24-11-2022 **Accepted:** 05-12-2022

ABSTRACT

This study explores the intensity and inequality of multidimensional deprivation (MD)across the districts of West Bengal, a north-eastern state in India. The measure of MD covers the dimensions of Knowledge, Health and Living condition with the respective indicators. We have clustered the districts in accordance with the selected indicators. An attempt has also been taken to gauge the inequality for deprivation indicators and for multidimensional deprivation index (MDI) applying the class of Atkinson measures. This study has used the data published by Directorate of Population Census of India 2011. It is reported that value of MDI ranges from 0.013 to 0.675 across the districts in West Bengal. Purulia is the most deprived district followed by Jalpaiguri, Maldah. On the other hand, Kolkata is the least deprived among the districts preceded by North 24 Parganas, Purba Mendinipur. The cluster analysis reveals that Kolkata is the distinct from the other districts of West Bengal. It is found that Darjeeling district and Jalpaiguri district form two separate clusters. The districts of Dakshin Dinajpur, Murshidabad, Uttar Dinajpur, Maldah, Birbhum, Bankura and Purulia are similar in terms of the indicators of multidimensional deprivation. The districts of West Bengal are, of course, not highly diverse in terms of multidimensional deprivation. However, inequality for MDI is higher than that for HDI of the districts.

HIGHLIGHTS

- Average value of multidimensional deprivation index for the districts in West Bengal is 0.42 with range 0.013 to 0.675. Purulia is the most deprived district in West Bengal followed by Jalpaiguri, Maldah, Uttar Dinajpur
- Geographical closeness of the districts in West Bengal does not ensure the closeness of the districts in respect of the socio-economic deprivation indicators.
- **10** The districts of West Bengal are not highly diverse in terms of multidimensional deprivation.

Keywords: Cluster Analysis, multidimensional deprivation index, normalized inverse euclidian distance, population census

The well-being of a person is best seen as an index of the person's functionings (Sen, 1987). Deprivation may be viewed as the failure to achieve the socially desirable functionings of the person. Personal achievement of functionings depends on many factors. Thus, deprivation of an individual or a community or a region is associated with the multiple aspects like health, education and access to descent living condition. India has some flagship programs like Pradhan Mantri Jan Dhan Yojana (PMJDY),

Swarnajayanti Gram Swarojgar Yojana (SGSY), National Rural Employment Guarantee Scheme (NREGS), Public Distribution System, Universal Health programmes to smooth the achievement of functionings of the common people. Despite

How to cite this article: Dutta, P. and Bagli, S. (2022). Multidimensional Deprivation: Cross-District Insights in West Bengal. Econ. Aff., 67(05): 745-751.

Source of Support: None; Conflict of Interest: None



²Presidency University, Kolkata, India

^{*}Corresponding author: pdutta.economics@gmail.com (ORCID ID: 0000-0002-3068-5843)



where ε denotes the inequality aversion parameter, n stands for number of districts (19), x_i stands for the i^{th} indicator or index of deprivation. μ denotes the mean of x_i . The value of ε ranges from 1 indicating no preference for equality to minus infinite indicating extreme preference for equality. In this study the values of ε = 0.5, 0 and -1 have been considered for measuring inequality of the indicators and indices under consideration.

The data for the indicators of multidimensional deprivation for the districts in West Bengal have been collected from Population Census Report 2011, Government of India. Data for HDI of the district have been collected from West Bengal Human Development report, 2004, the Government of West Bengal. We have considered all the districts in West Bengal during the census year 2011 and census data for studying the intensity and inequality in multidimensional deprivation.

RESULTS AND DISCUSSION

Table 2 displays the descriptive statistics of the indicators and indices of MDI. Average illiteracy rate of the districts in West Bengal is 25.14 per cent in 2011which varies from 12.98 per cent to 49.93 per cent across the districts. In West Bengal 52.9 per cent households have no access to banking facilities. Median value of this indicator tells us that in half of the districts, 57 per cent or more households are deprived of banking facilities. Thus financial illiteracy is a serious deprivation among the districts of West Bengal. Although, intensity of financial illiteracy is higher than that of academic

illiteracy, relative dispersion of financial illiteracy is lower than that of illiterate populations across the districts. We observe that in average 41.46 per cent households of the districts in West Bengal collect drinking water from unsafe source. Percentage of households having access to unsafe source of drinking water is highest in Darjeeling followed by Jalpaiguri and Purulia and it is lowest in South 24 Parganas district. There is a wide variation across the districts in terms of access to safe source of drinking water. Average percentage of households without improved sanitation facility in the districts of West Bengal is 46.22 per cent. We have observed that 88 per cent of households in Purulia district, which is highest among the districts in West Bengal, do not have access to improved sanitation. Access to improved sanitation is the highest in the district of Kolkata. In average 11.16 per cent households of the districts in West Bengal live in dilapidated house. It varies from 2.6 per cent to 16.6 per cent across the districts. In majority of the districts more than half of the households have no electricity or solar energy for lighting.

It is saddening that 82 per cent households of the districts in West Bengal have no access to improved fuel for cooking which ranges from 33 to 94 per cent. However, only 23 per cent households in average of the districts have no census assets. Thus poverty in terms of asset holding is not so serious in the districts of West Bengal. Therefore, from the analysis of individual indicator is it not sufficient to determine the relative position of the districts. We need a comprehensive index which covers multiple

Table 2: Description of the indicators of Deprivations in the districts of West Bengal


Indicators(%) /Index	Mean	Median	SD	CV	Skew	Max	Min
Illiterate population	25.14	25.03	8.05	32.04	0.34	40.93	12.98
Households having no access to banking facility	52.90	57.00	13.56	25.63	-0.44	73.50	16.20
Households use unsafe source of drinking water	14.46	8.20	15.67	108.34	2.03	60.10	2.60
Households have no improved sanitation facility	46.22	44.30	24.60	53.23	0.02	88.20	5.10
Households live in dilapidated residence	11.16	11.40	3.45	30.95	-0.74	16.60	2.60
Households have no access to electricity or solar power for lighting	46.59	50.60	19.18	41.16	-0.74	71.70	2.20
Households use dirty fuel for cooking	82.52	90.30	15.79	19.13	-0.83	94.30	33.80
Households do not have census asset		23.40	8.39	35.82	-1.93	36.30	3.60
HDI	0.58	0.60	0.09	14.94	0.33	0.78	0.45
MDI	0.42	0.46	0.17	39.80	-0.68	0.68	0.013

Source: Authors' computation.



Indian Journal of Yoga Exercise & Sport Science and Physical Education

journal homepage: www.jyesspe.in



Discussion

THE IMPACT OF RECREATIONAL GAMES IN OUR SOCIETY

Dr. Manisha Mondal

Associate Professor, Dept. of Physical Education, Gushkara Mahavidyalaya, Guskara, Purba Bardhaman

ARTICLE INFO

Article history: Received: 15th December, 2022 Received in revised form 17th December, 2022 Accepted 29st December, 2022 Available online: 4th January, 2023

Keywords: Recreational games, physical fitness, society.

ABSTRACT

Recreational Games are these activities where the primary purpose of the activity in participation, with related goals of improved physical fitness, for and social involvement often prominent. It is less stressful, both physically nd mentally on the participants. These are lower expectations regarding both performance and commitment to the sports in the recreational games in one of the most important area and it also create positive inter-relationship to every person. Recreational games are often done for enjoyment, amusement or pleasure and are considered to be 'fun'. In our busy schedule, recreational games gives us oxygen and in this way our new generation can explore many things for the development of society.

Introduction

The significance of the saying has increased many and various side in today's fast life and competitive world where students are forced by both their guardians and the conglomerate of society and situations as a whole to devote increasing hours in academic study whether theoretical or practical and knowledge enhancing activities, so that they can stay ahead in the rat race. Add to that the present way of life where people mostly stay in small nuclear families and with parents working the viability of our own home as a pace where we can have recreational time has diminished.

Recreation and Recreational Games

Recreation is the refreshment of strength and spirit after wine. It is also leisure time activity. The "need to do something for recreation", is an essential element of human biology and psychology when we continue doing a work or performing an activity regularly and continuously for some hours, it gives us physical and mental fatigue and strain. Recreational activity relieves us of the feeling of fatigue, restores our energy and

promote a sense of joy. Without recreation, life would be dull and miserable. Leisure activities mood, reduce stress and enhance a sense of wellness. In an increasingly complex world, more and more people are placing a high value on achieving the feelings of relaxation and peacefulness that contact with nature, recreation and exposure to natural open spaces bring. Recreational game involves participants in which the main function in providing fun and entertainment to participant. Recreational is a source of joy and provide relaxation for one's body and mind. Recreational games playing a very important role for all over age groups. The quality of life is determined with objective factors and also with subjective perception of factors which influence human life. Recreational actively play a very important role in subjective well-being because they provide opportunities to meet life values and needs. Through participation in leisure activities people build social relationships, feel positive emotions, acquire additional skills and knowledge and therefore improve their quality of live. Both physical & psychological benefits of leisure times with reduced level of stress, anxiety and depression,

Email:

DOI: https://doi.org/10.58914/ijyesspe.2022-7.1-2.4

improved mood and higher levels of positive emotions. Engaging in recreational activities can also lower blood pressure and heartbeat. It can improve the mental health of individuals and have the significance of regulating the body and mind, alleviating the stress of life and providing a pleasant experience. It encourages people to experience freedom, which often leads to feeling of control, competence and improved self-esteem. Engaging in pleasurable activities stimulate the production of neurochemicals that in turn improve physical health.

Physical Activity and Recreational Games

Exercise is a body activity than enhances or maintains physical fitness and overall health and wellness. It is performed for various reasons, to aid growth improve strength, develop muscles and the cardiovascular system, weigh loss or maintenance, improve health or simply for enjoyment. Recreational game takes most important place in our present and future life. We all know that leading an active life style in good for us. If you participate regular moderate physical activity – running, jumping, throwing, walking you can expect to enjoy numerous health & social benefits, including:

- Encourage social inter-relationship
- Improve concentration and learning
- Increase personal confidence and self-awareness
- Reduce feelings of depression and anxiety
- Enhance self-esteem
- Improve quality of life
- Improve a more positive educational environment
- Reduction of antisocial behavior

Those who are engaging different types of physical activity and recreational games, they have less time to enjoy the negative or unnecessary situation. All time they think the positive effects of society and try to increase the awareness of different types of values in human mind. Recreational games are developing a good mental attitude, which is very much essential in our positive thinking. Emotion, both happy and sad, can effect cognitive functionary along with your energy level and other aspects of your physical performance. On the other hand recreational game improves the life skill such as:

- Focus and self-control
- Critical thinking and problem solving
- Empathy & perspective taking
- Patience and confidence
- Communication & listening
- Creativity and connecting ideas

It also helps in boosting memory as there is more practical experience and the information can be soaked up wholly by the brain in a fresher and fascinating.

Group games and individual games are also helps moral development of students. One way to encourage moral development to teach students to play fairly. In educational situation moral development plays an important role for the future endeavor of every human being.

It also enhances peer relationship and inter-personal skills. Student can also excel in areas other than academic where they have an interest. Recreational activity can give a chance to discover talents other than academic excellence which can tater help on the career and life as a whole.

Conclusion

Without any doubt it can be said that recreational activities help in overall development of a student's physical, mental, social and emotional. Recreational activity is not only helps to gather knowledge but also to use it ethically to lead a healthy and better life in future. It teaches one to think with reason and line with more practical approach to life. It also enhances ones all round development, thus helping to achieve success in on endeavours.

Reference

- 1. Kumar S, "Minor Games", Khel Sahitya Kendra, New Delhi, 2014
- 2. Sendhil R, "Sociology in Sports", Sports Publication, New Delhi, 2014
- 3. Bhusan V, Sachdeva DR, "An Introduction to Sociology", Kitab Mahal, Allahabad, 2010
- 4. Mishra SC, "Recreational Physical Education", Sports Publication, New Delhi, 2006
- 5. Bucher CA, "Foundation of Physical Education, London, The C.V. Mosby Co., St. Louis Torranto, 1983

ROCK PERBLES

MARCH - 2023 ● Vol. XXVII ● No. I





A Peer-Reviewed Journal of Arts & Humanities UGC - CARE listed vide Sl. No. 307, Gr. I March - 2023 * Vol. XXVII * No. I

Chief-Editor

Rtn. Udaya N. Majhi, D. Litt

Board of Editors

Dr. R. Sheela Banu, Sri Gobinda Sahoo. Dr. Chitta R. Bhoi, Dr. Abanikanta Dash Dr. Prakash Bhadury

Managing Editor

Ms. Namita Sutar

Design & Layout

Sri Hemanta Kr. Patra. Jajpur Town Print-Tech Offset Press, Bhubaneswar

Cover Art

Kala Ratn Sonjaye Maurya, Mumbai, Maharastra.

Correspondence Address ·

Head Office: NARANPUR, Post: KODANDAPUR, Via: DEVIDWAR Dist.: JAJPUR, ODISHA, INDIA, PIN Code-755007

Regd. Office: Plot No: 2642/3054/3130, Ogalopada, Post - Janla, PS: Infovalley, Bhubaneswar, Odisha-752054

e-mail: rockpebbles2007@rediffmail.com / rockpebbles2010@gmail.com

website: www.rockpebblesindia.com

Cell - 9437009135 / 9437449490, WhatsApp-9861012630 / 7978238911

Liquidity in Metropolitan City: A Study of Rohinton Mistry's Fiction	
Alka Nanda Amethia & Mohd Rafi	133
Raja Rao as a Conscious Artist with a Definite Literary and Artistic	
Creed Interpreting Indian Thought and Culture in his The Cat and Shakespeare	
S. Chelliah	141
Alice Walker's Projection of Self-affirmation and Critiquing of Black	
Community and Sexist Racism in <i>The Color Purple</i> and <i>Meridian</i> :	
A Brief Appraisal	
Joshiha Bell J.B. & S. Chelliah	146
Use of Parables in the New Testament : A Note in Theme and Style	
N. Kaushi Reddy	151
Bharathi Mukherjee's Picturization of the Conflict between	
'the Native & the Alien' and 'the Self and the Other': A Brief Analysis	
M. Parvatha Varthini & C. Ramya	156
Phililp Roth's Fiction as Reflecting the Dilemma of the Jews	
in America with a Focus on the Anxieties, Tension and Problems	
of the Jewish American Life: A Note	
C. Ramya	162
Bertrand Russell as a Great Champion of Human Individuality,	
a Fighter against Social Evils through his Profound Philosophical Thought	
N. Padmapriyadharshini	168
Projection of Themes, Characters and Incidents in Barbara Kingsolver's	
The Lacuna : An Appraisal	
N.S Jeeva & P.V Annie Gladys	172
Feminist with a Commitment as the Unique Quality of Meridian: An Appraisal	
Joshiha Bell J.B.	178
Bertolt Brecht: A Dramatist of Remarkable Accomplishment and Human	
Predicament in <i>Mother Courage and Her Children</i> : A Note	
S. Sujitha	182
Delayed Love Caused by Circumstances as Reflected in Jane Austen's	
Pride and Prejudice	
M. Kalaivani	186
Robert Frost's Poetry: A Study	
Suresh S.B.	192
Depiction of Priestess in Tombs of Atuan – A Critical Study	
Shweta Patil & P. Kannan	196
Dr. B.R. Ambedkar: A Champion of Human Rights	
Saroj Kumar Sarkar	203
An Analytical Study of <i>Life Almost Still</i> as a Campus Novel	
Gayatri Shilpi & P. Kannan	211
Woman Invincible: A Reading of Nandini Satapathy	
Tulasi Sahoo	215
Book Review	210
	218
Subscription Form	220

Gandhi, Ambedkar and Martin Luther King Junior: Three Pilgrims of Social Justice

Anand Mahanand

It is interesting to note that though the twentieth century witnessed the rise of two prominent dictators, Hitler and Mussolini, who ruthlessly suppressed their targeted people; it also gave rise to many committed leaders who fought selflessly for the emancipation of different oppressed communities. M.K. Gandhi, Dr B.R. Ambedkar and Martin Luther King Jr are good examples of these saviours. Gandhiji fought for the freedom of the Indian people and also for the emancipation of the dalits in India. Ambedkar struggled for the upliftment of the untouchables of India and Martin Luther King ir fought for the rights of the Negros in the U.S.A. Gandhiji's guiding force was the Bhagavad Gita, Ambedkar drew inspiration from Buddhism whereas Martin Luther King Jr was inspired by Christianity. Martin Luther King however was deeply inspired by Gandhiji. Ambedkar on the other hand was a critic of Gandhiji's approach to the dalits. The reason for Ambedkar's difference with Gandhiji's ideals was due to their convictions. Both Gandhiji and Ambedkar had love and concerns for the dalits but each of them had different approaches for their freedom. Gandhi believed in the goodness of hearts of human beings. He thought the oppression of the dalits would end when people listened to their conscience whereas Ambedkar was not sure of that but was convinced that laws made in favour of the oppressed would safeguard them. Gandhiji, Ambedkar and Martin Luther King all followed the path of non-violence in their respective struggles. For the title, I have taken the phrase from King's essay "Pilgrimage to Non-violence" and called these three crusaders pilgrims of non-violence. One finds a lot of similarities as well as differences among these three. In this paper, I would like to study the select writings and speeches of these leaders and explore some of the common grounds of leadership in them. I would also like to study the difference in their approach. This will hopefully help in understanding the life, ideas and activities of these three great leaders.

Keywords: Gandhiji, Ambedkar, Martin Luther King Junior, emancipation, oppression, freedom

Dr. B.R. Ambedkar: A Champion of Human Rights

Saroj Kumar Sarkar

Babasaheb Dr. B.R. Ambedkar, the Chief Architect of Indian Constitution was a scholar par excellence, a philosopher, a visionary, and a true champion of human rights. He led a number of social movements to secure human rights for the oppressed sections of Indian society. He stands as a symbol of struggle for social justice even today.

Hinduism is divided into four Varna and so many castes and sub-castes. Casteism, for hundreds of years has been a crucial problem in Indian society. It not only creates social discrimination, but brings social and economic injustice among the citizens as well. Though the very notion of *ChaturVarna* has been referred in the Rigveda but afterwards more than three thousand castes and sub-castes have come into existence after the Later Vedic Period. The Brahmin community who were educationally and economically superior to the other communities took the advantage to exploit and oppress the lower communities in course of time. The notion of Varna and caste gave birth to untouchability which is a great damnation to humanity. Dr. B.R. Ambedkar being a Dalit was victimized throughout his life by the upper caste Hindus in several times. So he fought against caste-system and Untouchability. He wanted abolition of social discrimination, torture and disgrace of Dalit. He also wanted to bring social justice in our society. His main aim was to establish equality, liberty and fraternity among the citizens of our country. He was a real humanist and social reformer, a champion of human rights.

Keywords: Human rights, Social justice, Casteism, Untouchables, Humanist Introduction:

Bhimrao Ramji Ambedkar was born in a Mahar family on 14th April, 1891. His father served in the British Indian Army at the Mhow cantonment in Central Province. Unlike most of the children of his caste, young Bhim used to go to school

scheduled caste, scheduled tribes and backward caste. He made several provisions in the form of articles in Indian constitution for development and upliftment of depressed caste.

Poona Pact and Dalits' Rights.

In 1932, British Govt. announced the formation of a separate electorate for "Depressed Classes" in the Communal Award. Gandhi fiercely opposed a separate electorate for untouchables, saying he feared that such an arrangement would divide the Hindu community. Gandhi protested by fasting while imprisoned in the Yerwada Central Jail of Poona. Following the fast, Congress politicians and activists such as Madan Mohan Malaviya and Palwankar Baloo organized joint meetings with Ambedkar and his supporters at Yerwada. On 25 September 1932, the agreement known as Poona Pact was signed between Ambedkar (on behalf of the depressed classes among Hindus) and Madan Mohan Malaviya (on behalf of the other Hindus). The agreement gave reserved seats for the depressed classes in the Provisional legislatures, within the general electorate. Due to the pact, the depressed class received 148 seats in the legislature, instead of the 71 as allocated in the Communal Award earlier proposed by British Prime Minister Ramsay MacDonald. The text uses the term "Depressed Classes" to denote Untouchables among Hindus who were later called Scheduled Castes and Scheduled Tribes under India Act 1935, and the later Indian Constitution of 1950. In the Poona Pact, a unified electorate was formed in principle, but primary and secondary elections allowed Untouchables to choose their own candidates.6

Theory of Social justice and B.R. Ambedkar

Social justice means equal social opportunities available to everyone to develop their personalities associated with equality and social rights. According to Oxford Concise Dictionary of Politics, Social Justice is an emphasis on the foundational character of justice of social life. According to Ambedkar the root cause of social injustice to the Scheduled caste and scheduled tribes is the caste system in Hindu society. He did not propound any specific definition or theory of 'Social Justice'. His thoughts are expressed through writings and speeches published posthumously. We can extract basic principles of writings and speeches of Ambedkar, through which justice can be dispensed in the society. These are:

- 1. Establishing a society where individual becomes the means of all social purposes
- 2. Establishing a society, based on equality, liberty, and fraternity
- 3. Establishing political, economic, and social democracy
- 4. Establishing democracy through constitutional measures and
- 5. Establishing democracy by breaking monopoly of upper strata on political power.⁷

Works Cited:

Sarkar, Kalyan Kumar. *Bharatiya Rastrachintar Itihas*. P.395, Shree Bhumi Publishing Company, 2008.

http://ir.unishivaji.ac.in>jspui ,(Abolition of untouchability and upliftment of the untouchables, P.39.)

Keer, Dhananjoy. Dr. B.R. Ambedkar: Life and Mission, Popular Prakashan Ltd., 2011.

Ibid.

Ibid.

Ibid

www.researchgate.net

Teltumbde, Anand. *Ambedkar and Post Ambedkar Dalit Movement*. Pune, Sugawa Prakashan, 1997.

Pylee, M V. India's Constitution, S Chand & Company Ltd. 2009.

https://www.thehansindia.com/hans/opinion/news-analysis

Mr. Saroj Kumar Sarkar, Assistant Professor, Department of Political Science, Gushkara Mahavidyalaya, Purba Bardhaman, West Bengal

RESEARCH



An exact algebraic solution of two harmonic modes coupled through the angular momentum

Swapan Mandal^{1,2} · Kartick Chandra Saha¹ · Dolan Krishna Bayen¹ · Norma Canosa² · Raul Rossignoli^{2,3}

Received: 27 January 2023 / Accepted: 1 April 2023 © The Author(s), under exclusive licence to Springer-Verlag GmbH Germany, part of Springer Nature 2023

Abstract

Starting from the Hamiltonian of two oscillators coupled through the angular momentum, we obtain the equations of motion involving the field operators for two harmonic modes. These operator differential equations of motions are found coupled to each other. The noncommuting nature of the operators are on the way for getting the exact analytical solution directly. To get rid of these problems and on the basis of physical and mathematical considerations, the solutions are assumed in terms of some constant (independent of time) coefficients. The coupled differential equations involving these coefficients are finally decoupled at the cost of fourth order differential equations. Finally, we obtain the exact analytical solutions of these coefficients and hence the field operators involving the oscillators. As an application of these solutions, we investigate the well known squeezing effects of the input coherent light interacting with the oscillators coupled through the angular momentum. It is to be remembered that we retain the nonconserving energy terms for investigating the dynamical behaviour of the oscillators coupled through the angular momentum.

1 Introduction

To explain the basic physics behind the natural phenomena, we rely on some basic models. For example, the model of a harmonic oscillator arises when a particle moves under the action of a restoring force. Perhaps the model of a harmonic oscillator is the most useful one among the physical models for the explanation of basic physics. It is because of that the model of harmonic oscillator finds huge applications

Swapan Mandal swapanvb@rediffmail.com

Kartick Chandra Saha ksahaphysan98@gmail.com

Dolan Krishna Bayen dolankrishna@gmail.com

Norma Canosa canosa@fisica.unlp.edu.ar

Raul Rossignoli rossigno@fisica.unlp.edu.ar

- Department of Physics, Visva-Bharati, Santiniketan 731235, India
- ² IFLP-CONICET and Departamento de Fisica, Universidad Nacional de La Plata, C. C. 67, 1900 La Plata, Argentina
- Argentina Comisión de Investigaciones Científicas (CIC), 1900 La Plata, Argentina

in various branches of physics. These include mechanics, spectroscopy, field theory and in the acoustics. On the other hand, we know that the real physical problems demand more beyond the model of a simple harmonic oscillator. For example, the inclusion of damping and the anharmonicities make the model of the harmonic oscillator more realistic and relevant to the physical problems. In addition to these, the demand of the physical situations are met through the model of coupled oscillators. The problem of coupled harmonic oscillators are investigated in a great way [1–19]. We find few investigation, where the coupling between the anharmonic oscillators is also studied [13–15]. The wide range of applications of the model of the coupled harmonic oscillators have attracted Physicists, chemists, mathematician and engineers. The coupled classical oscillators are useful in the studies of coupled vibrations, beats, and resonances. The infrared optical activities of dimer-like molecules are estimated by using the coupled oscillator model which is not otherwise unavailable through the usual infrared spectroscopy [1]. The coupled oscillator model is found useful for investigating quantum statistical properties of radiation field [2], coherent state propagator [3], non invariance group of many particle system [4], nonadiabatic Berry's phase, quantum entanglement and quantum teleportation [5], quantum phase [6], and in the Josephson tunneling [7]. Now, depending upon the strength of the coupling we categorize





$$\lambda_{1} = \frac{1}{2} \left[\sqrt{\left(\Omega_{1}^{2} + \Omega_{2}^{2} + 2\kappa_{1}^{2} - 2\kappa_{2}^{2}\right) + \sqrt{\left(\Omega_{1}^{2} + \Omega_{2}^{2} + 2\kappa_{1}^{2} - 2\kappa_{2}^{2}\right)^{2} - 4\left\{\left(\Omega_{1}\Omega_{2} + \kappa_{1}^{2} - \kappa_{2}^{2}\right)^{2} - 4\kappa_{1}^{2}\Omega_{1}\Omega_{2}\right\}} \right]$$

$$\lambda_{2} = \frac{1}{2} \left[\sqrt{\left(\Omega_{1}^{2} + \Omega_{2}^{2} + 2\kappa_{1}^{2} - 2\kappa_{2}^{2}\right) - \sqrt{\left(\Omega_{1}^{2} + \Omega_{2}^{2} + 2\kappa_{1}^{2} - 2\kappa_{2}^{2}\right)^{2} - 4\left\{\left(\Omega_{1}\Omega_{2} + \kappa_{1}^{2} - \kappa_{2}^{2}\right)^{2} - 4\kappa_{1}^{2}\Omega_{1}\Omega_{2}\right\}} \right]$$

$$(18)$$

By putting the value of λ_i , the Eq. (18) assume the following forms

$$\lambda_{1} = \frac{1}{2} \left[\sqrt{\left(\Omega_{1}^{2} + \Omega_{2}^{2} + 2\xi^{2}\right) + \sqrt{\left(\Omega_{1}^{2} + \Omega_{2}^{2} + 2\xi^{2}\right)^{2} - 4\left\{\left(\Omega_{1}\Omega_{2} + \xi^{2}\right)^{2} - \xi^{2}\left(\Omega_{1} + \Omega_{2}\right)^{2}\right\}}} \right]$$

$$\lambda_{2} = \frac{1}{2} \left[\sqrt{\left(\Omega_{1}^{2} + \Omega_{2}^{2} + 2\xi^{2}\right) - \sqrt{\left(\Omega_{1}^{2} + \Omega_{2}^{2} + 2\xi^{2}\right)^{2} - 4\left\{\left(\Omega_{1}\Omega_{2} + \xi^{2}\right)^{2} - \xi^{2}\left(\Omega_{1} + \Omega_{2}\right)^{2}\right\}}} \right]$$

$$(19)$$

Now, the solutions of the parameter u_i are quite straightforward and are given by

$$u_i = A_i \cos \lambda_1 t + B_i \sin \lambda_1 t + C_i \cos \lambda_2 t + D_i \sin \lambda_2 t \tag{20}$$

where i = 1, 2, 3 and 4. Now, the explicit analytical expressions for the parameter A_i , B_i , C_i , and D_i follow immediately

$$A_{1} = \frac{\xi^{2} + \Omega_{1}^{2} - \lambda_{2}^{2}}{(\lambda_{1}^{2} - \lambda_{2}^{2})}, B_{1} = -\frac{\ddot{u}_{1}(0) - i\Omega_{1}\lambda_{2}^{2}}{\lambda_{1}(\lambda_{1}^{2} - \lambda_{2}^{2})}$$

$$C_{1} = -\frac{\xi^{2} + \Omega_{1}^{2} - \lambda_{1}^{2}}{(\lambda_{1}^{2} - \lambda_{2}^{2})}, D_{1} = \frac{\ddot{u}_{1}(0) - i\Omega_{1}\lambda_{1}^{2}}{\lambda_{2}(\lambda_{1}^{2} - \lambda_{2}^{2})}$$

$$A_{2} = -\frac{i\kappa_{1}(\Omega_{1} + \Omega_{2})}{(\lambda_{1}^{2} - \lambda_{2}^{2})}, B_{2} = \frac{\ddot{u}_{2}(0) - \kappa_{1}\lambda_{1}^{2}}{\lambda_{2}(\lambda_{1}^{2} - \lambda_{2}^{2})}$$

$$C_{2} = \frac{i\kappa_{1}(\Omega_{1} + \Omega_{2})}{(\lambda_{1}^{2} - \lambda_{2}^{2})}, D_{2} = -\frac{\ddot{u}_{2}(0) - \kappa_{1}\lambda_{2}^{2}}{\lambda_{1}(\lambda_{1}^{2} - \lambda_{2}^{2})}$$

$$A_{3} = 0, B_{3} = -\frac{2i\kappa_{1}\kappa_{2}\Omega_{2}}{\lambda_{1}(\lambda_{1}^{2} - \lambda_{2}^{2})}$$

$$C_{3} = 0, D_{3} = \frac{2i\kappa_{1}\kappa_{2}\Omega_{2}}{\lambda_{2}(\lambda_{1}^{2} - \lambda_{2}^{2})}$$

$$A_{4} = \frac{i\kappa_{2}(\Omega_{1} - \Omega_{2})}{(\lambda_{1}^{2} - \lambda_{2}^{2})}, B_{4} = -\frac{\ddot{u}_{4}(0) + \lambda_{2}^{2}\kappa_{2}}{\lambda_{1}(\lambda_{1}^{2} - \lambda_{2}^{2})}$$

$$C_{4} = -\frac{i\kappa_{2}(\Omega_{1} - \Omega_{2})}{(\lambda_{2}^{2} - \lambda_{2}^{2})}, D_{4} = \frac{\ddot{u}_{4}(0) + \lambda_{1}^{2}\kappa_{2}}{\lambda_{2}(\lambda_{2}^{2} - \lambda_{2}^{2})}$$

In an identical manner, the solutions for v_i are obtained and are given by

$$v_i = A_i^{\prime} \cos \lambda_1 t + B_i^{\prime} \sin \lambda_1 t + C_i^{\prime} \cos \lambda_2 t + D_i^{\prime} \sin \lambda_2 t \quad (22)$$

where

$$A'_{1} = \frac{i\kappa_{1}(\Omega_{1} + \Omega_{2})}{(\lambda_{1}^{2} - \lambda_{2}^{2})}, B'_{1} = -\frac{\ddot{v}_{1}(0) + \kappa_{1}\lambda_{2}^{2}}{\lambda_{1}(\lambda_{1}^{2} - \lambda_{2}^{2})}$$

$$C'_{1} = -\frac{i\kappa_{1}(\Omega_{1} + \Omega_{2})}{(\lambda_{1}^{2} - \lambda_{2}^{2})}, D'_{1} = \frac{\ddot{v}_{1}(0) + \kappa_{1}\lambda_{1}^{2}}{\lambda_{2}(\lambda_{1}^{2} - \lambda_{2}^{2})}$$

$$A'_{2} = \frac{\xi^{2} + \Omega_{2}^{2} - \lambda_{2}^{2}}{(\lambda_{1}^{2} - \lambda_{2}^{2})}, B'_{2} = -\frac{\ddot{v}_{3}(0) - i\Omega_{2}\lambda_{2}^{2}}{\lambda_{1}(\lambda_{1}^{2} - \lambda_{2}^{2})}$$

$$C'_{2} = -\frac{\xi^{2} + \Omega_{2}^{2} - \lambda_{1}^{2}}{(\lambda_{1}^{2} - \lambda_{2}^{2})}, D'_{2} = \frac{\ddot{v}_{3}(0) - i\Omega_{2}\lambda_{1}^{2}}{\lambda_{2}(\lambda_{1}^{2} - \lambda_{2}^{2})}$$

$$A'_{3} = -\frac{i\kappa_{2}(\Omega_{1} - \Omega_{2})}{(\lambda_{1}^{2} - \lambda_{2}^{2})}, B'_{3} = -\frac{\ddot{v}_{3}(0) + \kappa_{2}\lambda_{2}^{2}}{\lambda_{1}(\lambda_{1}^{2} - \lambda_{2}^{2})}$$

$$C'_{3} = \frac{i\kappa_{2}(\Omega_{1} - \Omega_{2})}{(\lambda_{1}^{2} - \lambda_{2}^{2})}, D'_{3} = \frac{\ddot{v}_{3}(0) + \kappa_{2}\lambda_{1}^{2}}{\lambda_{2}(\lambda_{1}^{2} - \lambda_{2}^{2})}$$

$$A'_{4} = 0, B'_{4} = \frac{2i\Omega_{1}\kappa_{1}\kappa_{2}}{\lambda_{1}(\lambda_{1}^{2} - \lambda_{2}^{2})}$$

$$C'_{4} = 0, D'_{4} = -\frac{2i\Omega_{1}\kappa_{1}\kappa_{2}}{\lambda_{2}(\lambda_{1}^{2} - \lambda_{2}^{2})}$$



- 28. A.S.M. de Castro, V.V. Dodonov, Phys. Rev. A 89, 063816 (2014)
- 29. C.K. Law, Phys. Rev. Lett. 73, 1931 (1994)
- V.V. Dodonov, A.B. Klimov, D.E. Nikonov, J. Math. Phys. 34, 2742 (1993)
- 31. M.T. Jaekel, S. Reynaud, J. Phys. I (France) 2, 149 (1992)
- 32. J. Wei, E. Normann, Proc. Am. Math. Soc. 15, 327 (1964)
- 33. J. Wei, E. Normann, J. Math. Phys. 4, 575 (1963)
- 34. S. Mandal, J. Perina, Phys. Lett. A 328, 144 (2004)
- 35. B. Sen, S. Mandal, J. Mod. Opt. 52, 1789 (2005)
- 36. A. Pathak, S. Mandal, Mod. Phys. Lett. B 17, 225 (2003)
- 37. S. Mandal, Mod. Phys. Lett. B 16, 963 (2002)
- 38. S. Mandal, Opt. Commun. 240, 363 (2004)
- 39. S. Mandal, J. Perina, Phys. Lett. A 328, 144 (2004)
- M. Alam, S. Mandal, M.R. Wahiddin, Opt. Int. J. Light Electron Opt. 157, 1035 (2018)
- 41. R. Loudon, P.L. Knight, J. Mod. Opt. 34, 709 (1987)
- 42. R. Loudon, The Quantum Theory of Light, 2nd edn (Oxford, 1983)
- 43. D.F. Walls, Nature **306**, 141 (1983)
- 44. R. Hanbury-Brown, R.Q. Twiss, Nature 177, 27 (1956)
- H.J. Kimble, M. Dagenais, L. Mandel, Phys. Rev. Lett. 39, 691 (1977)

- 46. F. Diedrich, H. Walther, Phys. Rev. Lett. 58, 203 (1987)
- 47. R. Short, L. Mandel, Phys. Rev. Lett. 51, 384 (1983)
- T. Basche, W. Moerner, M. Oritt, H. Talon, Phys. Rev. Lett. 69, 1516 (1992)
- P. Grangier, G. Roger, A. Aspect, A. Heidmann, S. Reynaud, Phys. Rev. Lett. 57, 687 (1986)
- S.L. Mielke, G.T. Foster, L.A. Orozco, Phys. Rev. Lett. 80, 3948 (1998)
- 51. D.F. Walls, Nature 280, 451 (1979)

Publisher's Note Springer Nature remains neutral with regard to jurisdictional claims in published maps and institutional affiliations.

Springer Nature or its licensor (e.g. a society or other partner) holds exclusive rights to this article under a publishing agreement with the author(s) or other rightsholder(s); author self-archiving of the accepted manuscript version of this article is solely governed by the terms of such publishing agreement and applicable law.





Contents lists available at ScienceDirect

Advances in Redox Research

journal homepage: www.elsevier.com/locate/arres



Full Length Article

In silico targeting of lipoxygenase, CYP2C9, and NAD(P)H oxidase by major green tea polyphenols to subvert oxidative stress



Prem Rajak ^{a,*}, Abhratanu Ganguly ^a, Moutushi Mandi ^b, Anik Dutta ^c, Saurabh Sarkar ^d, Sayantani Nanda ^a, Kanchana Das ^b, Siddhartha Ghanty ^a, Gopal Biswas ^b

- ^a Department of Animal Science, Kazi Nazrul University, Asansol, West Bengal, India
- ^b Toxicology Research Unit, Department of Zoology, The University of Burdwan, Purba Bardhaman, West Bengal, India
- ^c Post Graduate Department of Zoology, Darjeeling Government College, West Bengal, India
- d Department of Zoology, Gushkara Mahavidyalaya, West Bengal, India

ARTICLE INFO

Keywords: Green tea Catechins Oxidative stress Lipoxygenase CYP2C9 NAD(P)H oxidase

ABSTRACT

Oxidative stress (OS) is a phenomenon caused by an imbalance between free-radical production and antioxidant activity within the body. Status of endogenous antioxidants is not always sufficient to mitigate the oxidative damage. In this case, exogenous antioxidants could help to minimize free-radical production and subsequent OS. Green tea is rich in several phenolic compounds that have strong antioxidant properties. However, their mechanism of action is still unclear. Hence, the present study aims to investigate binding affinities of six green tea polyphenols such as catechin, epicatechin, epicatechin gallate, epigallocatechin, epigallocatechin gallate, and gallocatechin for common ROS producers such as Lipoxygenase (LOX), CYP2C9, and NAD(P)H oxidase (NOX). Results indicated that polyphenols interacted with binding pockets of these enzymes through hydrogen bonds and other stable interactions such as van der waals, Pi-Pi, Pi-alkyl, and alkyl. All polyphenols showed varied binding affinities. Among them, epigallocatechin gallate and epigallocatechin showed the highest binding affinities for the ROS producers. Findings of the present study suggest that, apart from free radical scavenging activity, green tea polyphenols may directly interact with binding pockets of LOX, CYP2C9, and NOX to dampen ROS production and OS. However, studies involving animal models are required for additional validation of results.

1. Introduction

Oxidative stress (OS) is an imbalance between oxidant and antioxidant molecules in a biological system. Such an imbalance can be detrimental to various essential macromolecules like proteins, lipids, and nucleic acids with respect to their structure and biological functions. The role of OS is inevitable in the pathophysiology of human beings. Oxidants injure cells in several ways, contributing to various diseases, including atherosclerosis, chronic obstructive pulmonary disease (COPD), Alzheimer's disease, and cancer [1].

Oxidant-antioxidant imbalance is triggered by the disproportionate production of reactive species derived from oxygen and nitrogen. Production of these species is aggravated by stress, UV radiations, exposure to xenobiotics, infections, and pathological conditions [2–14]. Antioxidants may neutralize free radicals and prevent OS [15,16]. Nonetheless, scavenging superoxide radicals $(O_2^{\bullet-})$, hydroxyl radicals $(^{\bullet}OH)$, perox-

ynitrite (ONOO⁻), nitric oxide (•NO), and the hypohalous acids (HOX) by exogenous small molecules may not be enough if the source is not being targeted. Various enzymes have been considered as the sources of reactive species. Among them, Lipoxygenase (LOX), Cytochrome P450 (CYP2C9) and NAD(P)H Oxidase (NOX) are the sounding ones.

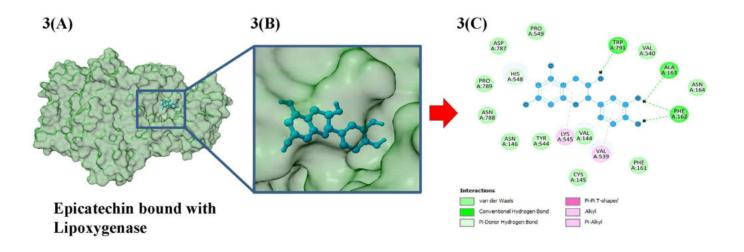
Lipoxygenase is a family of non-heme iron-containing enzyme that catalyses formation of hydroperoxides via oxidation of polyunsaturated fatty acids (PUFA) [17]. These enzymes are 700 amino acid long and classified into 5(S)-, 8(S)-, 12(S)-, and 15(S)-. Metabolites of PUFA profoundly impact the progression of inflammation and cancer. Therefore inhibition of PUFA metabolizing enzymes such as LOX could have therapeutic implications against such diseases.

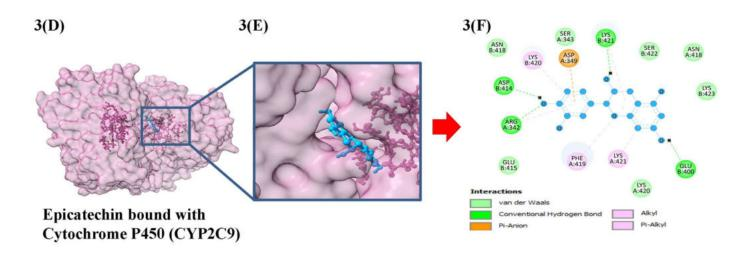
Cytochrome P450 is a diverse group of enzymes that catalyzes oxidation–reduction reactions. They are involved in the biotransformation of various drugs and xenobiotics via phase I reactions. Therefore CYP450 plays a vital role in maintaining human physiology [18]. It is to

Abbreviations: ALA, alanine; ARG, arginine; ASN, asparagine; ASP, aspartic acid; CYS, cysteine; GLU, glutamic acid; GLY, glycine; HIS, histidine; LEU, leucine; LYS, lysine; MET, methionine; PHE, phenylalanine; PRO, proline; SER, serine; THR, threonine; TRP, tryptophan; TYR, tyrosine; VAL, valine.

E-mail address: prem.rjk@gmail.com (P. Rajak).

^{*} Corresponding author.





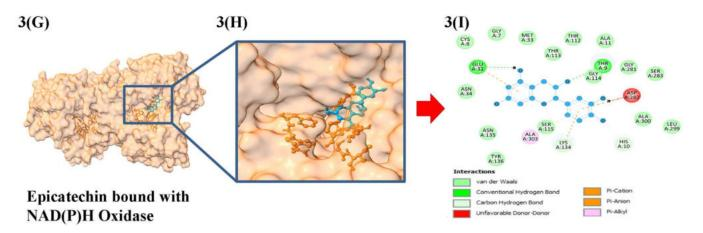


Fig. 3. Interaction between epicatechin and ROS producing enzymes. Epicatechin interacted with the binding pockets of LOX, CYP2C9, and NOX using hydrogen and various hydrophobic interactions. The first panel of the figure indicates the position where green tea polyphenol binds with the enzyme. The middle panel shows the enlarged view of the binding pocket where polyphenol interacted with the concerned enzyme. The last panel demonstrates the amino acids of ROS generating enzymes that established hydrogen and various hydrophobic interactions.

- organophosphate toxicity: current status and perspective, J. Ecophysiol. Occup. Health 22 (2022) 141–154, doi:10.18311/jeoh/2022/31007.
- [17] A.R. Brash, Lipoxygenases: occurrence, functions, catalysis, and acquisition of substrate, J. Biol. Chem. 274 (1999) 23679–23682, doi:10.1074/jbc.274.34.23679.
- [18] A. Veith, B. Moorthy, Role of cytochrome p450s in the generation and metabolism of reactive oxygen species, Curr. Opin. Toxicol. 7 (2018) 44–51, doi:10.1016/j.cotox.2017.10.003.
- [19] C.R. Lee, J.A. Goldstein, J.A. Pieper, Cytochrome P450 2C9 polymorphisms: a comprehensive review of the *in-vitro* and human data, Pharmacogenetics 12 (2002) 251–263, doi:10.1097/00008571-200204000-00010.
- [20] A.R. Cross, A.W. Segal, The NADPH oxidase of professional phagocytes—Prototype of the NOX electron transport chain systems, Biochim. Biophys. Acta 1657 (2004) 1–22, doi:10.1016/j.bbabio.2004.03.008.
- [21] J. Doussiere, J. Gaillard, P.V. Vignais, Electron transfer across the O2- generating flavocytochrome b of neutrophils. Evidence for a transition from a low-spin state to a high-spin state of the heme iron component, Biochemistry 35 (1996) 13400– 13410. doi:10.1021/bij960916b.
- [22] M. Shinohara, W.H. Shang, M. Kubodera, S. Harada, J. Mitsushita, M. Kato, H. Miyazaki, H. Sumimoto, T. Kamata, Nox1 redox signaling mediates oncogenic Ras-induced disruption of stress fibers and focal adhesions by down-regulating Rho, J. Biol. Chem. 282 (2007) 17640–17648, doi:10.1074/jbc.M609450200.
- [23] L.C. Mangum, A. Borazjani, J.V. Stokes, A.T. Matthews, J.H. Lee, J.E. Chambers, M.K. Ross, Organochlorine insecticides induce NADPH oxidase-dependent reactive oxygen species in human monocytic cells via phospholipase A2/arachidonic acid, Chem. Res. Toxicol. 28 (2015) 570–584, doi:10.1021/tx500323h.
- [24] S.M. Chacko, P.T. Thambi, R. Kuttan, I. Nishigaki, Beneficial effects of green tea: a literature review, Chin. Med. 5 (2010) 13, doi:10.1186/1749-8546-5-13.
- [25] S.C. Forester, J.D. Lambert, Antioxidant effects of green tea, Mol. Nutr. Food Res. 55 (2011) 844–854, doi:10.1002/mnfr.201000641.
- [26] C. Manach, A. Scalbert, C. Morand, C. Rémésy, L. Jiménez, Polyphenols: food sources and bioavailability, Am. J. Clin. Nutr. 79 (2004) 727–747, doi:10.1093/ajcn/79.5.727.
- [27] M. Afzal, A.M. Safer, M. Menon, Green tea polyphenols and their potential role in health and disease, Inflammopharmacology 23 (2015) 151–161, doi:10.1007/s10787-015-0236-1.
- [28] J. Bernatoniene, D.M. Kopustinskiene, The role of catechins in cellular responses to OS, Molecules 23 (2018) 965, doi:10.3390/molecules23040965.
- [29] S. Mandel, T. Amit, L. Reznichenko, O. Weinreb, M.B. Youdim, Green tea catechins as brain-permeable, natural iron chelators-antioxidants for the treatment of neurodegenerative disorders, Mol. Nutr. Food Res. 50 (2006) 229–234, doi:10.1002/mnfr.200500156.
- [30] V.L. Truong, W.S. Jeong, Cellular defensive mechanisms of tea polyphenols: structure-activity relationship, Int. J. Mol. Sci. 22 (2021) 9109, doi:10.3390/ijms22179109.
- [31] J. Intra, S.M. Kuo, Physiological levels of tea catechins increase cellular lipid antioxidant activity of vitamin C and vitamin E in human intestinal caco-2 cells, Chem. Biol. Interact. 169 (2007) 91–99, doi:10.1016/j.cbi.2007.05.007.
- [32] F. Dai, W.F. Chen, B. Zhou, Antioxidant synergism of green tea polyphenols with alpha-tocopherol and L-ascorbic acid in SDS micelles, Biochimie 90 (2008) 1499– 1505, doi:10.1016/j.biochi.2008.05.007.
- [33] O. Trott, A.J. Olson, AutoDock Vina: improving the speed and accuracy of docking with a new scoring function, efficient optimization, and multithreading, J. Comput. Chem. 31 (2010) 455–461, doi:10.1002/jcc.21334.
- [34] P. Rajak, S. Roy, A.K. Pal, M. Paramanik, M. Dutta, S. Podder, S. Sarkar, A. Ganguly, M. Mandi, A. Dutta, K. Das, S. Ghanty, S. Khatun, In silico study reveals binding potential of rotenone at multiple sites of pulmonary surfactant proteins: a matter of concern, Curr. Res. Toxicol. 2 (2021) 411–423, doi:10.1016/j.crtox.2021.11.003.
- [35] S. Ghanty, M. Mandi, A. Ganguly, K. Das, A. Dutta, S. Nanda, G. Biswas, P. Rajak, Lung surfactant proteins as potential targets of prallethrin: an in silico approach, Toxicol, Environ, Health Sci. 14 (2022) 89–100. doi:10.1007/s13530-021-00119-0.
- [36] P.K. Maurya, S.I. Rizvi, Protective role of tea catechins on erythrocytes subjected to OS during human aging, Nat. Prod. Res. 23 (2009) 1072–1079, doi:10.1080/14786410802267643.
- [37] S. Roychoudhury, A. Agarwal, G. Virk, C.L. Cho, Potential role of green tea catechins in the management of OS-associated infertility, Reprod. Biomed. Online 34 (2017) 487–498, doi:10.1016/j.rbmo.2017.02.006.
- [38] H. Raza, A. John, *In vitro* protection of reactive oxygen species-induced degradation of lipids, proteins and 2-deoxyribose by tea catechins, Food Chem. Toxicol. 45 (2007) 1814–1820, doi:10.1016/j.fct.2007.03.017.

- [39] Y. Steffen, T. Schewe, H. Sies, Epicatechin elevates nitric oxide in endothelial cells via inhibition of NADPH oxidase, Biochem. Biophys. Res. Commun. 359 (2007) 828– 833, doi:10.1016/j.bbrc.2007.05.200.
- [40] O.K. Afolabi, F.A. Aderibigbe, D.T. Folarin, A. Arinola, A.D. Wusu, OS and inflammation following sub-lethal oral exposure of cypermethrin in rats: mitigating potential of epicatechin, Heliyon 5 (2019) e02274, doi:10.1016/j.heliyon.2019.e02274.
- [41] A. Moreno-Ulloa, L. Nogueira, A. Rodriguez, J. Barboza, M.C. Hogan, G. Ceballos, F. Villarreal, I. Ramirez-Sanchez, Recovery of indicators of mitochondrial biogenesis, OS, and aging with (-)-epicatechin in senile mice, J. Gerontol. A Biol. Sci. Med. Sci. 70 (2015) 1370–1378, doi:10.1093/gerona/glu131.
- [42] M. Maeda-Yamamoto, K. Ema, M. Monobe, Y. Tokuda, H. Tachibana, Epicatechin-3-O-(3"-O-methyl)-gallate content in various tea cultivars (Camellia sinensis L.) and its in vitro inhibitory effect on histamine release, J. Agric. Food. Chem. 60 (2012) 2165–2170, doi:10.1021/jf204497b.
- [43] X. Shi, J. Ye, S.S. Leonard, M. Ding, V. Vallyathan, V. Castranova, Y. Rojanasakul, Z. Dong, Antioxidant properties of (-)-epicatechin-3-gallate and its inhibition of Cr(VI)-induced DNA damage and Cr(IV)- or TPA-stimulated NF-kappaB activation, Mol. Cell. Biochem. 206 (2000) 125–132, doi:10.1023/a:1007012403691.
- [44] B. Fu, Q. Zeng, Z. Zhang, M. Qian, J. Chen, W. Dong, M. Li, Epicatechin Gallate Protects HBMVECs from Ischemia/Reperfusion Injury through Ameliorating Apoptosis and Autophagy and Promoting Neovascularization, Oxidative Med. Cell. Longev. 2019 (2019) 7824684, doi:10.1155/2019/7824684.
- [45] C.C. Huang, W.B. Wu, J.Y. Fang, H.S. Chiang, S.K. Chen, B.H. Chen, Y.T. Chen, C.F. Hung, (-)-Epicatechin-3-gallate, a green tea polyphenol is a potent agent against UVB-induced damage in HaCaT keratinocytes, Molecules 12 (2007) 1845–1858, doi:10.3390/12081845.
- [46] S. Valcic, J.A. Burr, B.N. Timmermann, D.C. Liebler, New oxidation products of (-)-epigallocatechin gallate and (-)-epigallocatechin from their reactions with peroxyl radicals, Chem. Res. Toxicol. 13 (2000) 801–810, doi:10.1021/tx000080k.
- [47] P. Ambigaipalan, W.Y. Oh, F. Shahidi, Epigallocatechin (EGC) esters as potential sources of antioxidants, Food Chem. 309 (2020) 125609, doi:10.1016/j.foodchem.2019.125609.
- [48] P. Ambigaipalan, W.Y. Oh, F. Shahidi, Lipophilized epigallocatechin (EGC) and its derivatives: inhibition of oxidation of β-carotene-linoleate oil-in-water emulsion and DNA strand scission, J. Food Drug. Anal. 28 (2020) 356–364, doi:10.38212/2224-6614.1240.
- [49] T.S. Chen, S.Y. Liou, H.H. Lin, M.Y. Hung, C.C. Lin, Y.M. Lin, K.H. Lin, V.V. Padma, C.H. Yao, W.W. Kuo, C.Y. Huang, Oral administration of green tea Epigallocatechin-3-gallate reduces OS and enhances restoration of cardiac function in diabetic rats receiving autologous transplantation of adipose-derived stem cells, Arch. Physiol. Biochem. 127 (2021) 82–89, doi:10.1080/13813455.2019.1614631.
- [50] H.T. Yao, C.C. Li, C.H. Chang, Epigallocatechin-3-gallate Reduces Hepatic OS and Lowers CYP-Mediated Bioactivation and Toxicity of Acetaminophen in Rats, Nutrients 11 (2019) 1862, doi:10.3390/nu11081862.
- [51] E. Tak, G.C. Park, S.H. Kim, D.Y. Jun, J. Lee, S. Hwang, G.W. Song, S.G. Lee, Epigallocatechin-3-gallate protects against hepatic ischaemia-reperfusion injury by reducing OS and apoptotic cell death, J. Int. Med. Res. 44 (2016) 1248–1262, doi:10.1177/0300060516662735.
- [52] Y. Wang, B. Wang, F. Du, X. Su, G. Sun, G. Zhou, X. Bian, N. Liu, Epigallocatechin-3-gallate attenuates OS and inflammation in obstructive nephropathy via NF-κB and Nrf2/HO-1 signalling pathway regulation, Basic Clin. Pharmacol. Toxicol. 117 (2015) 164–172, doi:10.1111/bcpt.12383.
- [53] Y. Liang, K.W.K. Liu, S.C. Yeung, X. Li, M.S.M. Ip, J.C.W. Mak, (-)-Epigallocatechin-3-gallate reduces cigarette smoke-induced airway neutrophilic inflammation and mucin hypersecretion in rats, Front. Pharmacol. 8 (2017) 618, doi:10.3389/fphar.2017.00618.
- [54] G.W. Plumb, S. de Pascual-Teresa, C. Santos-Buelga, J.C. Rivas-Gonzalo, G. Williamson, Antioxidant properties of gallocatechin and prodelphinidins from pomegranate peel, Redox Rep 7 (2002) 41–46, doi:10.1179/135100002125000172.
- [55] D.H. Park, J.Y. Park, K.S. Kang, G.S. Hwang, Neuroprotective Effect of Gallocatechin Gallate on Glutamate-Induced OS in Hippocampal HT22 Cells, Molecules 26 (2021) 1387, doi:10.3390/molecules26051387.
- [56] N.R. Vendidandala, T.P. Yin, G. Nelli, V.R. Pasupuleti, S. Nyamathulla, S.I. Mokhtar, Gallocatechinsilver nanoparticle impregnated cotton gauze patches enhance wound healing in diabetic rats by suppressing OS and inflammation via modulating the Nrf2/HO-1 and TLR4/NF-xB pathways, Life Sci. 286 (2021) 120019, doi:10.1016/j.lfs.2021.120019.



International Journal of Entomology Research www.entomologyjournals.com

ISSN: 2455-4758

Received: 20-05-2023, Accepted: 06-06-2023, Published: 21-06-2023

Volume 8, Issue 6, 2023, Page No. 34-37

Bizarre Insect (Order: Strepsiptera; Kirby, 1813) with a unique biology

Sukhendu Roy*

Department of Zoology, Gushkara Mahavidyalaya, Guskara, Purba Bardhaman, West Bengal, India

Abstract

Strepsiptera comprise a group of inquisitive, obligate endoparasitoids. The parasitoids of Strepsiptera are enthralling insects, whose neotenic females completely endoparasitoid, laying eggs in or on other insects while free-living adult males with a very short lifespan. They are widespread in most terrestrial ecosystems and exhibit vast ecological and biological diversity with many specific types of adaptations. The insects termed as macrynobiont refers for lengthening the life of the host. Since some of the hosts are pests of crops like, rice, corn, oil palm, areca nuts, coconuts mangoes etc. they have the effectiveness for use as biocontrol agents.

Keywords: strepsiptera, endoparasitoid, macrynobiont

Introduction

The Strepsiptera (Greek strepsi, "twisted"; pteron, "wing") commonly known as "stylops" encompass a group of entomophagous, obligate endoparasitoids with very unique morphology, biology, genetics and host-parasitoid relationship. They are cosmopolitan in distribution; largest numbers of species have been reported from the Australasian realm followed by the Oriental region. Owing to the endoparasitic life, the parasitoids are not easily noticed and remain an enigma to the entomologists. The males comprises unique hind wings with simple pattern of wing venation, fore wing reduced to look like a club like appendages termed as pseudohaltere, legs, rasp berry like eyes and flabellate antennae, superficially similar to flies, even though their mouths are not used for food, instead they are modified into sensory structures. They are non feeder, short-lived, usually surviving two to four hours. The male copulatory organ or aedaegus is minute and unique according to the different families of the order. Neotenic female except family Mengenillidae remains inside the host and completely endoparasitoid. Adult females are neotenic endoparasite projected inside a host body (rather than typical adult insects), 2-5 mm in length and without antennae, mouthparts, eyes, wings, legs and external genitalia. The cephalothorax encompasses of fused head, prothorax and mesothorax that obtruded through the host's synovial membrane, leaving the female's abdominal part inside the host's body [6]. Virgin females are said to discharge a pheromone from the Nassonow organ which the male employments to find them with the help of the Hofender's organ.

The families of Strepsiptera that are widespread in distribution are: Corioxenidae, Elenchidae, Halictophagidae and Stylopidae. The genera of parasitoids are restricted to the prevalence of the distribution of the hosts though the hosts in most cases are more widely distributed biogeographically than the parasitoids. Approximately 646 species [15, 16, 17, 18]. They are Corioxenos Blair, 1936; Dundoxenos Luna de Carvalho, 1956; Trizocera Pierce, 1909; Viridopromontorius Luna de Carvalho, 1985; Coriophagus Kinzelbach, 1971a; Halictophagus Curtis, 1832; Tridactylophagus Subramanian, 1932; Elenchus

Curtis, 1831; Myrmecolax Westwood, 1861; Lychnocolax Bohart, 1951; Stichotrema Hofeneder, 1910a; Paraxenos Saunders, 1872 and Pseudoxenos Saunders, 1872.

Methods used for observation

The insects were completely inspected under a zoom stereoscopic trinocular magnifying instrument (demonstrate Olympus SZX16, Japan and CARL ZEISS Stemmi 2000–C, Germany) for discovery of outward injuries or patches showing 'stylopisation' on the both sides of host abdomen. Such host insects were sacrificed with two fine needles in insect saline water (0.67%) for procuring male adults and different larval stages, pupae, and gravid females with eggs or with triungulins. They come out from abdomen with a slight pressure in the saline water.

Biology

They have displayed one of the foremost unconventional and complex life cycles with extraordinary sexual dimorphism. The free living males have unique hind wing with least venation and the fore wing reduced to form pseudohaltere. The males also have legs, eyes, and flabellate antennae externally comparable to flies, in spite of the fact that their mouthparts are not utilized for nourishing, or maybe they are altered as tactile structures. They are shortlived, as a rule surviving two to four hours [4]. Females except family Mengenillidae remain inside the host. In most Strepsiptera the male pupates and extrudes while female extrudes and gets to be mature but some incidence where the male extrudes and pupates in fifth instar host nymph. These nymphs don't actually appear to signal the start of a molting cycle [6]. Premature host parasitized by male puparia eventually die due to fungal growth on empty puparia left after the adult males coming out [14]. Only the cephalothorax is visible from the outside (Fig-1); the rest of the cylindrical body remains inside the host and lacks all the features of an adult insect [3]. Males mate by disrupting the female's brood canal. Sperm exceeds through the opening of brood canal by a process known as hypodermic insemination [12]. Each female thus turns out many first instar larvae termed as triungulins that come out from the brood opening, which projects outside the host's body (Fig 2). These first instar

Discussion

Impacts of stylopisation were examined prior on Hymenoptera. The foremost noteworthy changes due to stylopisation are that male hymenoptera tends to take after ordinary females and the pollen basket is diminished in females and males show a marked development. The interchange of characters in stylopised host has been referred to as "intersexes" [13]. Like hymenoptera parasitized Delphacidae (Hemiptera) (Table-1) were also thought to be "intersexes" [10, 11]. Stylopisation is known to cause numerous recognizable morphological, behavioral, dispersal and physiological changes within the hosts, even

 Driving to the arrangement of intersexes by alteration of the genitalia.

- The results of stylopisation incorporate changes in antennae, wings, facial colouration, pilosity, pollen collecting apparatus and length of the digestive tract.
- Stylopisation can too disable ovarian egg improvement, and cause lessening of egg number, essential, auxiliary and tertiary sexual characters and fertility of the host.
- Stylopised host insects frequently ended up less active and may gotten to be unfit of setting up nests within the case of a few Hymenoptera [20].

Although Strepsiptera is an endoparasite, it has a wide host range relative to its species abundance and requires a mobile host to complete its life cycle. Strepsiptera parasitizes a wide range of hosts belonging to the seventh order of insects. The most common host species are Hymenoptera and Hemiptera.

Table 1: Records of stylopised Hemipteran host in India.

Host	Family &subfamily	Position of stylopisation
Atkinsoniella opponens	Cicadellidae	Stylopisation mark on 6 th to 9 th sternite segments. There was no stylopisation
(Walker, 1851)		encountered in the tergite segment till now.
Exitianus nanus (Distant, 1908)	Cicadellidae	Only one stylopised host was observed. Stylopisation took place at the lateral portion of the 7 th sternite.
Exitianus indicus (Distant, 1908)	Cicadellidae	Stylopisation mark was found at 7 th to 8 th sternite segments.
Cofana spectra (Distant, 1908)	Cicadellidae	Stylopisation marks were observed on two different locations. One type encountered at the 5 th to 6 th tergite segments, considered as a male stylops and another one was encountered at the 6 th to 9 th sternite segments, considered as female stylops. Both types of stylopisation marks noticed on 15 numbers of specimens.
Nilaparvata lugens (Stål, 1854)	Delphacidae	Only two stylopised BPH were observed. Both stylopisation were encountered at the 4 th abdominal tergite.
Sogatella furcifera (Horváth, 1899)	Delphacidae	Stylopisation marks were observed on two different locations. One type encountered at the 6th to 8th tergite segments, considered as a male stylops and another one was encountered at the 6 th to 9th sternite segments, considered as female stylops.

At the early stage of host development Strepsiptera are not very active but have a exclusive immune avoidance mechanism. They form a pupal bag in the host cuticle. Strepsiptera are accounted to exercise control over the population level of host insect pests. The rate of parasitism fluctuates from 10% to 65% depending on several factors including temperature, humidity, rainfall and locations. Strepsiptera have the potential to be successful bio-control specialists but it is very difficult to practical implementation due to their low searching ability. Still such a venture is already in progress in Papua New Guinea where the female Strepsiptera, Stichotrema dallatorreanum Hofeneder is being used as a biocontrol agent for the long-horned grasshopper Segestidea novaeguineae [19]. Various questions almost hereditary qualities, sex deciding instruments, host location, various host spectrum, and change of host physiology in this baffling arrange of bizarre insect order still stay unanswered. One key feature is that, when parasitized by Strepsiptera, the host's life cycle is lengthened as long as they require to mature. This difference between strepsipterans suggests a trichotomous hypothesis concerning insect parasitoids, and the term macrynobiont (macryno, "lengthen"; bionts, "life"), refer for lengthening the life of the host due to Strepsiptera [8].

Acknowledgement

I wish to express my sincere gratitude to my guide Prof. Niladri Hazra, Department of Zoology, The University of Burdwan. I am also grateful to my Principal Dr. Sudip Chatterjee, Gushkara Mahavidyalaya, Purba Bardhaman, West Bengal, India for his kind cooperation.

References

- 1. Borror DJ, Johnson CA. Introduction to the Study of Insects (6 ed.) 1989. Brooks Cole.
- 2. Esaki T, Hashimoto S. Bericht über die Reispflanze schä digende Zikaden und deren natürliche Feinde. Sitzungsberichte der Gesellschaft Naturforschender Freunde.1940:25:72–94.
- 3. Guisti F, Dallai L, Beani L, Manfredini F, Dallai R. The midgut ultrastructure of the endoparasite *Xenos vesparum* (Rossi) (Insecta, Strepsiptera) during postembryonic development and stable carbon isotopic analysis of the nutrient uptake. Arthropod Structure & Development,2007:36:183–197.
- 4. Kathirithamby J, Hamilton WD. More covert sex: the elusive females of Myrmecolacidae (Strepsiptera). Trends in Ecology & Evolution, 1992:7:349–351.
- 5. Kathirithamby J, Taylor SJ. A new species of *Halictophagus* (Insecta: Strepsiptera: Halictophagidae) from Texas, and a checklist of Strepsiptera from the United States and Canada. Zootaxa,2005:1056:1–18.
- 6. Kathirithamby J. Review of the order Strepsiptera. Systematic Entomology, 1989:14:41–92.
- 7. Kathirithamby J. Morphology of the female Myrmecolacidae (Strepsiptera) including the *apron*, and

- an associated structure analogous to the peritrophic matrix. Zoological Journal of the Linnean Society,2000:128:269–287.
- 8. Kathirithamby J. Host–parasitoid associations in Strepsiptera. Annual Review of Entomology,2009:54:227–249.
- Kathirithamby J, Ross L, Johnston SJ. Masquerading as self: Endoparasitic Strepsiptera enclose themselves in host-derived epidermal "bag". Proceedings of the National Academy of Sciences, 2003:100:7655-7659.
- Otake A, Somasundram PH, Abeykoon MB. Studies on populations of *Sogatella furcifera* Horvath *Nilaparvata lugans* (Stål) (Hemiptera: Delphacidae) and their their parasites in Sri Lanka. Applied Entomology and Zoology, Tokyo,1976:11:284–294.
- 11. Raatikainen M. The effects of different sexes of the parasites *Elenchus tenuicornis* (Kirby) on the morphology of the *Javesella pellucida* (F.) (Homo. Delphacidae). Suomen Hyonteistieteellinen Aikakauskirja,1966:32:138–146.
- 12. Resh VH, Cardé RT. "Strepsiptera". Encyclopedia of Insects. Academic Press, 2003, 1094–1096.
- 13. Salt G. The effects of stylopisation Aculeate Hymenoptera. Journal of Experimental Zoology,1927:48(1):223–331.
- 14. Silvestri F. Studi sugli 'Strepsiptera' Insecta. III. Descrizione e biologia di 6 specie italiane di Mengenilla. Bulletin de la Société Philomathique de Paris, 1943: 32:197–282.
- 15. Roy S, Hazra N. First record of a new species of the genus Viridopromontorius Luna de Carvalho (Strepsiptera: Corioxenidae: Corioxeninae) from India, with a revised key to Corioxenidae. Zootaxa,2016a:4154(5):567–573.
- Roy S, Hazra N. Two new species of Halictophagidae (Insecta: Strepsiptera) including the first record of genus Coriophagus Kinzelbach from India. Zootaxa,2016b:4189(1):581–587.
- 17. Roy S, Hazra N. Two new species of Myrmecolacidae (Strepsiptera) with first record of the genus Stichotrema Hofeneder from India. Annales de la Société entomologique de France, 2017:53(5):334–343.
- 18. Hui P, Mukherjee B, Hazra N. A new species of the genus Tridactylophagus Subramaniam, 1932 from West Bengal, India with a tentative phylogeny and world key to known males (Strepsiptera: Halictophagidae). Zootaxa,2023:5230(3):296-304.
- 19. Kathirithamby J, Simpson S, Solulu T, Caudwell R. Strepsiptera parasites Đ novel biocontrol tools for oil palm integrated pest management in Papua New Guinea. International journal of pest management,1998:44(3):127-133.
- Mazumdar A. Twisted Winged Endoparasitoids An Enigma for Entomologists. Resonance – Journal of Science Education, 2004:9(10):19-24.



COCKER LINE

estimated density

क्षाता ज्यान क्ष



THE STATE OF

সংশক্ত , SAMSAPTAK

Peer-Reviewed & Refereed Journal

२०२० . जून

2023 , June

Vol.8, Issue- II

অষ্টম বর্ষ 11 বিতীয় সংখ্যা

ISSN-2454-4884

পত্ৰিকা অধিকৰ্তা (Magazine Director)

প্রফেসর উৎপল মণ্ডল (উত্তরবঙ্গ বিশ্ববিদ্যালয়)

সম্পাদক (Editor)

উত্তম দাস , সহকারী অধ্যাপক , বাংলা বিডাগ

বীরভূম মহাবিদ্যালয় , সিউড়ি

সহ -সম্পাদক - অতীশচন্দ্র ভল্লা

Name of the Editorial Advisory Board

ড. প্রকাশ মাইতি (বানারস হিন্দু বিশ্ববিদ্যালয়)

ড. রীতা মোদক (বিশ্বভারতী)

ড. সুখেন বিশ্বাস (কল্যাণী বিশ্ববিদ্যালয়)

७. जावन वर्मन (काठविशत भधानन वर्मा विश्वविमानत)

ড. পার্থসারথি মুখোপাধ্যায় (বীরভূম মহাবিদ্যালয়)

গৌতম দাস (বাঁকুড়া বিশ্ববিদ্যালয়)

অধ্যাপক আমিরুল খান (বীরভূম মহাবিদ্যালয়)

অধ্যাপক প্রসেনজিৎ মণ্ডল (বীরভূম মহাবিদ্যালয়)

অধ্যাপক দেবপ্রিয় মণ্ডল (বীরভূম মহাবিদ্যালয়)

Peer Review Committee

তাপস সোরেন (বীরভূম মহাবিদ্যালয়)

ড. রাজেন্দ্র প্রসাদ মুখার্জী (বীরভূম মহাবিদ্যালয়)

দক্ষিণ চব্বিশ পরগনার গাজনগান : আর্থসামাজিক ও সাংস্কৃতিক জীবনের নির্বেদ সুচন্দন মণ্ডল # 260
আদিবাসী সমাজ জীবন ও আধুনিকতার প্রভাবঃ – একটি পর্যালোচনা সুদীপ্ত সেন # 269
সব নদী ফুরায় এ জীবনের সব লেনদেন : জীবনানন্দের কবিতা।
সুরজিৎ প্রামাণিক # 275
প্রাবন্ধিক রোকেয়া সাখাওয়াতের উত্তরসূরী এম, আবদুর রহমান সেলিম মিয়া # 283
দ্বিজেন্দ্রলাল রায়ের ঐতিহাসিক নাটকে (নির্বাচিত) সাম্প্রদায়িক মৈত্রীবোধ হাসানুর জামান মণ্ডল # 291

মানবকল্যাণে শ্রীমদ্ভাগবত পুরাণের প্রাসঙ্গিকতা
ইন্দ্রাণী লাহা # 299
ঘাসি উপজাতির জাতিবৃত্তি - ঈশ্বর প্রদন্ত মদনভেরি
খুকুমনি হাঁসদা # 303
জৈন নীতিবিদ্যা
মনিকা সিংহ # 311
বহুমুখী খোঁজ, ধর্ম ও রহুর উত্তর পুরুষ
নুনম মুখোপাধ্যায় # 320
দেশভাগ ও ছিন্নমল মান্যের যন্ত্রণা : স্বপ্নময় চত্ত্

দেশভাগ ও ছিন্নমূল মানুষের যন্ত্রণা : স্বপ্নময় চক্রবর্তী এবং সমসাময়িক অন্যান্য কয়েকজন গল্পকার

সুজাতা সরকার # 326

শিরোনাম: স্বদেশী আন্দোলন ও রবীন্দ্রনাথের স্বদেশ ভাবনা

প্রসেনজিৎ দাস # 334

চর্যাপদের বন্দনা

প্রমা পাল # 339

চেতনাপ্রবাহধর্মী বাংলা আখ্যানের বিরল স্থপতি সঞ্জয় ভট্টাচার্য

অনিন্দিতা গাইন # 345

বৃদ্ধিমচন্দ্রের 'ইন্দিরা' উপন্যাসে নগরচৈতন্য

ঋতজা ভট্টাচার্য্য # 352

বর্ধমানের কৃষি অর্থনীতি ও সমাজ জীবনে বন্যার প্রভাব: প্রসঙ্গ বিংশ শতকের প্রথমার্ধ

ভাস্কর দত্ত # 358

ISSN-2454-4884

মানবকল্যালে শ্রীমন্তাপনত পুরালের প্রাসন্ধিকতা देखांनी माहा

मोत्रमश्रुक्षभ

রুশ্বস্ট সর্বশ্রেষ্ঠ জীব হল মানুষ। বহু বহু জন্মের পর দুর্লন্ত এই মনুষ্টজন্ম লাভ করে যানর জীবনের বিশ্বিধ করা প্রত্যেক হয়ে তাদের প্রকৃত উদ্দেশ্য ভলে মায়ার ্র বিশ্বিত করা প্রত্যেকটি মানুষের প্রয়োজন। এবং সেই উদ্দেশ্য যেন যথার্থ মঙ্গল প্রান্ত করে বানর জীবনের বিশ্বিত জালা আসক্ত হয়ে তাদের প্রকৃত উদ্দেশ্য ভূলে মায়ার কবলে কবলিত হয়ে বিতাপ জালা স্থানিক জগতে ্রির্মারণ কর।

ত্রের্মারণ কর।

ত্রের্মারণ কর।

ত্রের্মারণ কর।

তর্মারণ করিব কর।

তর্মারণ করে বানর জীবনের

করিব তালে আসক্ত হয়ে তাদের প্রকৃত উদ্দেশ্য ভূলে মায়ার করলে করলিত হয়ে বিভাগ আলা ভোগ করছে। এই

ক্রের্মারণ কর।

ত্রের্মারণ কর।

তর্মারণ কর।

তর্মারণ করেব বানর জীবনের

করিব করেব বানর করে গুলিয়া ভোগে আৰু পাৰ্কিন জগতে পাৰে মহাজন নিৰ্দেশিত পথ। বেদ পুৱাণাদি বিভিন্ন ধর্মশাস্ত্র করতে। এই পার্কিন জগতে আরু গুলেই হাত থেকে মুক্তি দিতে পারে মহাজন নিৰ্দেশিত পথ। বেদ পুরাণাদি বিভিন্ন ধর্মশাস্ত্র মানুষকে সঠিক দিশা আরে। মানুষকে নাম ক্রিয়া প্রাণ্ডিকে এই প্রাণ্ডিক প্রাণ্ডিক প্রাণ্ডিক প্রাণ্ডিক প্রাণ্ডিক প্রাণ্ডিকে এই প্রাণ্ডিক প্রাণ্ডি পুর্বের হাত করে। এই প্রাণাদি বিভিন্ন ধর্মশার মানুদকে সক্তি। এই প্রাণাদি বিভিন্ন ধর্মশার মানুদকে সক্তি দিশা পারে। মানবকল্যাণকারী এমনই এক গ্রন্থ হল শ্রীমজ্ঞাগবত পুরাণ। মহর্ষি বেদ ব্যাস রচিত সংস্কৃত ভাষায় বাদশ রাতি পারে। মান্দ্র সমস্থিত এই গ্রন্থখানি। সমগ্র মানবসমাজকে যথার্থ আধ্যাধ্যিক শিক্ষায় শিক্ষিত করে তুলতে ্রিছ এছ খানি। পরম পুরুষ পরমেশ্বর ভগবান শ্রীকৃষ্ণের কথায় পরিপূর্ণ এই গ্রন্থখানি জীবের যাবতীয় শোক ও মোহ রাষ্ট্র গ্রাছ্থানা ভিক্তিই জীবের একমাত্র কর্ত্তব্য এবং তাঁর প্রতি ঐকান্তিক শরণাগতিই মানবজীবনকে সার্থক ব্যান্থির সাথে অন্যান্য জীবের পার্থক্য হল মানুষ উন্নতচেতনা সম্পন্ন জীব সে সংস্ক করে। তাত একান্তক শরণাগতিই মানবজীবনকে সার্থক মানুষ উন্নতচেতনা সম্পন্ন জীব সে সমস্ত কিছু যুক্তি ও বৃদ্ধি দিয়ে রান্ধিন বিবেচন করে সিদ্ধান্ত গ্রহণ করে। তাই তারা যদি ধর্মাচরণে প্রবৃত্ত না হয়ে পশুর ন্যায় আহার, নিদ্রা, ভয়, মেখুনেই প্রতি প্রতি তাহলে পশুর সাথে তার প্রভেদ কোথায়? তাই মহাভারতে বলা হয়েছে — "ধর্মেন হীনা পশুভিঃ সমানা।"

্রার্তিও বলা হয়েছে সমস্ত মানুষের পরম ধর্ম হল অধোক্ষজ ভগবান শ্রীকৃষ্ণের প্রতি অইত্কী ভক্তি ও প্রীতি লাভ র গ্রহলেই আত্মা যথার্থ প্রসন্নতা লাভ করবে।

রা ^{তার্কান} কলিযুগের মানুষ হল স্বল্লায়, মন্দমতি, অলস, কলহপরায়ণ, নিরন্তর রোগব্যাধির দ্বারা জর্জরিত। কলিকাল র্মান বিশ্ব হলেও এর একটি মহৎ গুণ আছে তা হল হরিনাম সংকীর্তনের দ্বারাই ভগবানকে প্রসন্ন করা যায়। নামের প্রাথম করা যায়।

ত্রীচন্দ্র মহাপ্রস্থু এই কলিকালে আবির্ভূত হয়ে নিজে আচার ও প্রচার করে সমগ্র জগদ্বাসীকে শিক্ষা দিয়ে গেছেন। আজ র্মা বিশ্বে এই ভাগবতধর্ম ব্যাপকভাবে প্রচারিত হচ্ছে। পাশ্চাত্যের ধনী দেশগুলিও মানসিক শান্তির খোঁজে ভারতবর্ষে ্রু এই ভাগবত ধর্ম গ্রহণে ব্রতী হয়েছে। তাই আমরা যদি এই পুণ্যভূমি ভারতবর্ষে জন্মগ্রহণ করেও এই ধর্ম গ্রহণে 👸 ন হই তাহলে তা আমাদেরই দুভার্গ্যের পরিচায়ক।

সূচক শব্দঃ ঈশ্বর, ধর্ম, মঙ্গল, মানবকল্যাণ, আত্মা, সাম্প্রদায়িক, ভক্তি, পরমাত্মা, প্রচারকার্য। মূল প্রবন্ধ-

ন্ত্রতবর্ষ হল পুণ্যভূমি। সাধু মহাপুরুষগণের পবিত্র চরণরজে অভিষিক্ত এই ভূমি। আমাদের সৌভাগ্য যে আমরা ল্লেডবর্ষে জন্ম গ্রহণ করেছি। এই পবিত্রভূমিতে জন্মগ্রহণ করে আমরা যদি কল্যাণকর কর্মে যুক্ত হতে না পারি তাহলে ন্টো আমাদেরই দুর্ভাগ্য। আধ্যাত্মিক সাম্যবাদ হল সমগ্র মানব সমাজের ঐক্য সাধন করা। এই আদর্শকে সফল করার 🕬 মহান চিন্তাশীল মানুষেরা উপলব্ধি করেছেন। আর এই কার্য্য সফল করার ক্ষেত্রে শ্রীমদ্ভাগবতের অবদান অনস্বীকার্য। ক্ষা মানব সমাজে শান্তি, সমৃদ্ধি ও মৈত্রীর প্রতিষ্ঠা করবে ভাগবতের এই অমূল্য বানী।

ন্দ্ হল উন্নতচেতনা সম্পন্ন জীব। অন্যান্য প্রাণীদের সাথে মানুষের পার্থক্য হল মানুষ সব কিছু যুক্তি, বুদ্ধি দিয়ে বিচার দিকনা করে সিদ্ধান্তে উপনীত হয় কিন্তু অন্য প্রাণীরা তা পারে না। মানুষের মনেই প্রশ্ন জাগে আমি কে? এই জগতের

JUNE / 2023 /

VOL.8/ ISSUE - 2

সৃষ্টি কর্ত্তা কে? তাঁকে কি দেখা যায়? জগতে এত দুঃখ কেন? এই দুঃখের নিবৃতি কিভাবে হবে? ইত্যাদি নানা প্রশ্নের উত্তরের সন্ধানে সে অজানার উদ্দেশ্যে পাড়ি দেয়।

যুগে যুগে মহাপুরুষগণ তাদের সাধনালব্ধ জ্ঞানের দ্বারা মানুষকে সঠিক পথের নির্দেশ দিয়েছেন এবং শান্তির বাণী শুনিয়েছেন। শ্রীমদ্ভাগবত হল এমনই এক শান্তগ্রন্থ যা শুধু পারমার্থিক বিজ্ঞানই নয় পরস্তু মানুষের কর্তব্য ও ধর্ম সম্পর্কেও অবহিত করে।

ভাগবতের প্রথমেই শ্রীল ব্যাসদের সেই পরমসত্যস্বরূপ পরমেশ্বরের ধ্যান করেছেন –

"ওঁ নমো ভগবতে বাসুদেবায় জন্মাদ্যস্য যতোऽম্বয়াদিতরতকার্থেম্বভিজ্ঞঃ স্বরাট্ তেনে ব্রহ্ম হুদা য আদিকবয়ে মুহ্যন্তি যৎসূর্য়ঃ। তেজোবারিমৃদাং যথা বিনিময়ো যত্র ত্রিসর্গোऽমৃধা

ধামা স্বেন সদা নিরস্তকৃহকং সতাং পরং ধীমহি" '।।

অর্থাৎ ভগবান্ শ্রীকৃষ্ণই যে আদি পুরুষ, পরমেশ্বর ভগবান্ তাঁর থেকেই সমস্ত কিছুর প্রকাশ। গীতাতেও ভগবান্

বলেছেন তাঁর থেকে মহৎ আর কিছু নেই। তিনিই জড় ও চেতন জগতের সমস্ত কিছুর উৎস স্বরূপ। এই তত্ত্ব যারা

অবগত হয়ে শুদ্ধ ভক্তিসহ আমার ভজনা করেন। তিনিই হলেন যথার্থ জ্ঞানী।

"অহং সর্বস্য প্রভবো মত্তঃ সর্বং প্রবর্ততে। ইতি মত্বা ভজন্তে মাং বুধাভাবসমম্বিতাঃ" ।। ব্রহ্মসংহিতায় বলা হয়েছে — "ঈশ্বরঃ পরমঃ কৃষ্ণ: সচ্চিদানন্দ বিগ্রহঃ। অনাদিরাদির্গোবিন্দঃ সর্বকারণকারণম্" ।।

অর্থাৎ সেই পরম পুরুষ শ্রীকৃষ্ণই হলেন আনন্দঘন আদি পুরুষ এবং তিনিই সর্ব কারণের কারণ স্বরূপ। ভগবান্ শ্রীকৃষ্ণের প্রতি অহৈতুকী ভক্তি উদিত হয় এই ভাগবত শ্রবণের ফলে এবং জীবের যাবতীয় শোক, মোহ, ভয় দ্রীভূত

> "যস্যাং বৈ শ্রায়মানায়াং কৃষ্ণে প্রমপুরুষে। ভক্তিরুৎপদ্যতে পুংসঃ শোক-মোহ-ভয়াপহা" ⁸।।

সূতরাং আমরা যদি সেই আদিপুরুষ গোবিন্দের ভজনা করি তাহলে আমাদের চিন্তার কিছু থাকবে না। এখন প্রশ্ন হল আমরা ভগবানের আরাধনা কেন করব? কারণ ভগবান হল আমাদের সচেয়ে বড় নিঃস্বার্থ বান্ধব। তিনি অন্তর্যামীরূপে প্রত্যেকটি জীব হৃদয়েই বাস করেন। তবে সকলেই যে তার আরাধনা করবে এমন নয় কারণ প্রত্যেকটি মানুষের চিত্তবৃত্তি ভিন্ন ভিন্ন। কিন্তু এতাপ জ্বালা থেকে মুক্তিলাভের এবং প্রকৃত সুখলাভ ভগবানের আরাধনা ব্যতীত অন্য কোন প্রথ সেই।

একদা সূতমুনি শৌণকাদি ঋষিগণের অনুরোধে জীবের প্রকৃত মঙ্গল কিসে হবে তর উত্তরে বললেন — এই কলিকালে সকল মানুষই প্রায় আসুরী স্বভাব সম্পন্ন, কলহপরায়ন, নিরন্তর রোগব্যাধিতে জর্জরিত। তাই তাদের মুক্তিলাভ একমাত্র ভগবানৃ শ্রীকৃষ্ণের প্রতি একান্ত ভক্তি লাভেই সম্পন্ন হবে।

"স বৈ পুংসাং পরো ধর্মো যতো ভক্তিরধোক্ষজে। অহৈতৃক্যপ্রতিহতা যয়াৎত্মা সম্প্রসীদতি" ^৫।। 1 th of 1 th and

कान जम वे श्राम झान्छन्ति छत्त्वः कञ्चरान्पश्याम जमस्तरः स्वापश्यः । मतिज्ञाणसः मत्त्वारं जनमातः । स्वत्यः श्रामरञ्जनमात्तेत्र सक्तापि एतः एतः ।

",यागवाता यता आका न्यार आताविभेरान्या। ब्रान्तर कर्य ३ जिंकत ज्ञानाताऽस्माऽकि क्वांतर" "॥

ह होता व्यापन सन्तर मन्य निष्ठ कन्यान जनन कन्या भाज ज्वनार और नृत्वेस सन्य काम शिक्त कृत क्याप क्षाप्त काम क्याप्त कर्म नहें न काम क्षाप्त न्याप्त क्षाप्त क्षाप्त क्षाप्त स्थाप्त क्षाप्त क्षाप्त भीति । हा सम्बद्ध कर्म और अन्तरि प्राप्त भूषक म्याप्त व्याप्त जिल्ला अर्थ क्षाप्त जिल्ला क्षाप्त
শ্ৰুজ্বৰণ ড়িবাতৃক্ত সজেপান্তপৰ্যন্ত। ব্যক্তি সম্ভীতনপ্ৰায়েবজান্ত ই স্থেবসং ।

ক্রাল মাজের প্রবিত্তিত এই দিবানামের মহিম রপার এই রপ মাল বাজের সংক্রতম শন্থ জন জেন মুখ বুলি জ নই তাই দেবতারা পর্যন্ত এই ভারতভূমিতে জনমাহন করতে ইক্স প্রকাশ করেন। ভাগবাত বলা হতাছে

> ফদাত্র নঃ স্থাস্থাবাদেবিতং বিউসা স্কাস কৃতসা শোভনাত্। তেলাজনাতে স্তিমজ্জার নঃ সাদ্ বার্ষে হরিমজ্জাতাং শং তানাতি" ^ম।।

লজ্যে দ্যালের লাভ করে আমরা কতাই না ভাগাবান। তাই মহাপ্রভূ প্রবৃতিত হরিনাম সংকীর্তনের মাধ্যমেই আমরা আনে দ্যালিন মাজ লাভের জন্য হতু শর হব। শ্রীটেতনা মহাপ্রভূ ভারতবাসীর কর্ম্য সম্বাচ্চ ব্যালাহেন —

"ভারতভূমিতে হৈল মনুস্থালয় বার। জন্ম সার্থাত কবি কর পর উপকার" "।।

MGE - 301 SAMSAPTAK / JUNE / 2023 / VOL.8/ ISSUE - 2

এই দিব্যবাণী যদি আমরা নিজ জীবনে পালন করতে পারি তাহলে ধন্য হয়ে যাব। পাতাত্যের ধনীদেশগুলি থেকেও মানুষ আজ ভারতবর্ষে এসে এই ভাগবত ধর্ম গ্রহণে ব্রতী হয়েছে। মহাপ্রভুর অনুগামী গৌড়ীয় বৈষ্ণাব সম্প্রদায়ের সাধু ও সজ্জনগণ ব্যাপক ভাবে দেশে ও বিদেশে দিবা হরিনাম প্রচার ও প্রসারে রত হয়েছেন শত বাধা অতিক্রম করে। তাই আমরা যারা নিজ মঙ্গলকামী তারা এই ভাগবদ্ ধর্মগ্রহণ ব্রতী হব। নিজেদের দেশের ও দশের কল্যাণে আমরা আন্তরিকভাবে প্রচেষ্টা করব, ঈশ্বরের কৃপায় সকলই সম্বব।

তথ্যসূত্র

- ১) তাঃ ১/১/১
- र) जःगीः २०/४
- ৩) ব্রহ্মঃসঃ ৫/১
- ৪) ডাঃ ১/৭/৭
- ৫) ভাঃ ১/২/৬
- ৬) গীতা ৪/৭
- ৭) গীতা ৪/৮
- ৮) ভাঃ ১১/২০/৬
- ৯) ভাঃ ১১/৫/৩২
- ১০) ভাঃ ৫/১৯/২৮
- ১১) চৈঃ চঃ আদি ৯/৪১)

গ্রন্থপঞ্জী

- ব্যাসদেব, শ্রীমদ্ভাগবত, গীতাপ্রেস গোরখপুর, ২০৪৩ বৈক্রমান্দ।
- ২) দীন ভক্তদাস, ভাগবত কথামৃত, অক্ষয় লাইব্রেরী, মাঘ ১৪২৫ সন, ইং- (ফেব্রুয়ারী ২০১৯)
- ৩) বন্দ্যোপাধ্যায় ধীরেন্দ্রনাথ, সংস্কৃত সাহিত্যের ইতিহাস, পশ্চিমবঙ্গ রাজ্যপুস্তক পর্ষৎ ১৯৮৮
- গোস্বামী শ্রী শ্রী জীব, ভক্তিসন্দর্ভ, কলকাতা বিশ্ববিদ্যালয় ১৯৬২।
- নাথ রাধাগোবিন্দ, চৈতন্যচরিতামৃতের ভূমিকা, ভক্তিগ্রন্থপ্রচার ভান্ডার, বালিগঞ্জ, কলকাতা, ১৩৫৫ বঙ্গাব্দ।
- ৬) দাস রাধেশ্যাম, ভগবদ্গীতার সারতত্ত্ব, ইসকন্, শ্রীমায়াপুর নদীয়া, ভক্তিবেদান্ত গীতা অ্যাকাডেমী, প্রথম

গবেষিকা সিকম্ স্কিলস্ ইউনিভার্সিটি , বোলপুর

সংস্করন ২০০৫।

CANICAPTAIN A set semantial position in the contract seconds, Lineary and distributed discussions

vol. 6, leave - 2 June - 2028





e-mail:
samsaptakuk12@ gmail.com
Web site: www.samsaptakslg.wordpress.com